Exploration Place

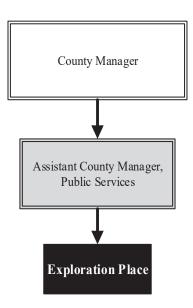
<u>Mission</u>: Inspiring a deeper interest in science through creative and fun experiences for all ages.

Jan Luth President

300 N. McLean Blvd. Wichita, KS 67203 316.660.0660 jluth@exploration.org

Overview

Embarking upon its 17th year of operation, Exploration Place: Sedgwick County Science and Discovery Center enticed the community with its compelling exhibits and extensive education programs. General pubic attendance increased once more and thousands of children were served with on and offsite directed learning programs. Visitors enjoyed immensely popular traveling exhibits in the spring and summer. The fall brought the first of several updates in the Explore Kansas exhibit area and museum staff readied for the complete renovation of the aviation exhibit area.



Strategic Goals:

- Achieve and sustain fiscal stability
- Enhance the visitor experience
- Serve as a premier STEM education resource for Wichita, Sedgwick County, South Central Kansas, and the State
- Align with workforce development/career and college readiness efforts for the region and state
- Expand community positioning
- Maintain the iconic building
- Staff development

Highlights

- Refurbished the outdoor WaterWay Terrace
- Launched updates to Explore Kansas exhibit area with the opening of The Aquifer
- Finalized plans and began research, development, and fabrication of the all-new permanent exhibit, Design Build Fly
- Established Vietnamese Ambassadors to plan extensive programming and events for the spring 2017 national traveling exhibit, Voyage to Vietnam
- Secured the fourth year of grant support to provide comprehensive science programming in 42 third and fourth grade classrooms



working for you

Accomplishments and Priorities

Accomplishments

The year began with the extremely popular traveling exhibit, *Guitar: The Instrument That Rocked the World.* Visitors experienced special programs/events presented through several partnerships with local music groups, arenas, and the Wichita-Sedgwick County Historical Museum. *Dinosaurs in Motion* stomped to town in the summer and visitors interacted with the metal sculptures using gears and pulleys. Additionally, more than 55,000 children took part in Exploration Place's *Science on the Go!* outreach as well as other offsite and onsite STEM programs.

Hundreds of visitors enjoyed the many cultural dances, food, activities and more that were led by Wichita's Vietnamese Ambassador Group and Exploration Place staff as part of the spring 2017 traveling exhibit, *Voyage to Vietnam*. Improvements were completed on the outdoor WaterWay Terrace, a perfect venue for outdoor rentals or special events, and *The Aquifer* was opened. As the year ended, the final plans for *Design Build Fly* came together for the completely renovated aviation exhibit area.

Priorities

In late April, Exploration Place will reveal more updates in the *Explore Kansas* exhibit area – including a bison wallow, storm chaser truck, a fantastic prehistoric sea creature – the *Xiphactinus*, and more.

Staff will work extensively on 15 educational programs for the *Design Build Fly* exhibit. An advisory committee will provide guidance on content, and the programs will undergo pilot testing with local organizations: Pando Initiative, Boys and Girls Club of South Central Kansas, and TRIO programs at WSU – Upward Bound Wichita Prep and Upward Bound Math & Science. Formal evaluations will be conducted for these programs.

The year will end with the opening of the all-new 5,000 square foot exhibit, *Design Build Fly*. Major efforts are planned for this significant renovation beyond the wide-ranging education programs. A series of opening events, extensive marketing and promotion efforts, facility rental strategies, volunteer recruitment, and general public special events are slated for November 2017 through early 2018.



Significant Budget Adjustments

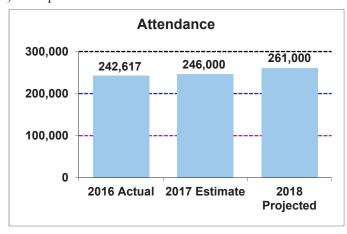
There are no significant adjustments to Exploration Place's 2018 budget.

PERFORMANCE MEASURE HIGHLIGHTS

The following chart illustrates the Key Performance Indicator (KPI) of Exploration Place.

Attendance -

 Attendance demonstrates how many individuals the exhibits and programs are reaching and is compiled through a computerized record keeping system.



Division Performance Measures	2016 Actual	2017 Est.	2018 Proj.
Goal: Exploration Place becomes a significant regional, nation	al, and international sc	ience center	
Attendance (KPI)	242,617	246,000	261,000

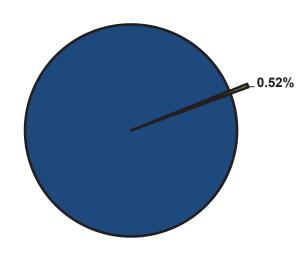
Divisional Graphical Summary

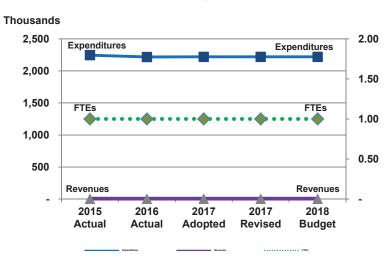
Exploration Place

Percent of Total County Operating Budget

Expenditures, Program Revenue & FTEs

All Operating Funds





	0045	0040	0047	0047	0040		0/ 01
	2015	2016	2017	2017	2018	Amount Chg	% Chg
Expenditures	Actual	Actual	Adopted	Revised	Budget	'17 Rev'18	'17 Rev'18
Personnel	163,667	174,321	179,701	181,024	187,048	6,025	3.33%
Contractual Services	2,083,020	2,043,544	2,040,439	2,039,116	2,033,092	(6,024)	-0.30%
Debt Service	-	-	-	-	-	-	
Commodities	-	-	-	-	-	-	
Capital Improvements	-	-	-	-	-	-	
Capital Equipment	-	-	-	-	-	-	
Interfund Transfers	-	-	-	-	-	-	
Total Expenditures	2,246,687	2,217,865	2,220,140	2,220,140	2,220,140	-	0.00%
Revenues							
Tax Revenues	-	-	-	-	-	-	
Licenses and Permits	-	-	-	-	-	-	
Intergovernmental	-	-	-	-	-	-	
Charges for Services	-	-	-	-	-	-	
All Other Revenue	-	-	-	-	-	-	
Total Revenues	-	-	-	-	-	-	
Full-Time Equivalents (FTEs)							
Property Tax Funded	1.00	1.00	1.00	1.00	1.00	-	0.00%
Non-Property Tax Funded	-	-	-	-	-	-	

Budget Summary by Fund							
Fund	2015 Actual	2016 Actual	2017 Adopted	2017 Revised	2018 Budget	Amount Chg '17 Rev'18	% Chg '17 Rev'18
General Fund	2,246,687	2,217,865	2,220,140	2,220,140	2,220,140	-	0.00%
Total Expenditures	2,246,687	2,217,865	2,220,140	2,220,140	2,220,140	-	0.00%

Significant Budget Adjustments from Prior Year Revised Budget

Fynenditures	Revenues	FTFs

Total - - -

Budget Summary	by Progra	ım						
_		2015	2016	2017	2017	2018	% Chg	2018
Program Exploration Place	Fund	Actual	Actual	Adopted	Revised	Budget	'17 Rev'18	FTEs
Exploration Place	110	2,246,687	2,217,865	2,220,140	2,220,140	2,220,140	0.00%	1.00
Total		2,246,687	2,217,865	2,220,140	2,220,140	2,220,140	0.00%	1.00

Personnel Summary By Fund								
		-		mpensation C	FTE Comparison			
Position Titles	Fund	Grade	2017 Adopted	2017 Revised	2018 Budget	2017 Adopted	2017 Revised	2018 Budget
President, CEO, Exploration Place	110	CONTRACT	139,122	143,992	143,992	1.00	1.00	1.0
	Subtot Total P	Add: Budgeted Compensa	Personnel Savir ation Adjustment On Call/Holiday	s	143,992 - 4,950 - 38,107			

[This Page Intentionally Left Blank]

Page 686