# **Criminal Justice Coordinating Council**

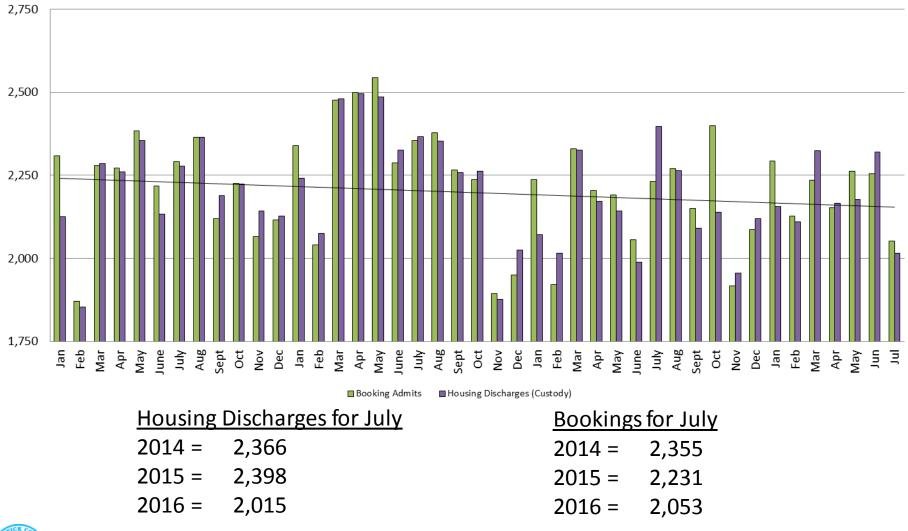
# Population Report & Program Trends

August 2016



### **Detention Facility**

### **Booking Admits & Housing Discharges from Custody** January 2013 - Present

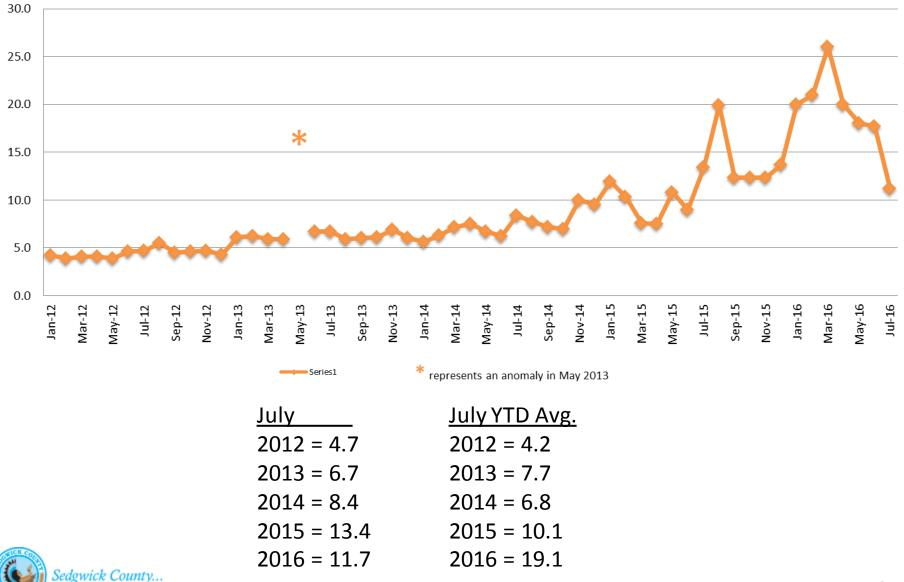




working for you

(data obtained from detention facility)

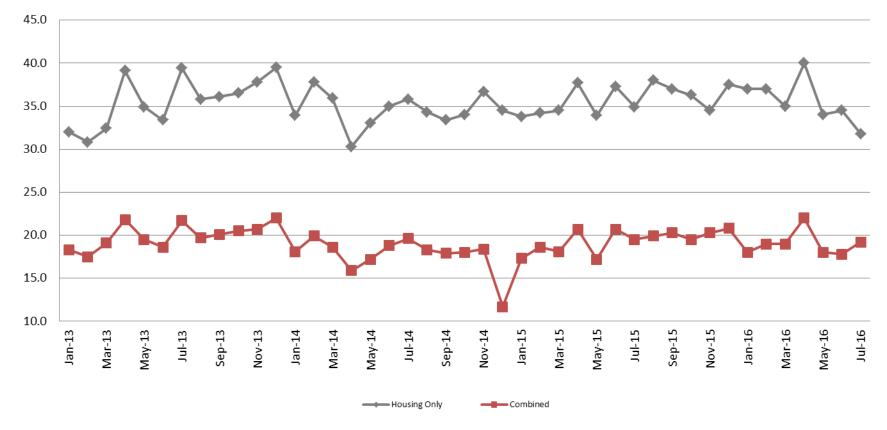
### Average Length of Stay: Booking (Hours) January 2012 - Present



(data obtained from detention facility)

working for you

#### Average Length of Stay: Housing & Combined (Days) January 2013 - Present



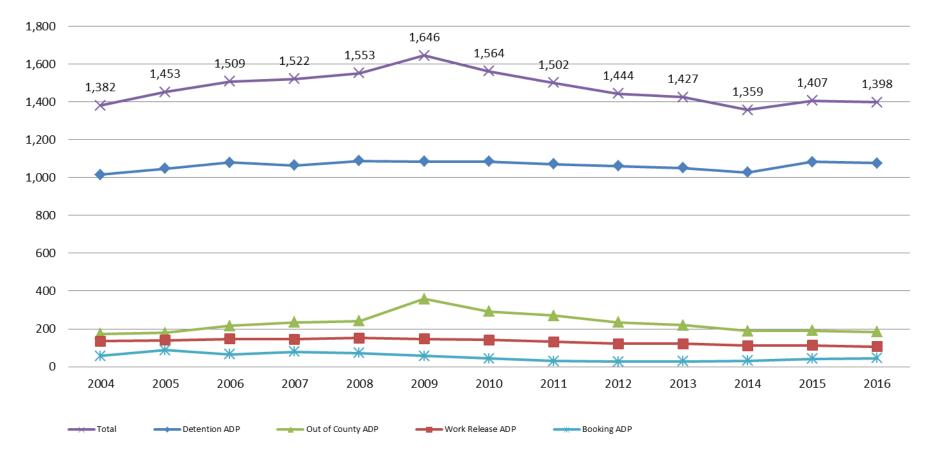
| July Housing | July Housing YTD Avg. | July Combined | July Combined YTD Avg. |
|--------------|-----------------------|---------------|------------------------|
| 2013 = 39.4  | 2013 = 34.6           | 2013 = 21.7   | 2013 = 19.5            |
| 2014 = 35.8  | 2014 = 34.5           | 2014 = 19.6   | 2014 = 18.3            |
| 2015 = 34.9  | 2015 = 35.2           | 2015 = 19.5   | 2015 = 18.9            |
| 2016 = 31.8  | 2016 = 35.6           | 2016 = 19.2   | 2016 = 19.0            |



(data obtained from detention facility)

### Jail: Annual Average Daily Population (ADP)

TRENDS: Booking, Detention, Work Release, & Out of County Annual ADP: 2004 present



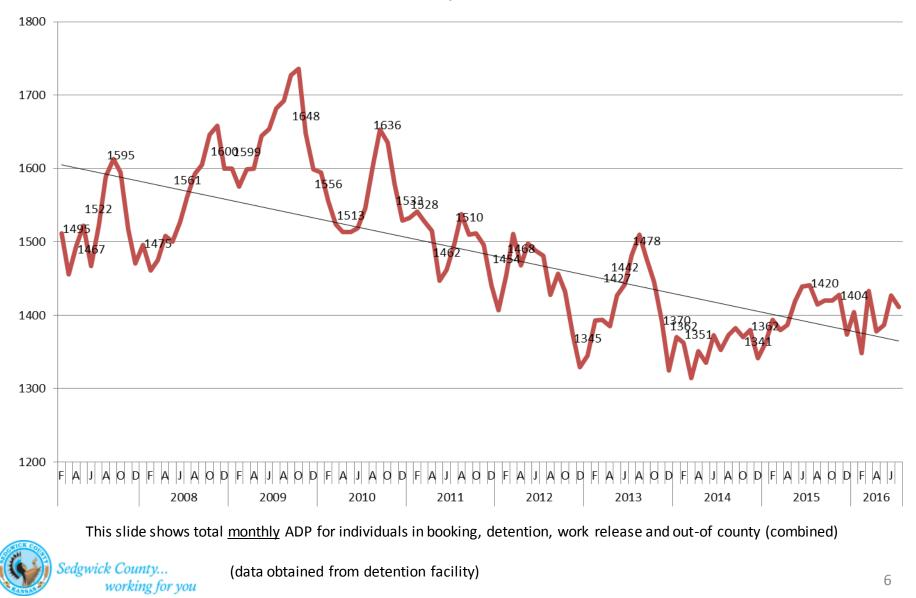
Sedgwick County...

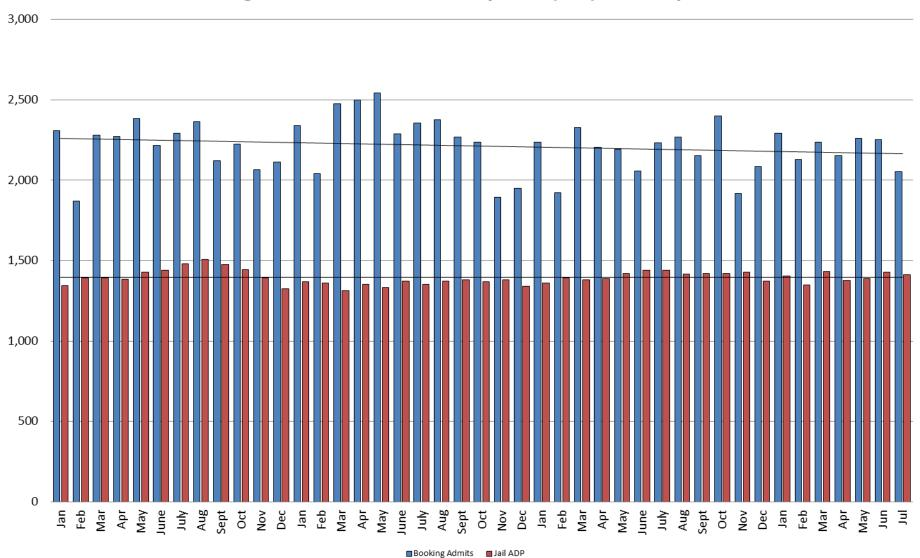
working for you

(data obtained from detention facility)

### TOTAL MONTHLY ADP: JAIL (Booking, Detention Facility, Work Release, & Out of County)

2007 - present





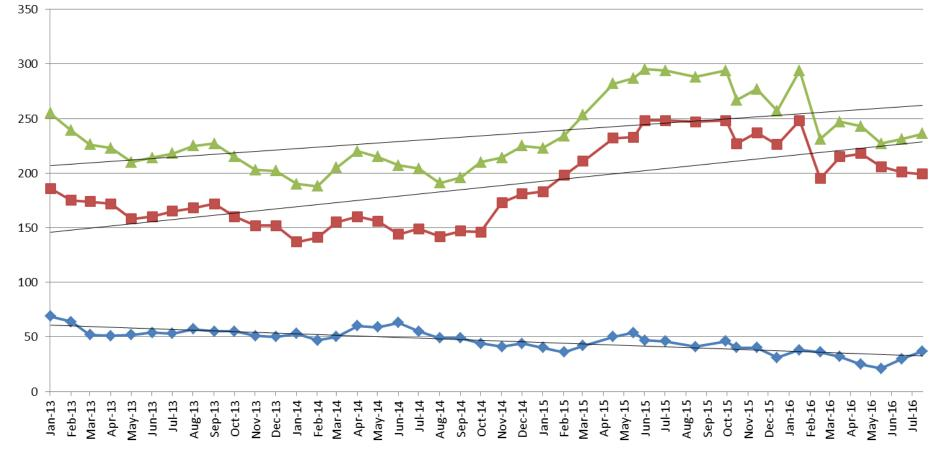
#### Booking Admits & Total Monthly ADP (Jail): 2013 - present

Jail includes individuals in booking, detention, work release and out-of county (combined)

(data obtained from detention facility)

Sedgwick County...

working for you



#### Pretrial Services Program (PSP) Monthly ADP: January 2013 - Present

---- District Court -----TOTAL

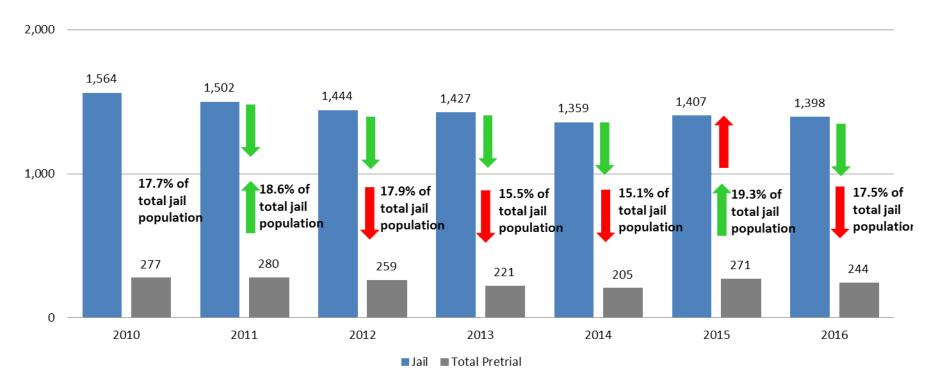
| July            | 2013 | 2014 | 2015 | <b>2016</b> | July YTD Avg.   | 2013 | 2014 | 2015 | <b>2016</b> |
|-----------------|------|------|------|-------------|-----------------|------|------|------|-------------|
| Municipal Court | 53   | 55   | 46   | 37          | Municipal Court | 56   | 55   | 45   | 31          |
| District Court  | 165  | 149  | 248  | 199         | District Court  | 170  | 149  | 222  | 212         |
| TOTAL           | 218  | 204  | 294  | 236         | TOTAL           | 226  | 204  | 267  | 244         |



working for you

### **Correlation: Total & PSP**

### **Total Annual ADP: 2010 - Present**



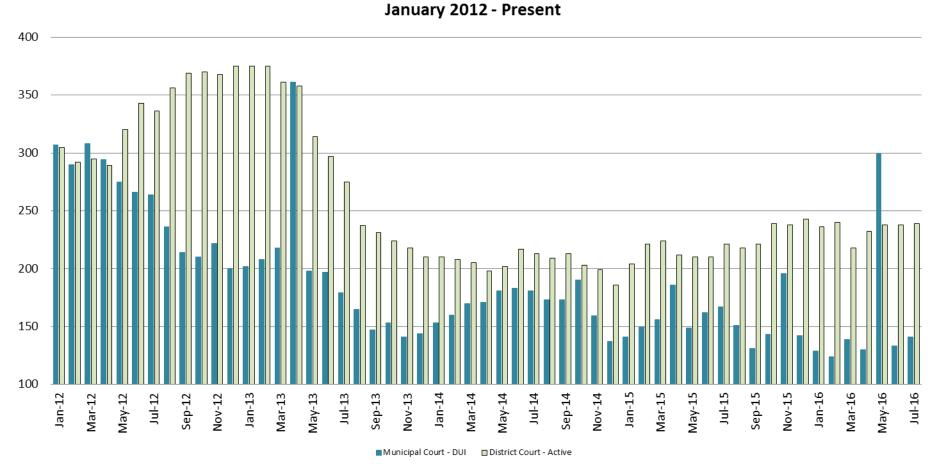
Arrows represent the overall increase/decrease of the population from year to year

Jail includes individuals in booking, detention, work release and out-of county (combined)

Sedgwick County... (data o working for you

(data obtained from detention facility & Pretrial Services)

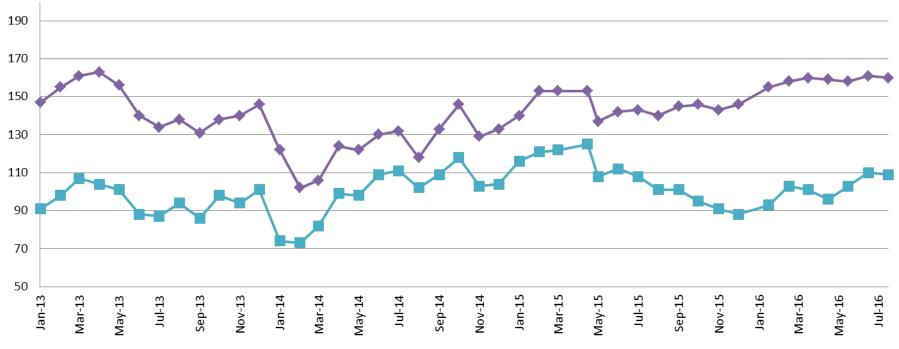
### Diversion - Active Caseload



| July                          | 2013 | 2014 | 2015 | 2016 | July YTD Avg.   | 2013 | 2014 | 2015 | <u>2016</u> |
|-------------------------------|------|------|------|------|-----------------|------|------|------|-------------|
| Municipal Court- DUI          | 179  | 181  | 167  | 141  | Municipal Court | 223  | 171  | 159  | 156         |
| <b>District Court- Active</b> | 275  | 213  | 221  | 239  | District Court  | 336  | 208  | 215  | 234         |



**Mental Health - ADP** 2013 - present



Sedgwick County Offender Assessment Program (SCOAP)

-Eity of Wichita Mental Health Court

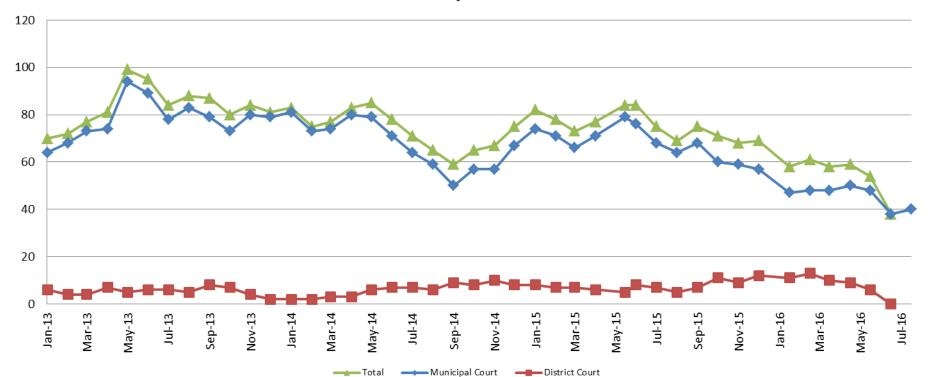
| <u>July:</u>                  | 2013               | 2014               | 2015               | <u>2016</u>        |
|-------------------------------|--------------------|--------------------|--------------------|--------------------|
| SCOAP                         | 134                | 132                | 143                | 160                |
| CoW – MH Court                | 87                 | 111                | 108                | 109                |
|                               |                    |                    |                    |                    |
|                               |                    |                    |                    |                    |
| July YTD Avg.                 | 2013               | 2014               | 2015               | <u>2016</u>        |
| <b>July YTD Avg.</b><br>SCOAP | <b>2013</b><br>151 | <b>2014</b><br>120 | <b>2015</b><br>146 | <b>2016</b><br>159 |



working for you

(data obtained from COMCARE)

#### Day Reporting - Active Caseload 2013-present



| July            | 2013 | 2014 | 2015 | <u>2016</u> |
|-----------------|------|------|------|-------------|
| Municipal Court | 78   | 64   | 68   | 40          |
| District Court  | 6    | 7    | 7    | 0*          |
| TOTAL           | 84   | 71   | 75   | 40          |
| July YTD Avg.   | 2013 | 2014 | 2015 | <b>2016</b> |
| Municipal Court | 77   | 75   | 72   | 46          |
| District Court  | 5    | 4    | 7    | 10          |
| TOTAL           | 83   | 79   | 79   | 55          |



Sedgwick County...

working for you

(data obtained from Pretrial Services)

\*District Court funding ended on 6/30/2016

### Drug Court - City of Wichita ADP: 2012 - present



| July - CoW Diversion | July YTD Avg.    | July - CoW Probation | July YTD Avg. |
|----------------------|------------------|----------------------|---------------|
| 2013 = 89            | 2013 = 91        | 2013 = 71            | 2013 = 78     |
| 2014 = 23            | 2014 = 22        | 2014 = 97            | 2014 = 78     |
| 2015 = 22            | 2015 = 24        | 2015 = 84            | 2015 = 87     |
| 2016 = 20            | 2016 = 13        | 2016 = 54            | 2016 = 50     |
|                      | July - CoW Total | July YTD Avg.        |               |
|                      | 2013 = 160       | 2013 = 169           |               |
|                      | 2014 = 120       | 2014 = 100           |               |
|                      | 2015 = 106       | 2015 = 111           |               |
|                      | 2016 = 74        | 2016 = 63            |               |
| 10X 0                |                  |                      |               |



(data obtained from CoW)

Sedgwick County... working for you

### Drug Court - Sedgwick County ADP: 2012 - present

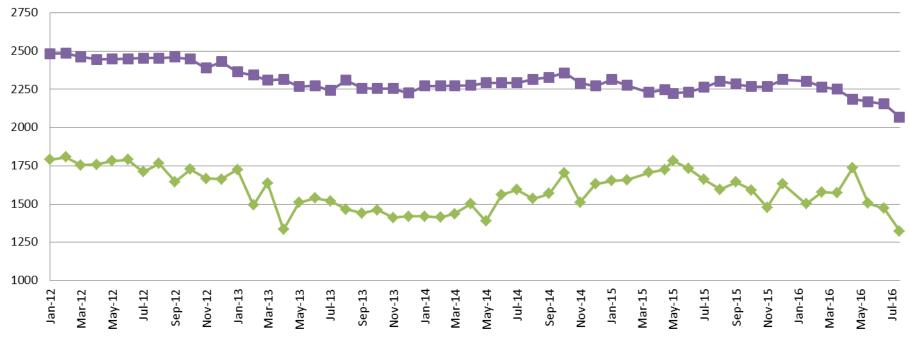


| July - SG CO | July YTD Avg. |
|--------------|---------------|
| 2013 = 108   | 2013 = 106    |
| 2014 = 94    | 2014 = 100    |
| 2015 = 114   | 2015 = 107    |
| 2016 = 116   | 2016 = 110    |



(data obtained from Pretrial Services)

**Probation - Active Caseloads** 2012 - present



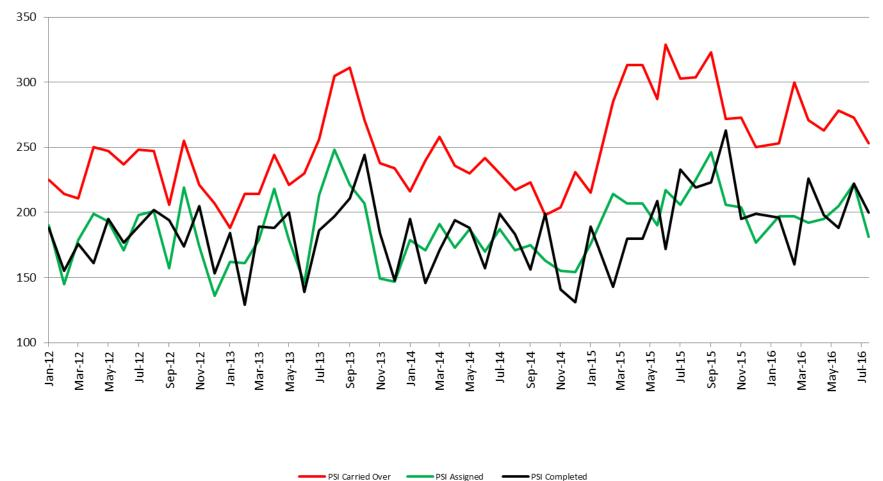
District Court Probation

| July            | 2013  | 2014  | 2015  | <u>2016</u> |
|-----------------|-------|-------|-------|-------------|
| District Court  | 2,242 | 2,293 | 2,263 | 2,068       |
| Municipal Court | 1,520 | 1,594 | 1,661 | 1,323       |
| July YTD Avg.   | 2013  | 2014  | 2015  | <u>2016</u> |
| District Court  | 2,302 | 2,282 | 2,255 | 2,200       |
| Municipal Court | 1,537 | 1,474 | 1,703 | 1,527       |



working for you

### **District Court Probation: Pre-Sentence Investigation** 2012 - present



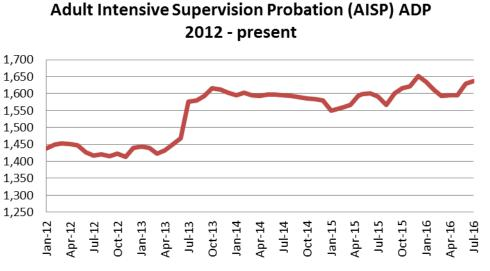
PSI Assigned PSI Completed



working for you

(data obtained from District Court)

### **Community Corrections**



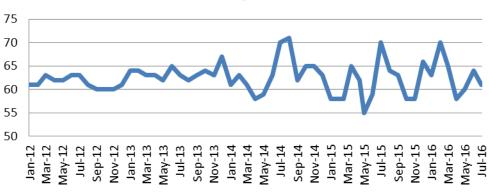
\*KDOC changed population count to include drug court, residential and AISP beginning July 2013.

| July         | July YTD Avg. |
|--------------|---------------|
| 2013 = 1,577 | 2013 = 1,462  |
| 2014 = 1,595 | 2014 = 1,597  |
| 2015 = 1,591 | 2015 = 1,580  |
| 2016 = 1,637 | 2016 = 1,613  |

(data obtained from SG CO Dept. of Corrections)

Adult Residential: ADP 2012 - present

| July      | July YTD Avg. |
|-----------|---------------|
| 2013 = 63 | 2013 = 63     |
| 2014 = 70 | 2014 = 62     |
| 2015 = 70 | 2015 = 61     |
| 2016 = 61 | 2016 = 63     |

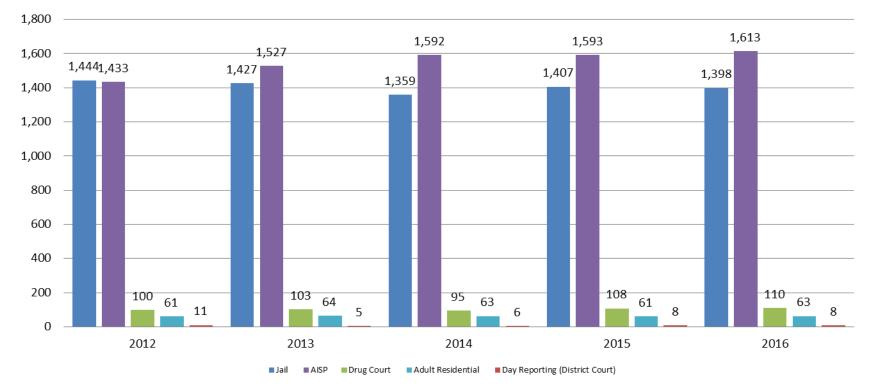


Adult Residential

(data obtained from SG CO Dept. of Corrections)



### Correlation: Total & Sedgwick County Programs (Adult)



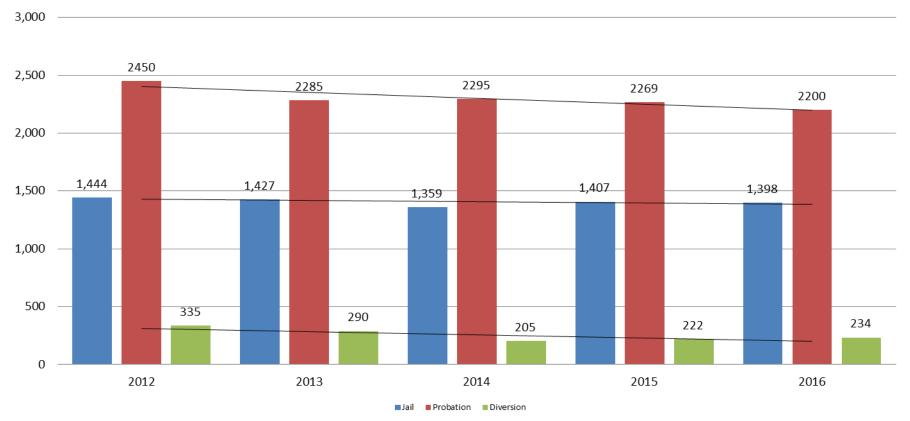
#### **Total Annual ADP: 2012 - Present**

Jail includes individuals in booking, detention, work release and out-of county (combined)

(data obtained from detention facility, SG Dept. of Corrections, Pretrial Services, & CoW) Sedgwick County... working for you

### **Correlation: Total & District Court Programs**

### **Total Annual ADP: 2012 - Present**



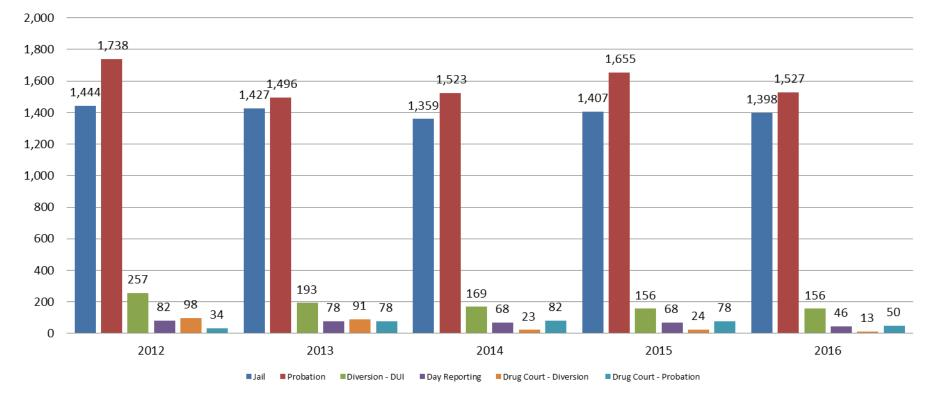
Jail includes individuals in booking, detention, work release and out-of county (combined)



(data obtained from detention facility, DA's Office, & District Court)

## <u>Correlation: Total & City of Wichita / Municipal Court</u> <u>Programs</u>

#### Total Annual ADP: 2012 - present

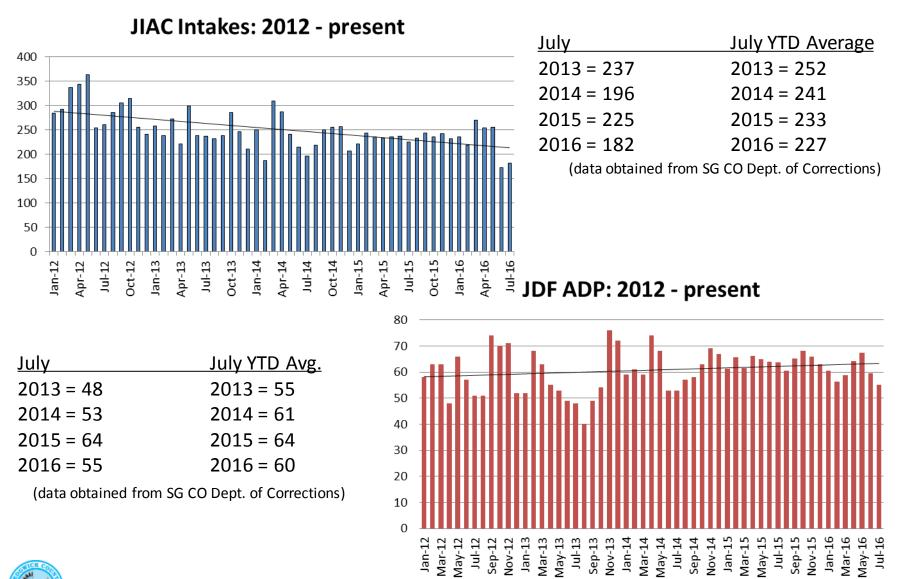


Jail includes individuals in booking, detention, work release and out-of county (combined)



(data obtained from detention facility, CoW, & Pretrial Services)

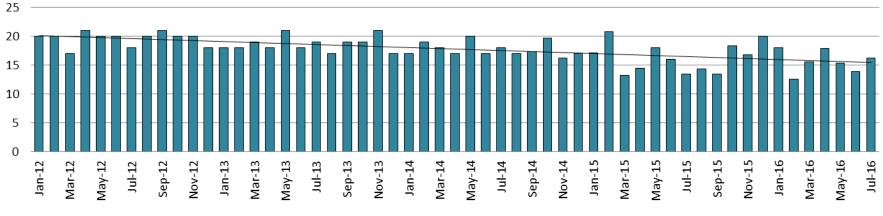
### Juvenile



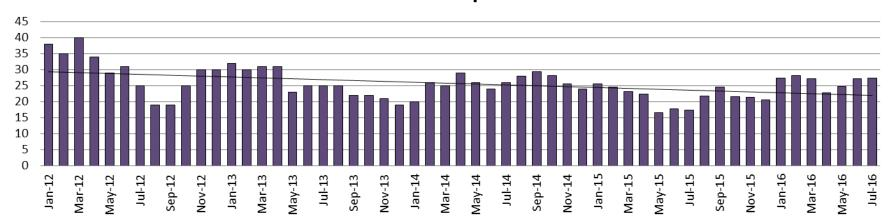
edgwick County... working for you

### **Juvenile Detention Alternatives**

Juvenile Residential Facility (JRF) ADP: 2012 - present



#### Home-Based Supervision ADP: 2012 - present

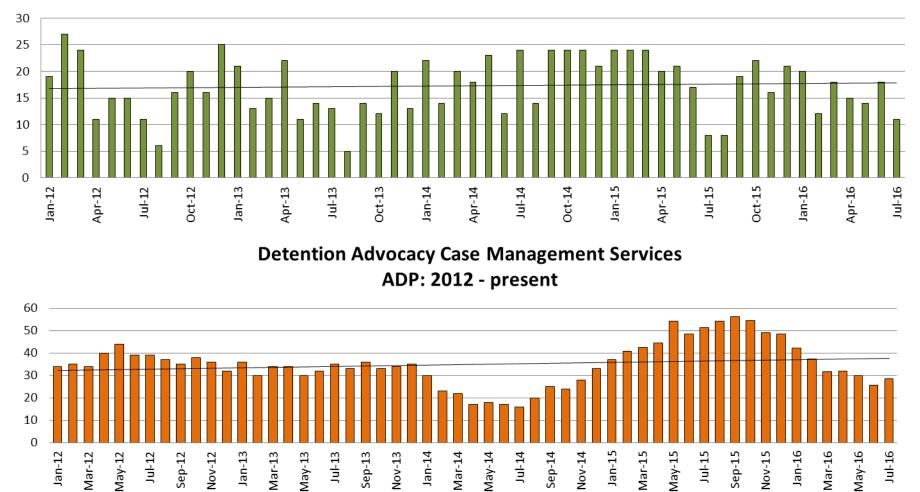




(data obtained from SG CO Dept. of Corrections)

### Juvenile Detention Alternatives

Weekend Alternative Detention Program 2012 - present





(data obtained from SG CO Dept. of Corrections)

# **Juvenile Detention Services**

| July ADP                                      | 2013 | 2014 | 2015 | 2016 |
|---|------|------|------|------|
| Juvenile Detention Facility                   | 48   | 53   | 64   | 55   |
| Juvenile Residential Facility                 | 19   | 18   | 13   | 16   |
| Home Based Supervision                        | 25   | 26   | 17   | 27   |
| Detention Advocacy Case Management Services   | 35   | 16   | 51   | 29   |
| Weekend Alternative Detention Program (total) | 13   | 24   | 8    | 11   |

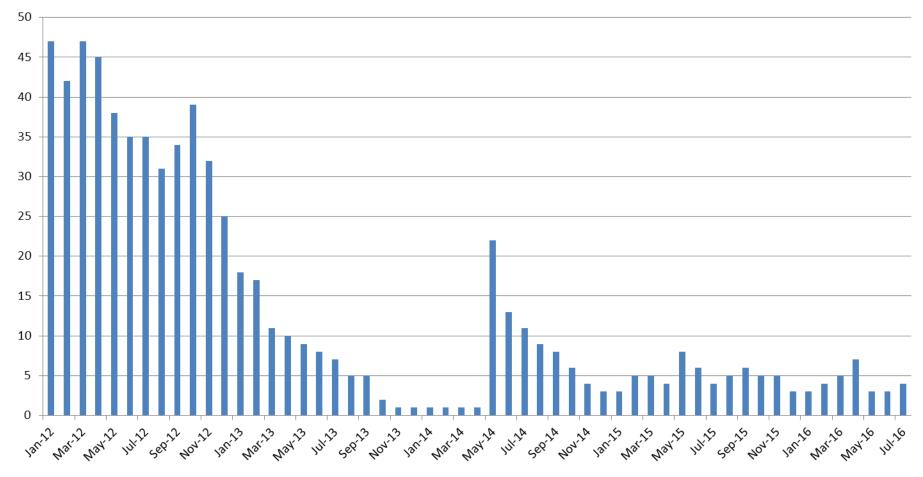
| July YTD AVERAGE                            | 2013 | 2014 | 2015 | 2016 |
|---|------|------|------|------|
| Juvenile Detention Facility                 | 55   | 61   | 64   | 60   |
| Juvenile Residential Facility               | 19   | 18   | 16   | 16   |
| Home Based Supervision                      | 28   | 25   | 21   | 26   |
| Detention Advocacy Case Management Services | 33   | 20   | 46   | 32   |
| Weekend Alternative Detention Program       | 16   | 19   | 20   | 15   |



working for you

### Monthly Jail Snapshot: July 31, 2016

### **BICE Holds 2012-Present**

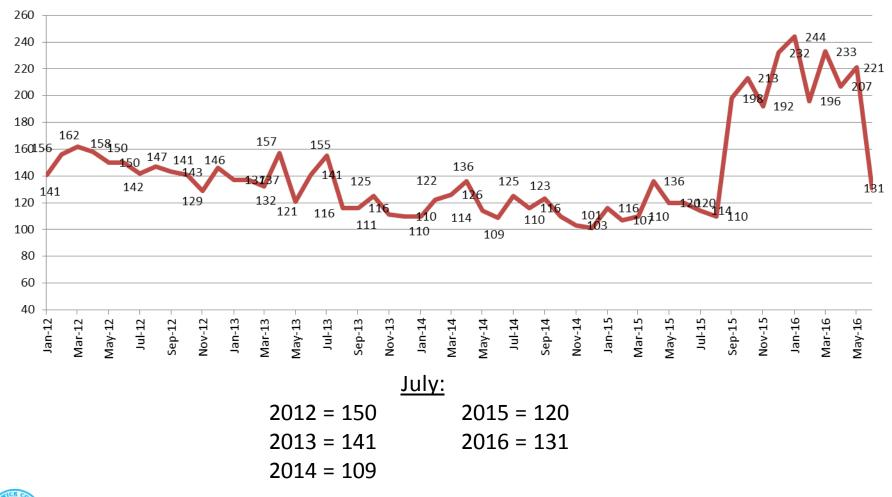




(data obtained from SG CO DIO)

### Monthly Jail Snapshot: July 31, 2016

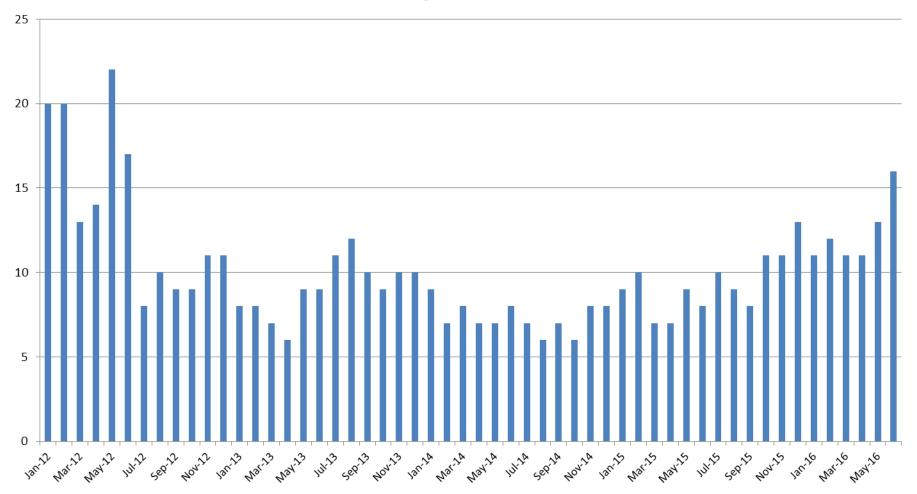
#### Felony Commitments: February 2012 - present



Sedgwick County... working for you

(data obtained from SG CO DIO)

### Journal Entry Completion (Average Days) January 2013-Present



This data is always reported a month behind

