Criminal Justice Coordinating Council

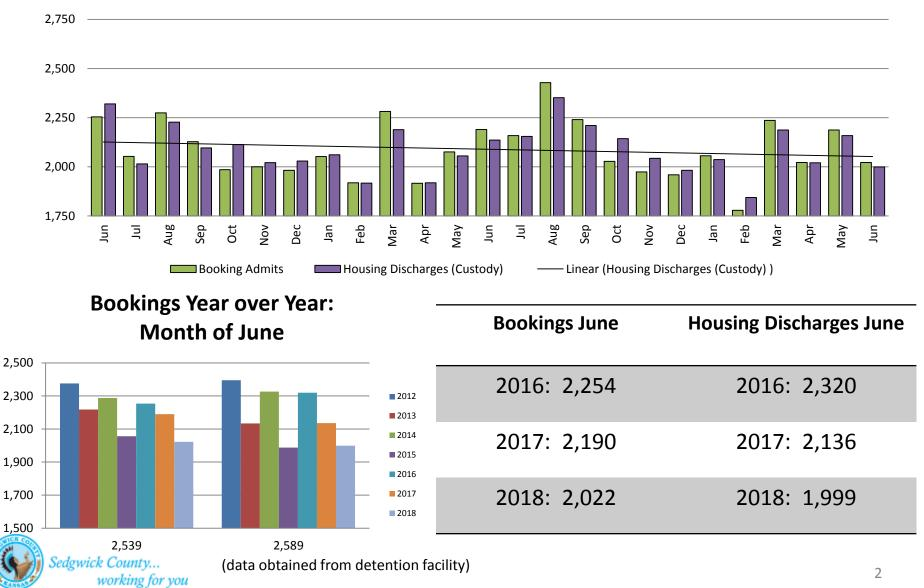
Population Report & Program Trends

July 2018

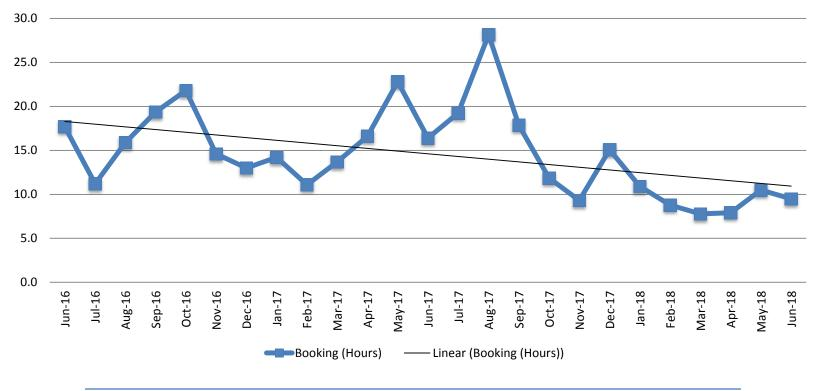


Detention Facility

Booking Admits & Housing Discharges from Custody June 2016-Present

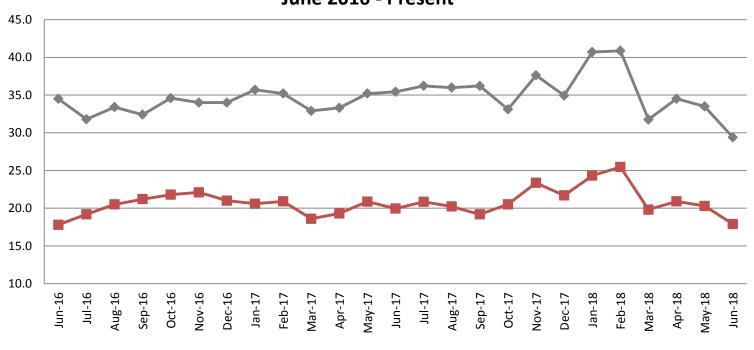


Average Length of Stay: Booking (Hours) June 2016 - Present



June	June YTD Average
2016: 17.7	2016: 20.5
2017: 16.4	2017: 15.8
2018: 9.5	2018: 9.2





Average Length of Stay: Housing & Combined (Days) June 2016 - Present

Combined (Days)

Month Year	Housing Only	Housing YTD AVG	Combined Days	Combined YTD AVG
June 2016	34.5	36.3	17.8	19
June 2017	35.4	34.6	20.0	20.0
June 2018	29.4	35.1	17.9	21.5

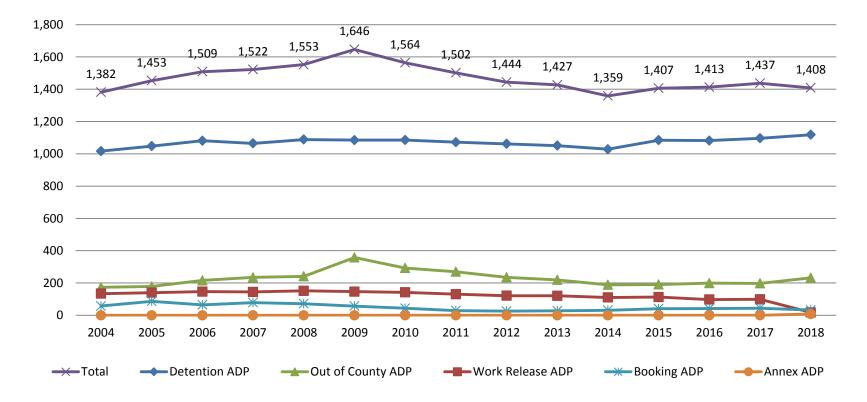


working for you

(data obtained from detention facility)

Jail: Annual Average Daily Population (ADP)

TRENDS: Booking, Detention, Work Release, & Out of County Annual ADP: 2004 - present

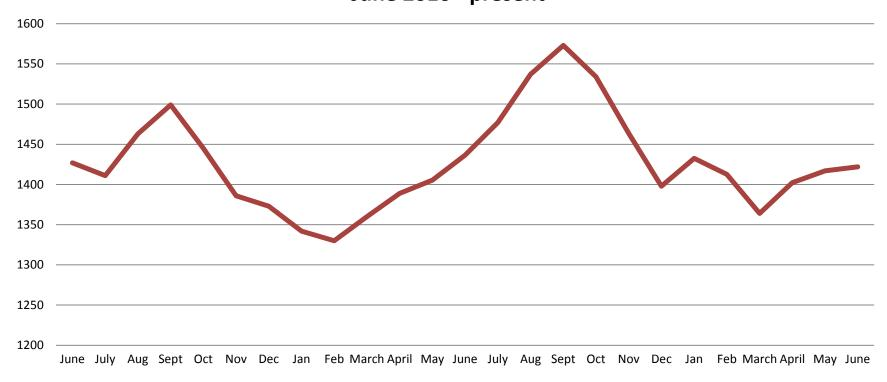


*Beginning January 2018, Work Release program began transfer to Division of Corrections

Sedgwick County... (data obtaine working for you

(data obtained from detention facility)

TOTAL MONTHLY ADP: JAIL (Booking, Detention Facility, Work Release, & Out of County) June 2016 - present



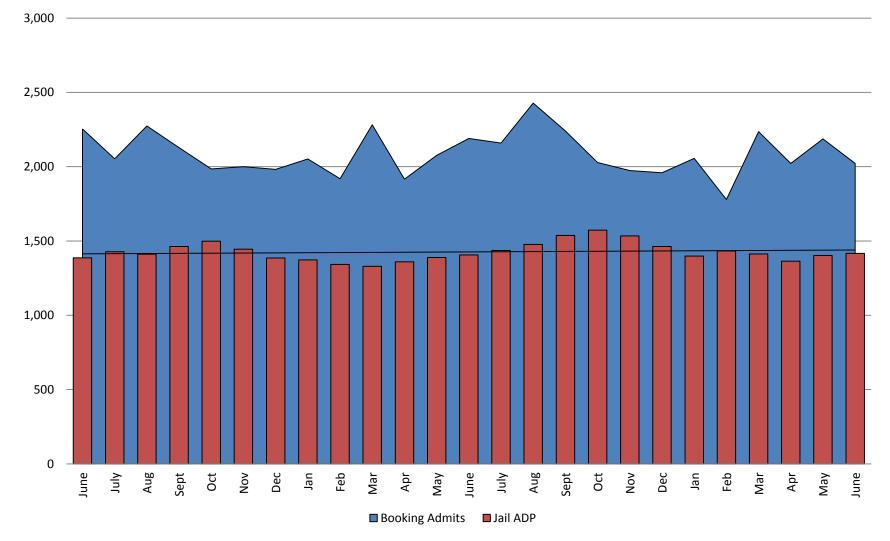
June 2016	June 2017	June 2018
1,427	1,436	1,422

*Beginning January 2018, Work Release program began transfer to Division of Corrections



This slide shows total <u>monthly</u> ADP for individuals in booking, detention, work release, jail annex, and out-of county (combined) *Redgwick County...* (data obtained from detention facility)

working for you



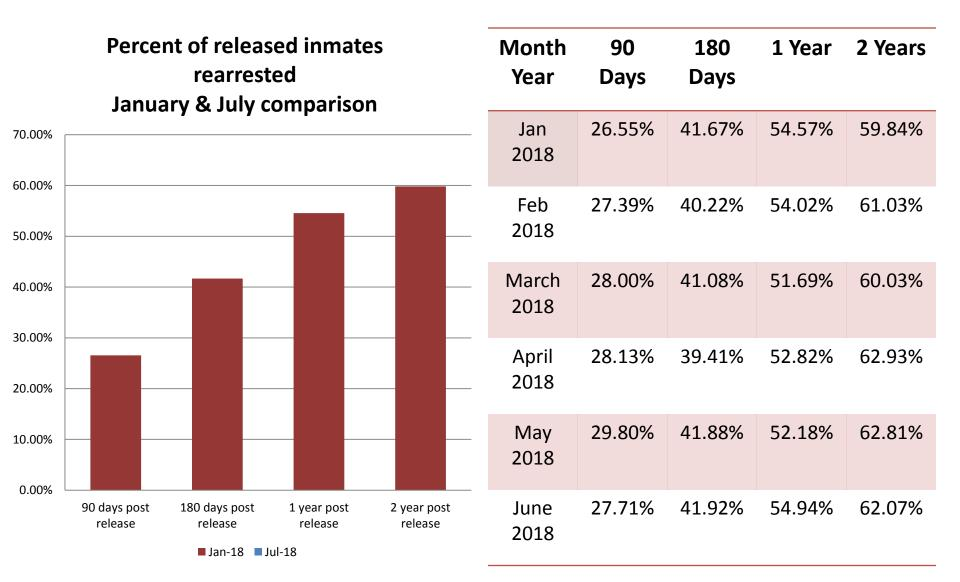
Booking Admits & Total Monthly ADP (Jail): June 2016 - present

Jail includes individuals in booking, detention, work release and out-of county (combined)

(data obtained from detention facility)

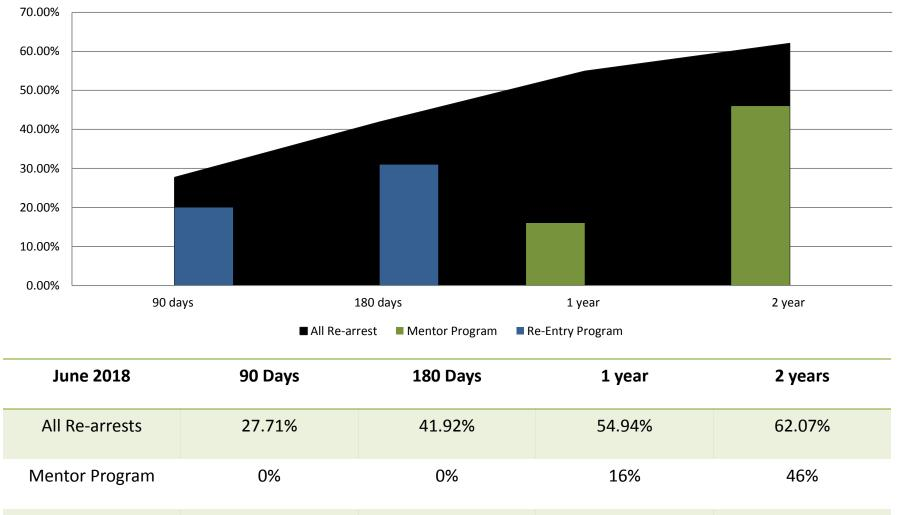
Sedgwick County...

working for you





Recividism for Programs June 2018





Re-Entry Program

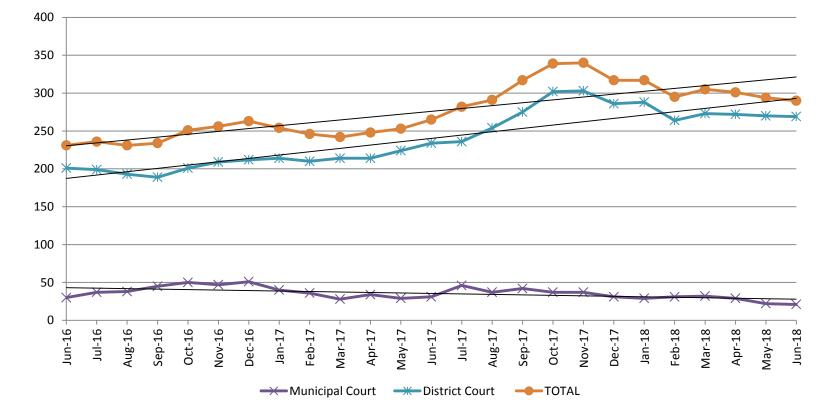
20%

31%

N/A

N/A

Pretrial Services Program (PSP) Monthly ADP: June 2016 - Present



June	2016 ADP	2017 ADP	2018 ADP	2016 YTD Avg.	2017 YTD Avg.	2018 YTD Avg.
Muni. Court	30	31	21	30	33	27
Dist. Court	201	234	269	214	218	273
Total	231	251	290	246	249	300

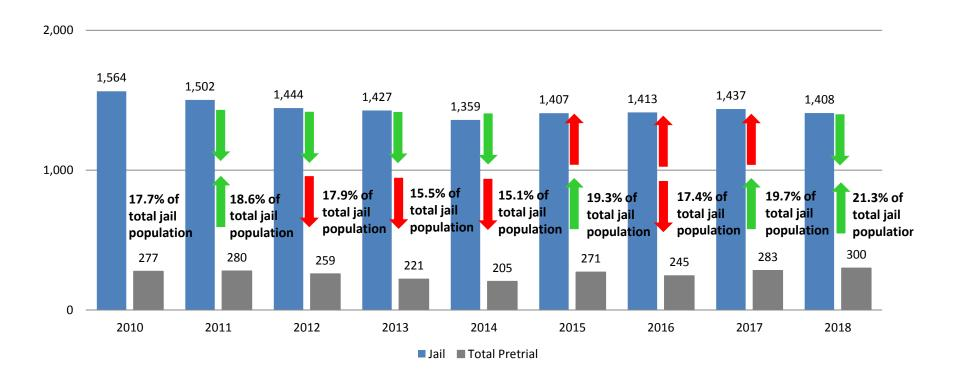


working for you

(data obtained from Pretrial Services)

Correlation: Total & PSP

Total Annual ADP: 2010 - Present



Arrows represent the overall increase/decrease of the population from year to year

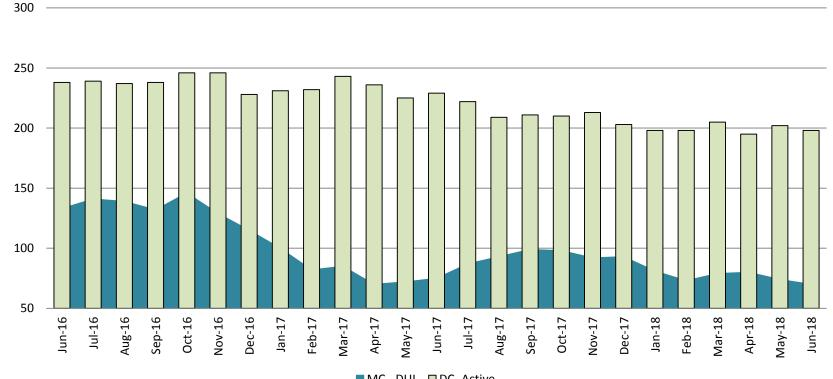
Jail includes individuals in booking, detention, work release and out-of county (combined)



(data obtained from detention facility & Pretrial Services)

Diversion - Active Caseload

June 2016 - Present



MC - DUI DC- Active

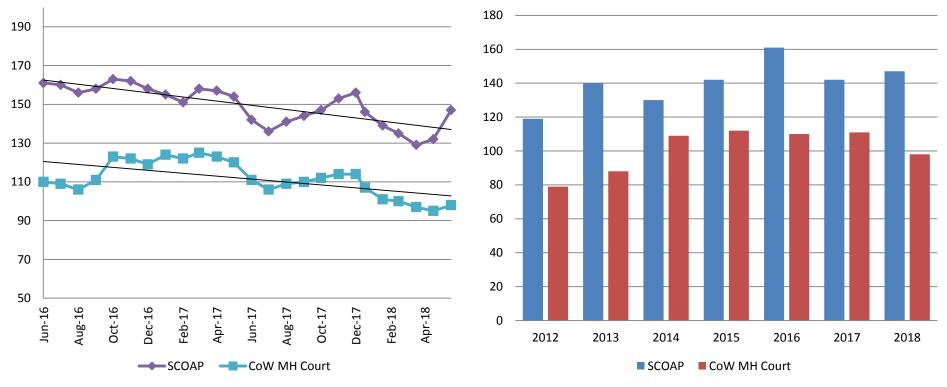
June	2016	2017	2018	2016 YTD Avg.	2017 YTD Avg.	2018 YTD Avg.
Muni. Court- DUI	133	75	70	159	81	78
Dist. Court- Active	238	229	198	234	233	199



(data obtained from DA's Office & CoW)

Mental Health - ADP June 2016 - present

Mental Health ADP Year over Year- June

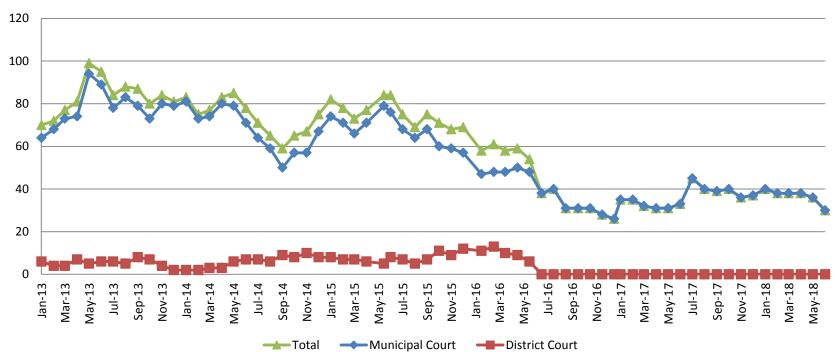


June	2016 ADP	2017 ADP	2018 ADP	2016 YTD Avg.	2017 YTD Avg.	2018 YTD Avg.
SCOAP	161	142	147	159	153	138
MH Court	110	111	98	101	121	100



(data obtained from COMCARE)

Day Reporting - Active Caseload 2013-present



June	2013	2014	2015	2016	2017	2018
Muni. Court	89	71	73	38	33	30
Muni. Court YTD Avg.	77	76	73	47	33	37

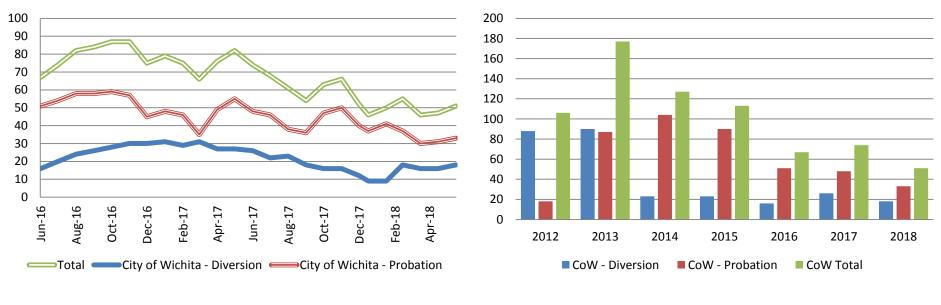


working for you

*District Court funding ended on 6/30/2016

Drug Court - City of Wichita ADP: June 2016- present

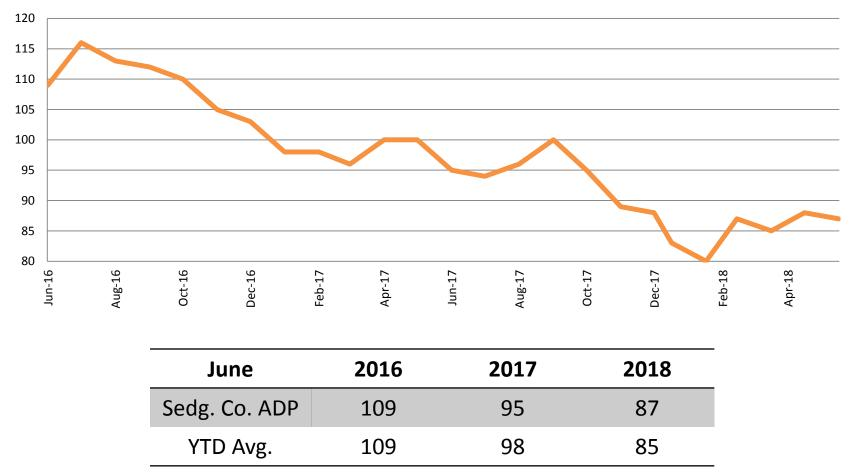
Drug Court- City of Wichita Year over Year- June



June	2016	2017	2018
Diversion	16	26	18
Probation	51	48	33
Total	67	74	51



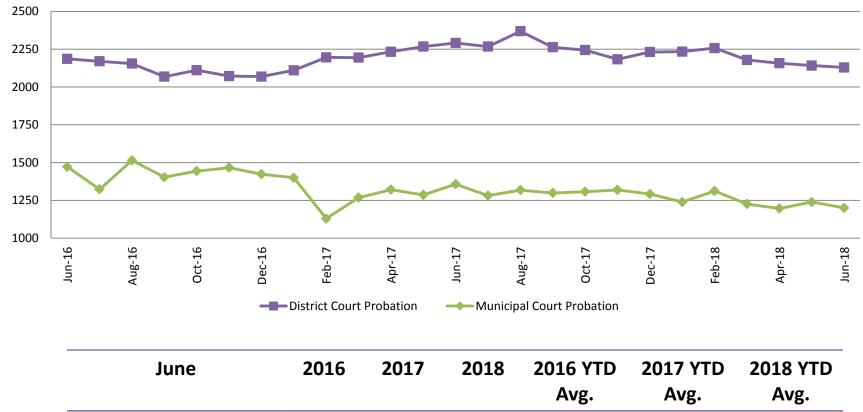
Drug Court - Sedgwick County ADP: June 2016 - present





(data obtained from Pretrial Services)

Probation - Active Caseloads June 2016 - present



Dist. Court Probation21552369206222352250Muni. Court Probation14721357112015611294

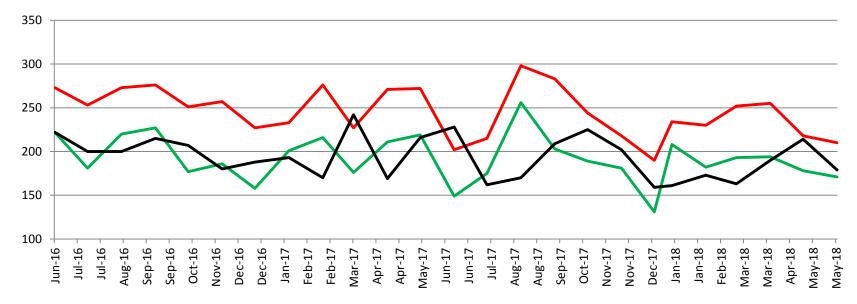


(data obtained from CoW & District Court)

2131

1235

District Court Probation: Pre-Sentence Investigation June 2016 - present



PSI Carried Over PSI Assigned PSI Completed

June	2016	2017	2018
Carried Over	273	202	210
Assigned	222	149	171
Completed	222	228	179



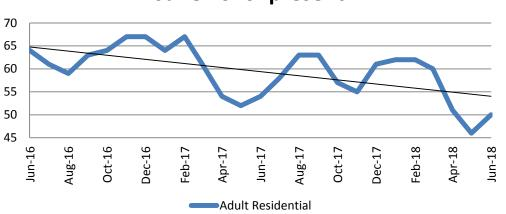
Community Corrections

Adult Intensive Supervision Probation (AISP): ADP June 2016- present 1,750 1,700 1,650 1,600 1,550 1,500 1,450 1,400 1,350 1,300 1,250 Jun-16 Dec-16 Jun-18 Aug-16 Oct-16 Feb-17 Apr-17 Jun-17 Aug-17 Feb-18 Apr-18 Oct-17 Dec-17 Adult Intensive Supervision

Year	June	June YTD Avg.
2016	1,630	1,612
2017	1,500	1,572
2018	1,474	1,468

Year	June	June YTD Avg.
2016	64	63
2017	54	59
2018	50	55

Adult Residential: ADP June 2016- present





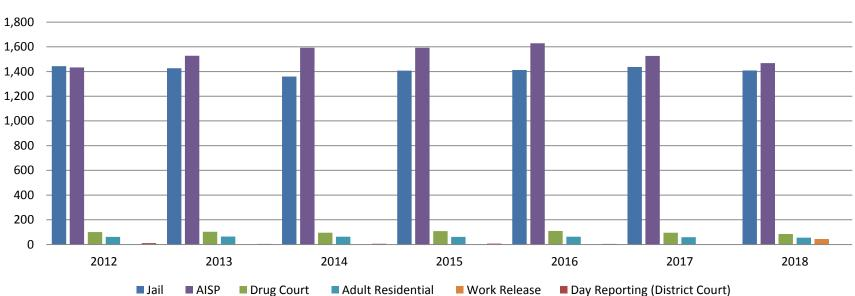
(data obtained from SG CO Division of Corrections)

Community Corrections

			ork Rele				Month	Total	YTD Avg.
	Jan 2018- present				January	14	14		
60 50							February	38	26
40 — 30 —							March	38	30
20 — 10 —							April	47	34
0	Jan-18	Feb-18	Mar-18	Apr-18	May-18	Jun-18	May	52	38
							June	54	41
				Release					



Correlation: Total & Sedgwick County Programs (Adult)



Total Annua	ADP 2012-Present
--------------------	------------------

	2016	2017	2018
Jail	1,413	1,437	1,408
AISP	1,629	1,526	1,468
Drug Court	109	96	85
Adult Residential	63	59	55
Work Release	0	0	41
Day Reporting (DC)	4	0	0

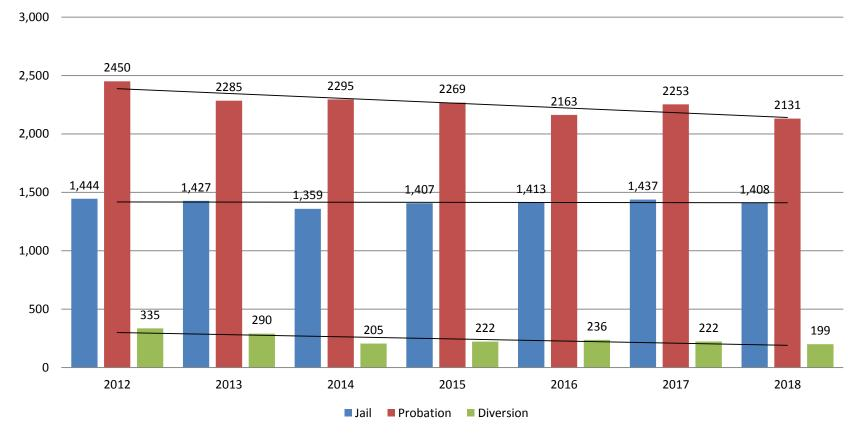


Sedgwick County.... Jail includes individuals in booking, detention, work release and out-of county (combined)

working for you (data obtained from detention facility, SG Dept. of Corrections, Pretrial Services, & CoW)

Correlation: Total & District Court Programs

Total Annual ADP: 2012 - Present



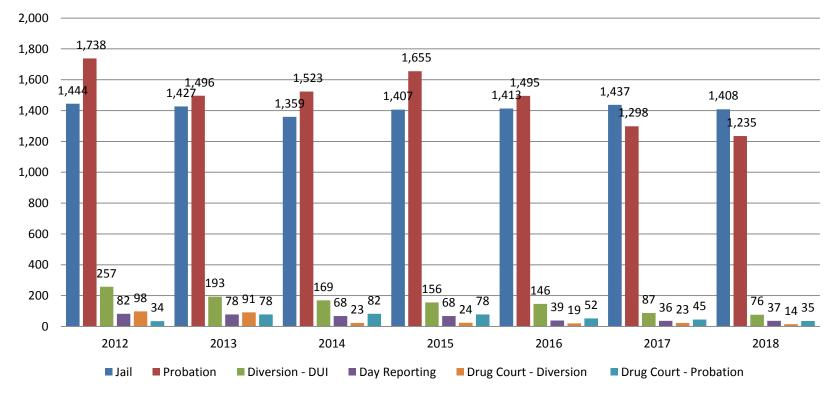
Jail includes individuals in booking, detention, work release and out-of county (combined)



(data obtained from detention facility, DA's Office, & District Court)

<u>Correlation: Total & City of Wichita /</u> <u>Municipal Court Programs</u>

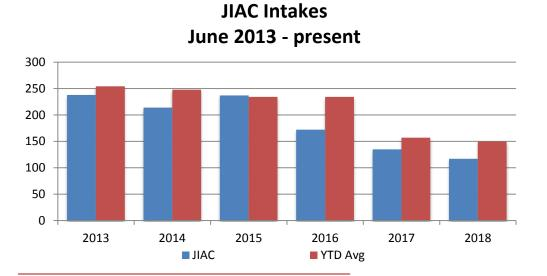
Total Annual ADP: 2012 - present



Jail includes individuals in booking, detention, work release and out-of county (combined)



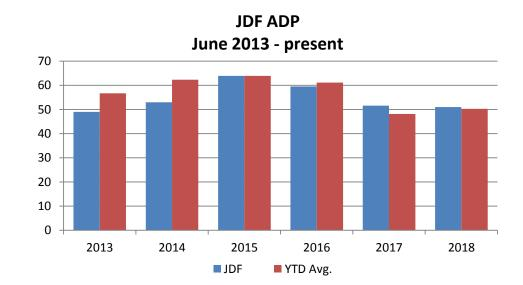
(data obtained from detention facility, CoW, & Pretrial Services)



June

YTD Avg.

Year	June	June YTD Avg.
2013	238	254
2014	214	248
2015	237	234
2016	172	234
2017	135	157
2018	117	150



STICK CON	2018
	Sedgwick v

Sedgwick County...

Year

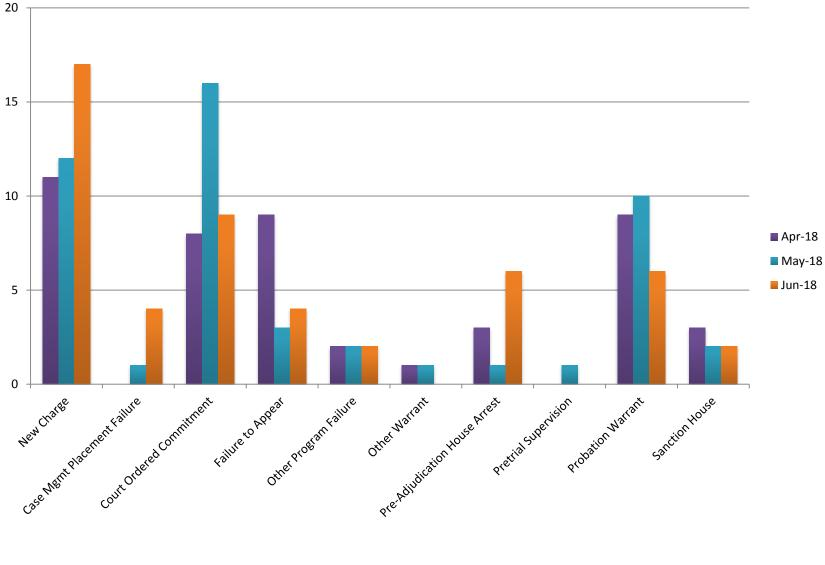
working for you

June

(data obtained from SG CO Division of Corrections)

Juvenile

Reason for JDF Admits





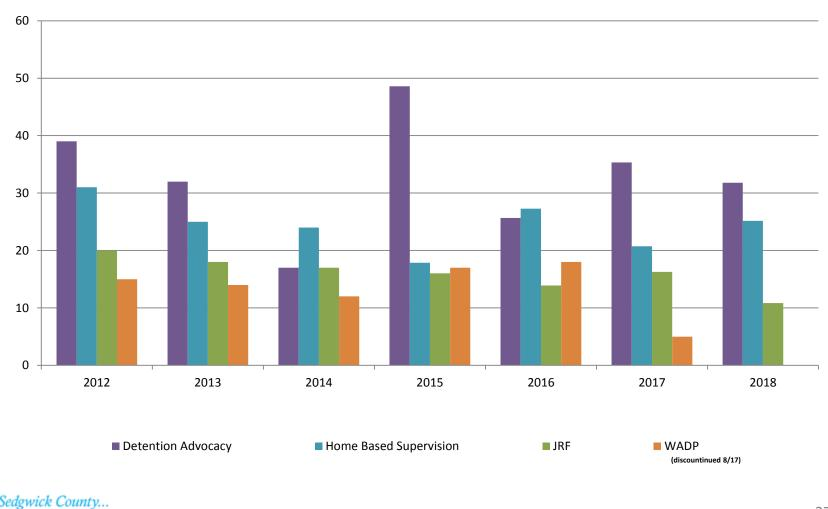
Reason for JDF Admits

Reason	Jan 2018	Feb 2018	March 2018	April 2018	May 2018	June 2018
New Charges	11	11	20	11	12	17
Case Management Placement Failures	0	0	0	0	1	4
Court Ordered Commitment	4	5	10	8	16	9
Failure to Appear	5	4	4	9	3	4
Other Program Failure	0	2	6	2	2	2
Other Warrant	4	6	4	1	1	0
Pre-Adjudication House Arrest	2	7	6	3	1	6
Pretrial Supervision	1	2	3	0	1	0
Probation Warrant	6	4	10	9	10	6
Sanction House	7	0	4	3	2	2



Juvenile Detention Alternatives

ADP: June 2012 - Present



(data obtained from SG CO Dept. of Corrections)

working for you

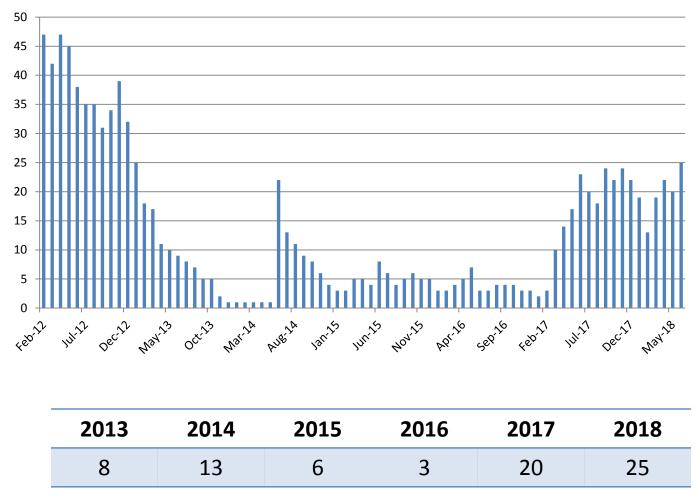
Juvenile Detention Services

June ADP	2015	2016	2017	2018
Juvenile Detention Facility	64	60	52	51
Juvenile Residential Facility	16	14	16	11
Home Based Supervision	18	27	21	25
Detention Advocacy Case Management Services	49	26	35	32
Weekend Alternative Detention Program (total)	17	18	5	0
June YTD AVERAGE	2015	2016	2017	2018
June YTD AVERAGE Juvenile Detention Facility	2015 64	2016 61	2017 48	2018 50
Juvenile Detention Facility	64	61	48	50
Juvenile Detention Facility Juvenile Residential Facility	64 17	61 16	48 14	50 12



Monthly Jail Snapshot: June 30, 2018

BICE Holds 2012-Present

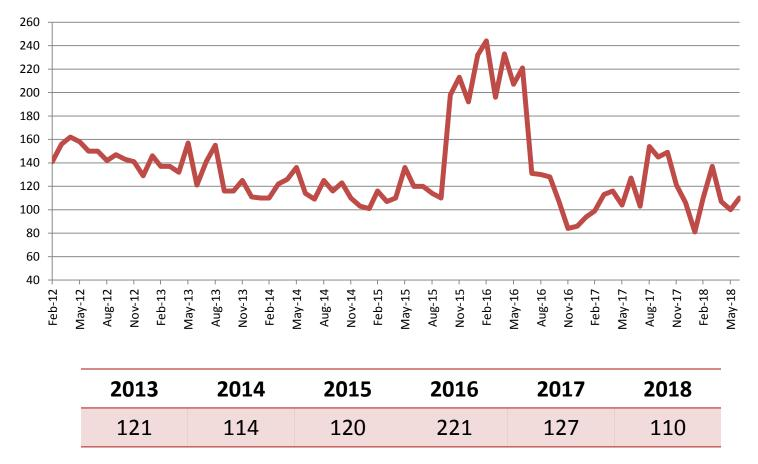




(data obtained from SG CO DIO)

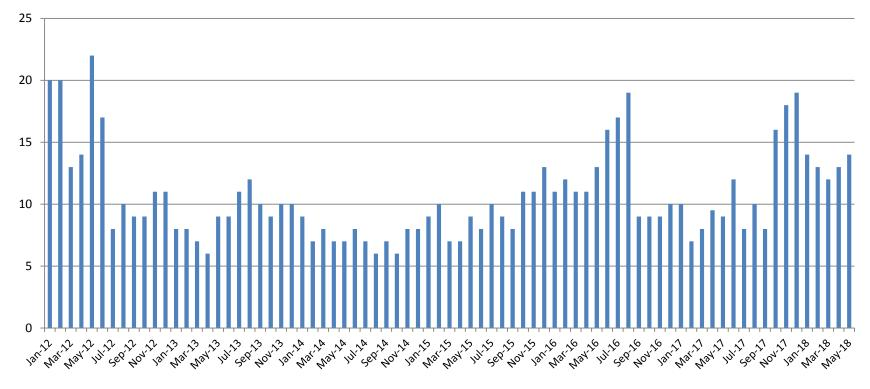
Monthly Jail Snapshot: June 30, 2018

Felony Commitments: February 2012 - present





Journal Entry Completion (Average Days) January 2013-Present



May	2013	2014	2015	2016	2017	2018
Avg. Days	9	7	9	13	9	14
YTD Avg.	8	8	8	12	9	13.2



working for you

(data obtained from District Court)

This data is always reported a month behind