Criminal Justice Coordinating Council

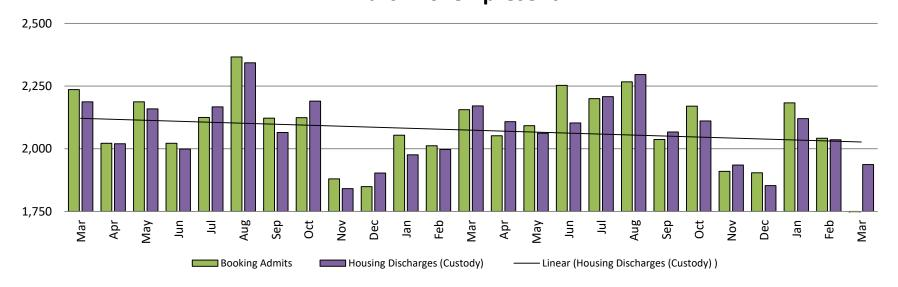
Population Report & Program Trends

April 2020

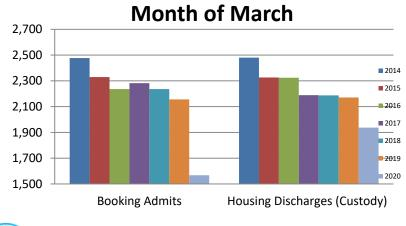


Detention Facility

Booking Admits & Housing Discharges from Custody March 2018 - present



Bookings Year over Year:

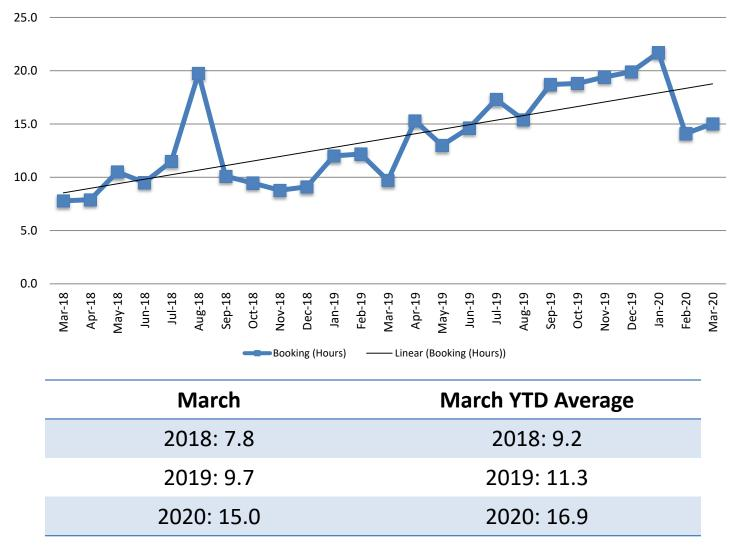


Sedgwick County...

working for you

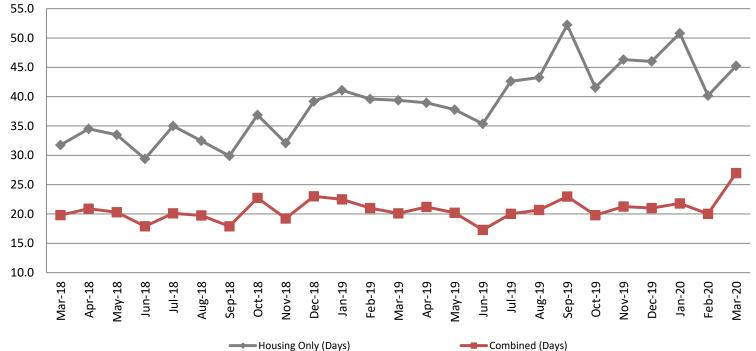
Bookings March	Housing Discharges March
2018: 2,236	2018: 2,187
2019: 2,156	2019: 2,171
2020: 1,568	2020: 1,937

Average Length of Stay: Booking (Hours) March 2018 - present





Average Length of Stay: Housing & Combined (Days) March 2018 - present

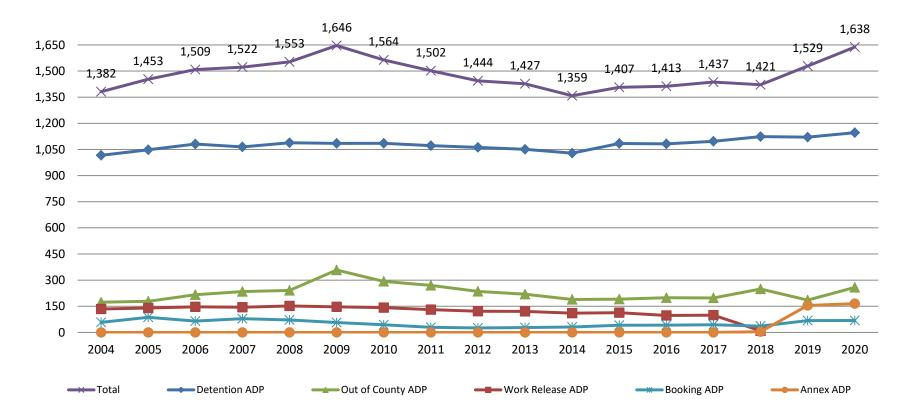


Month Year	Housing Only	Housing YTD AVG	Combined Days	Combined YTD AVG
March 2018	31.8	37.8	19.8	23.2
March 2019	39.4	40.0	20.1	21.2
March 2020	45.3	45.4	27.0	22.9



Jail: Annual Average Daily Population (ADP)

TRENDS: Booking, Detention, Work Release, & Out of County Annual ADP: 2004 - present

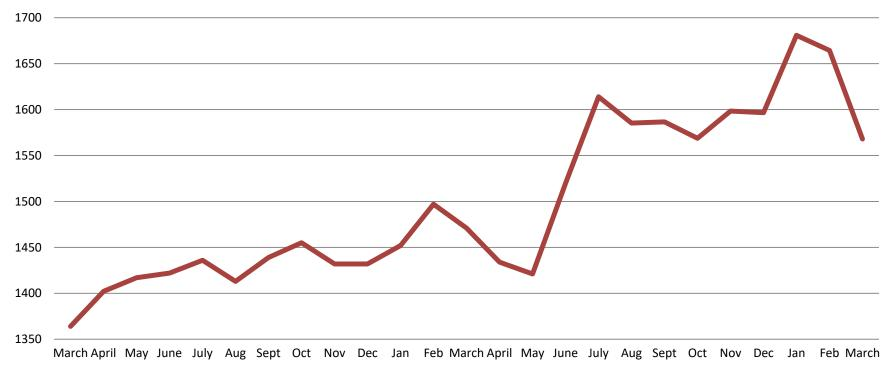




5

^{*}Beginning January 2018, Work Release program began transfer to Division of Correction (data obtained from detention facility)

TOTAL MONTHLY ADP: JAIL (Booking, Detention Facility, Annex, & Out of County) March 2018 - present



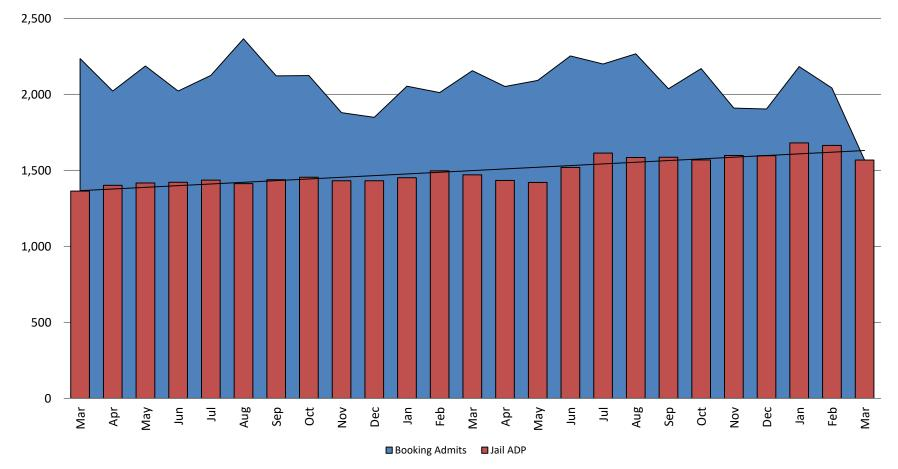
March 2018	March 2019	March 2020
1,364	1,471	1,568



working for you

*Beginning January 2018, Work Release program began transfer to Division of Corrections 6

This slide shows total monthly ADP for individuals in booking, detention, work release, jail annex, and out-of county (combined) (data obtained from detention facility) Booking Admits & Total Monthly ADP (Jail): March 2018 - present

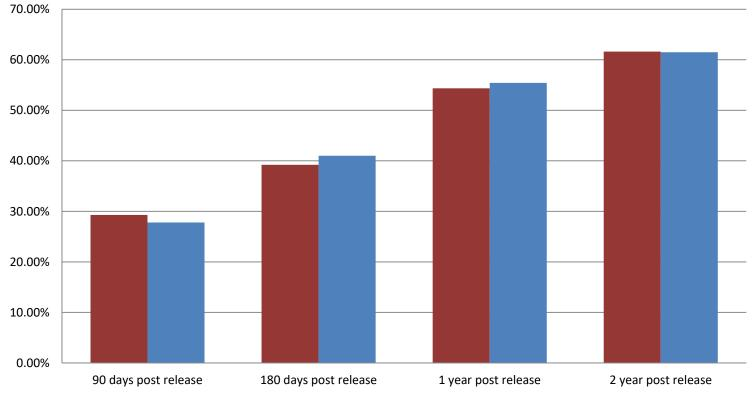




Jail includes individuals in booking, detention, work release and out-of county (combined) (data obtained from detention facility)

7

Percent of released inmates rearrested March

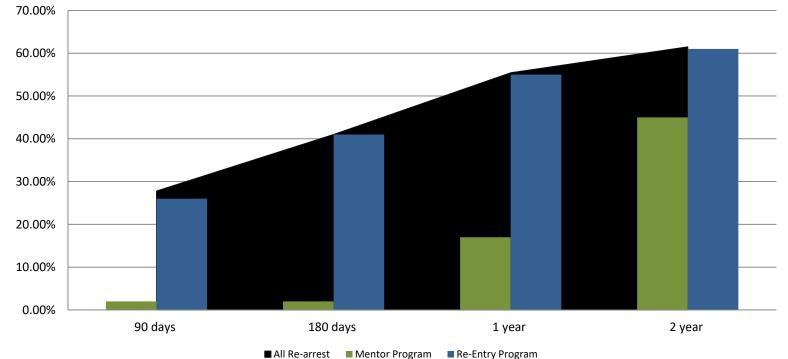


Mar-19 Mar-20

Month Year	90 Days	180 Days	1 Year	2 Years
March 2019	29.30%	39.21%	54.34%	61.62%
March 2020	27.80%	41.01%	55.43%	61.49%



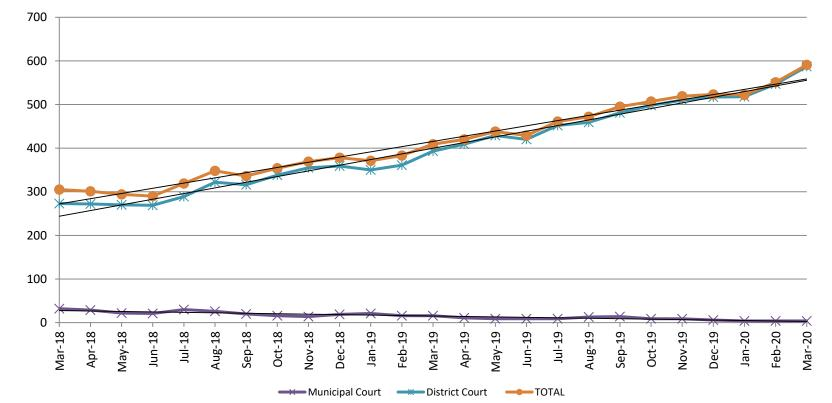
Recividism by Programs March 2020



March 2020	90 Days	180 Days	1 year	2 years
All Re-arrests	27.80%	41.01%	55.43%	61.49%
Mentor Program	2%	2%	17%	45%
Re-Entry Program	26%	41%	55%	61%



Pretrial Services Program (PSP) Monthly ADP: March 2018 - present



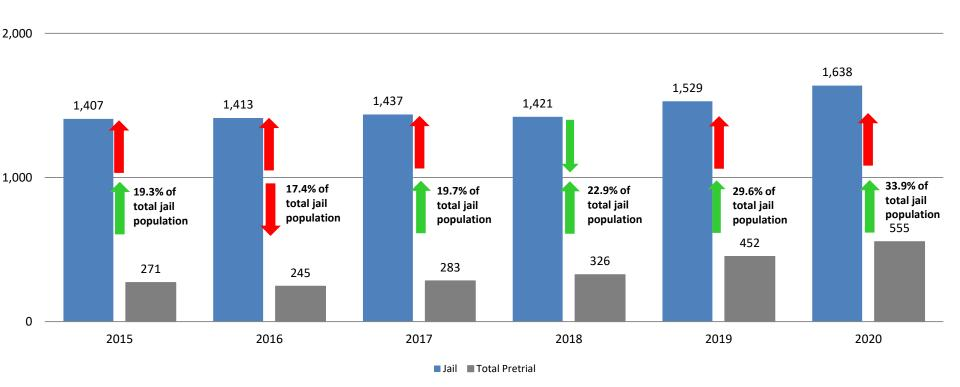
March	2018 ADP	2019 ADP	2020 ADP	2018 YTD Avg.	2019 YTD Avg.	2020 YTD Avg.
Muni. Court	32	16	4	31	18	4
Dist. Court	273	393	587	275	368	551
Total	305	409	591	306	388	555



Sedgwick County... working for you

Correlation: Total & PSP

Total Annual ADP: 2015 - present

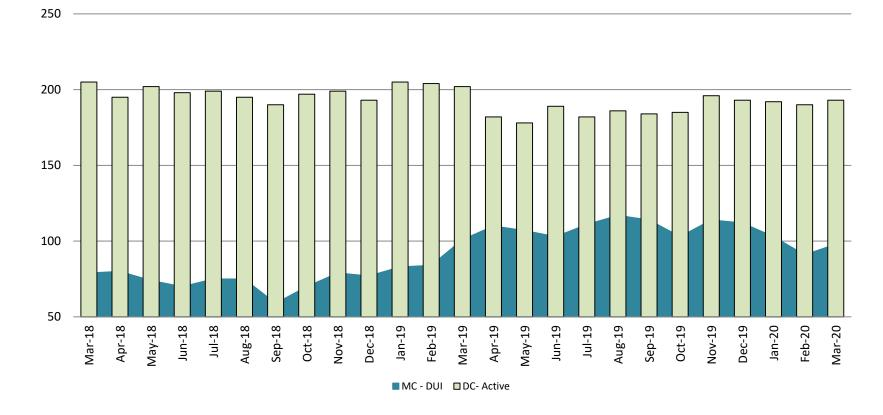




Arrows represent the overall increase/decrease of the population from year to year Jail includes individuals in booking, detention, work release and out-of county (combined) (data obtained from detention facility & Pretrial Services)

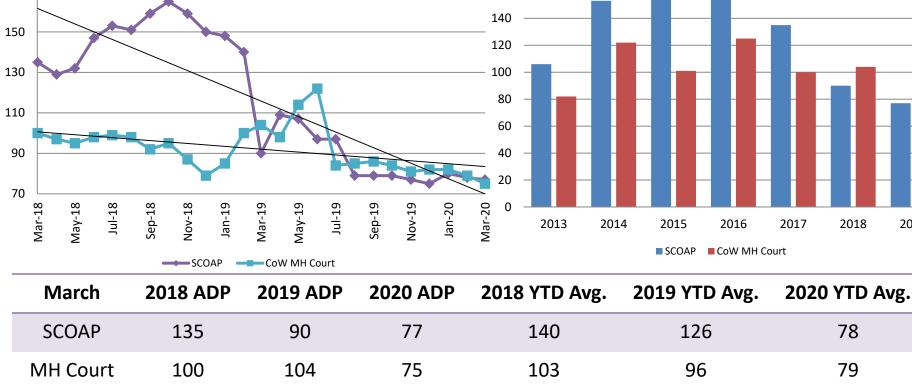
Diversion - Active Caseload

March 2018 - present



March	2018	2019	2020	2018 YTD Avg.	2019 YTD Avg.	2020 YTD Avg.
Muni. Court- DUI	79	101	98	78	89	97
Dist. Court- Active	205	202	193	200	204	192





160



Mental Health - ADP

March 2018 - present

Mental Health ADP Year over Year- March



170

2019

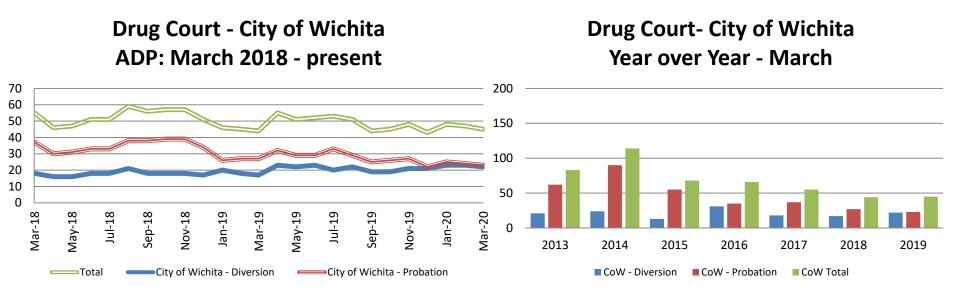
(data obtained from COMCARE)

Day Reporting - Active Caseload March 2018 - present



March	2015	2016	2017	2018	2019	2020
Muni. Court	66	48	32	38	30	21
Muni. Court YTD Avg.	70	48	34	39	31	23

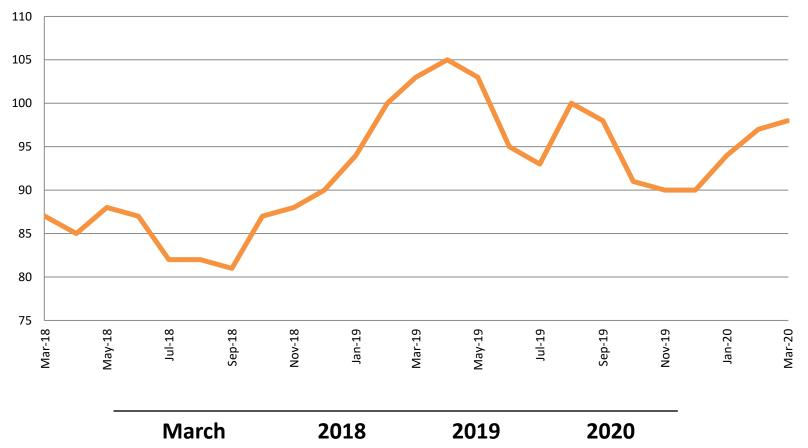




March	2018	2019	2020
Diversion	18	17	22
Probation	37	27	23
Total	55	44	45



Drug Court - Sedgwick County ADP: March 2018 - present

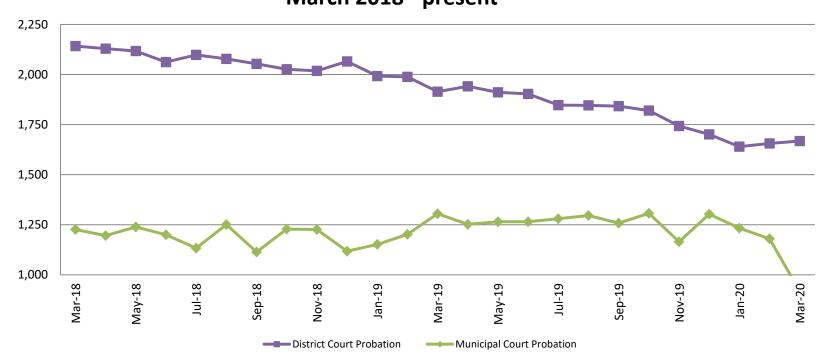


	YTD Avg.	
Sedgwick County working for you		

Sedg. Co. ADP

(data obtained from Pretrial Services)

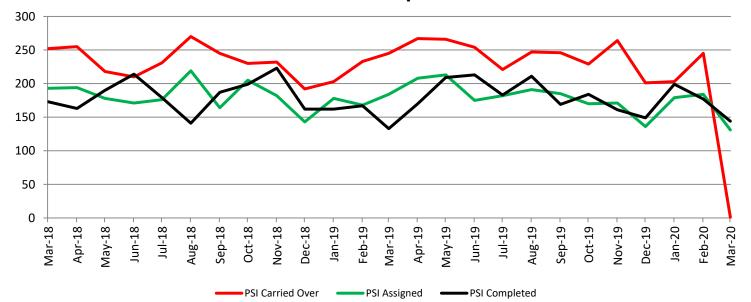
Probation - Active Caseloads March 2018 - present



March	2018	2019	2020	2018 YTD Avg.	2019 YTD Avg.	2020 YTD Avg.
Dist. Court Probation	2,142	1,914	1,668	2,159	1,965	1,655
Muni. Court Probation	1,226	1,305	917	1,259	1,220	1,110



District Court Probation: Pre-Sentence Investigation March 2018 - present

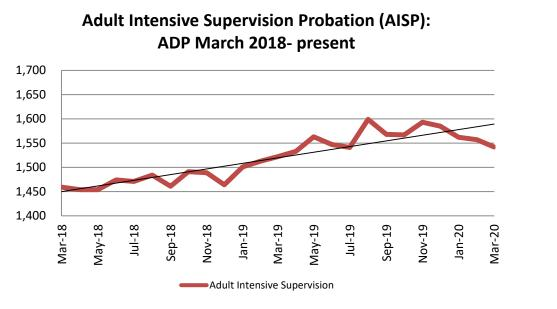


March	2018	2019	2020
Carried Over	252	245	1
Assigned	193	184	131
Completed	163	170	372



Sedgwick County... working for you

Community Corrections



Year	March	March YTD Avg.
2018	1,459	1,475
2019	1,522	1,512
2020	1,542	1,554

Adult Residential: ADP March 2018 - present

′ear	March	March YTD Avg.	75 70 65
018	60	61	60 55
9	61	64	50 45 87 87 87 87 67 67 67 67 67 67 67
	54	56	Mar-18 Jul-18 Jul-19 Jul-19 Jul-19 Sep-19 Sep-19 Jul-19

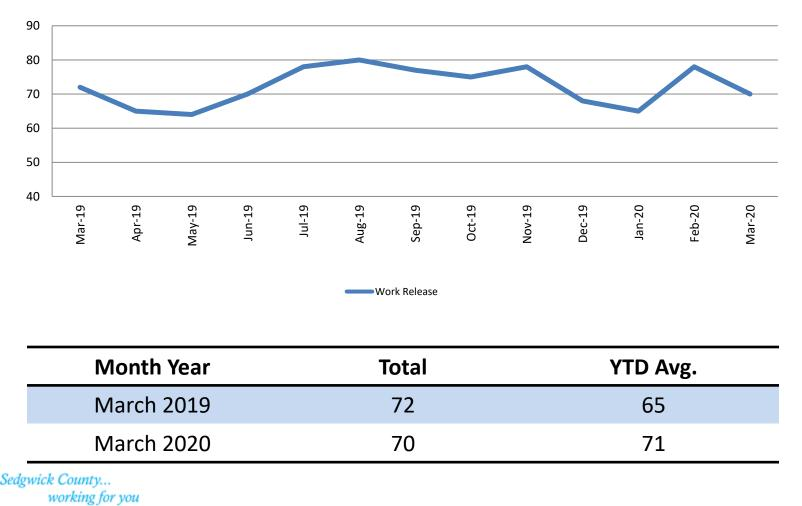


Sedgwick County... working for you Jan-20

Mar-20

Community Corrections

Work Release: ADP March 2019 - present



(data obtained from SG CO Division of Corrections)

Correlation: Total & Sedgwick County Programs (Adult)

Total Annual ADP 2013 - present

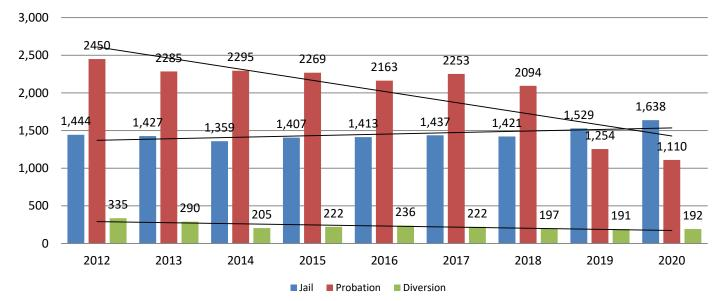
1,800 1,600 1,400 1,200 1,000 800 600 400 200 0 2013 2014 2015 2016 2017 2018 2019 2020 Day Reporting (District Court) AISP Drug Court Adult Residential Work Release 🗖 Jail

	Ū.		
	2018	2019	2020
Jail	1,421	1,529	1,668
AISP	1,472	1,553	1,554
Drug Court	85	97	96
Adult Residential	59	65	56
Work Release	55	71	71
Day Reporting (DC)	0	0	0

Sedgwick County... working for you

Jail includes individuals in booking, detention, work release and out-of county (combined) (data obtained from detention facility, SG Dept. of Corrections, Pretrial Services, & CoW)

Correlation: Total & District Court Programs



Total Annual ADP: 2012 - present

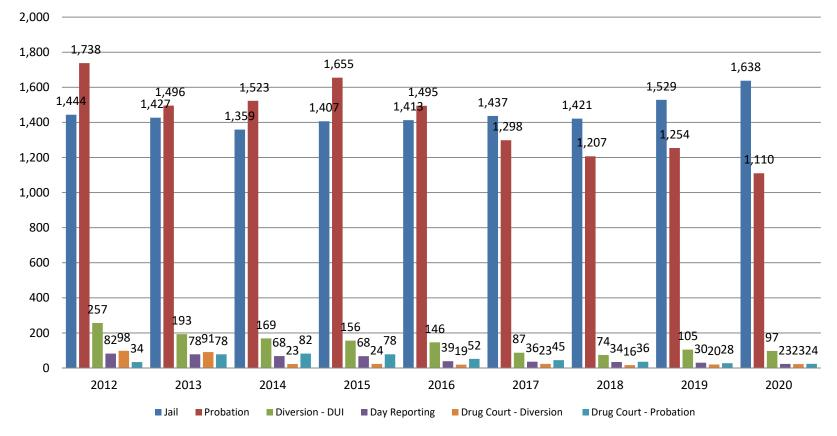


Jail includes individuals in booking, detention, work release and out-of county (combined) (data obtained from detention facility, DA's Office, & District Court)

Correlation: Total & City of Wichita /

Municipal Court Programs

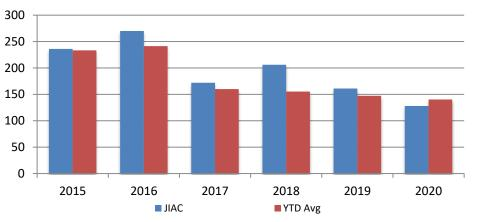
Total Annual ADP: 2012 - present





JIAC Intakes March 2015 - present

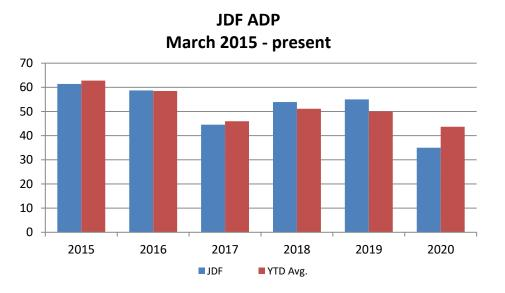
<u>Juvenile</u>



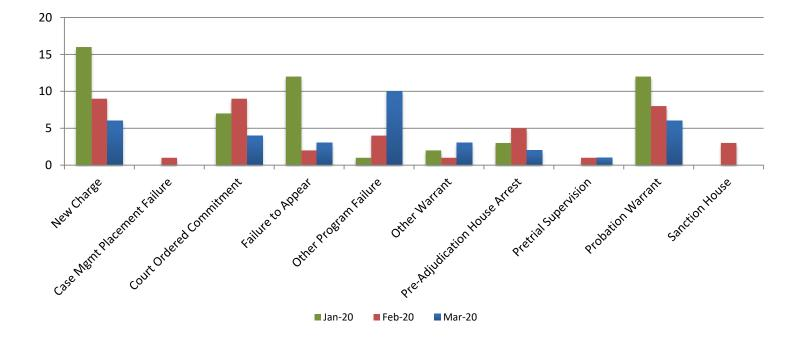
Year	March	March YTD Avg.
2015	61	63
2016	59	58
2017	45	46
2018	54	51
2019	55	50
2020	35	44
Sedgwick	County	

working for you

Year	March	March YTD Avg.
2015	236	233
2016	270	241
2017	172	160
2018	206	155
2019	161	147
2020	128	140



Reason for JDF Admits





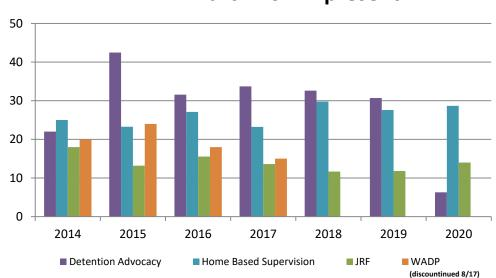
(data obtained from SG CO Division of Corrections)

Reason for JDF Admits

Reason	March 2019	March 2020
New Charges	15	6
Case Management Placement Failures	0	0
Court Ordered Commitment	7	4
Failure to Appear	3	3
Other Program Failure	5	10
Other Warrant	1	3
Pre-Adjudication House Arrest	3	2
Pretrial Supervision	0	1
Probation Warrant	16	6
Sanction House	5	0



Juvenile Detention Alternatives



ADP: March 2014 - present



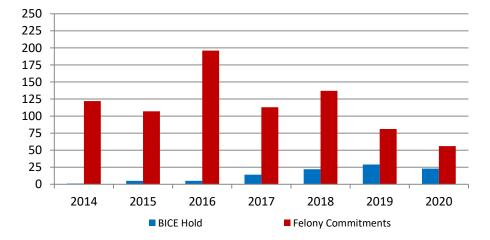
(data obtained from SG CO Div. of Corrections)

Juvenile Detention Services

March ADP	2017	2018	2019	2020
Juvenile Detention Facility	45	54	55	35
Juvenile Residential Facility	14	12	12	14
Home Based Supervision	23	30	28	29
Detention Advocacy Case Management Services	24	33	31	6
Weekend Alternative Detention Program (total)	15	0	N/A	N/A
March YTD AVERAGE	2017	2018	2019	2020
March YTD AVERAGE Juvenile Detention Facility	2017 46	2018 51	2019 50	2020 44
Juvenile Detention Facility	46	51	50	44
Juvenile Detention Facility Juvenile Residential Facility	46 13	51 12	50 14	44 18



Monthly Jail Snapshot: January 31, 2020



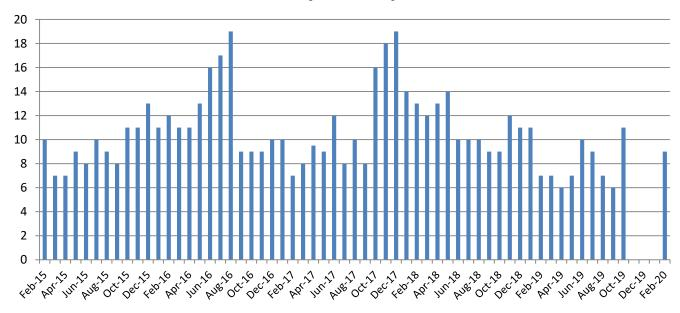
Snapshots March 2014 - present

BICE Hold	2014	2015	2016	2017	2018	2019	2020
March	1	5	5	14	22	29	23
Felony Commitments	2014	2015	2016	2017	2018	2019	2020
March	122	107	196	113	137	81	56



Sedgwick County... working for you

Journal Entry Completion (Average Days) February 2014 - present



February	2015	2016	2017	2018	2019	2020
Avg. Days	10	12	7	13	7	9
YTD Avg.	10	12	9	13.5	9	9



Sedgwick County... working for you