# **Criminal Justice Coordinating Council**

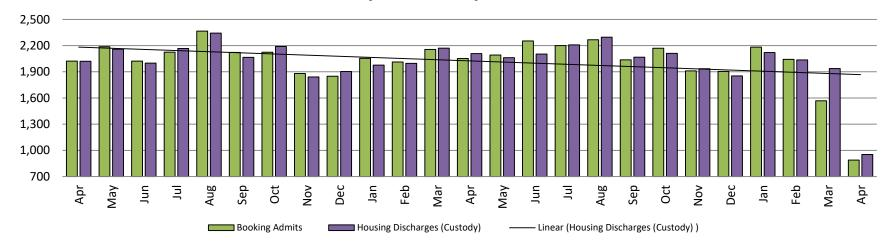
# Population Report & Program Trends

May 2020



### **Detention Facility**

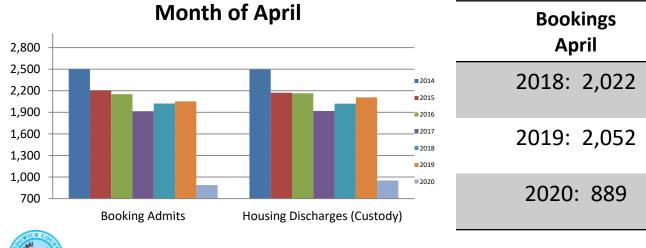
#### Booking Admits & Housing Discharges from Custody April 2018 - present



#### **Bookings Year over Year:**

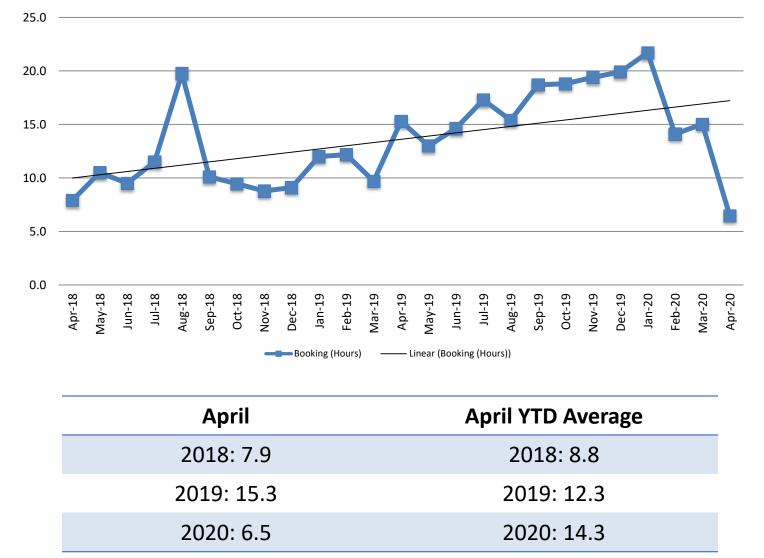
Sedgwick County...

working for you



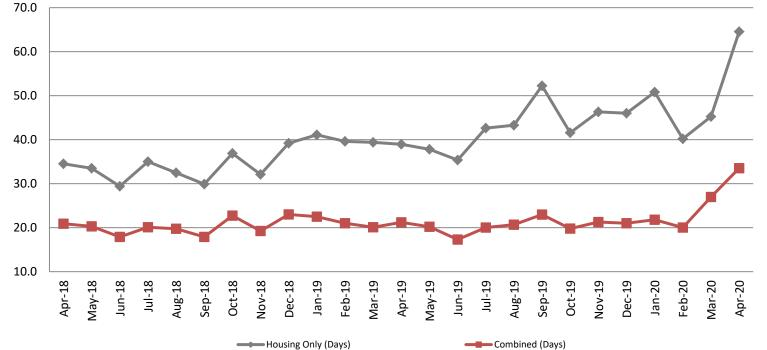
Bookings April	Housing Discharges April
2018: 2,022	2018: 2,020
2019: 2,052	2019: 2,108
2020: 889	2020: 953

### Average Length of Stay: Booking (Hours) April 2018 - present





### Average Length of Stay: Housing & Combined (Days) April 2018 - present



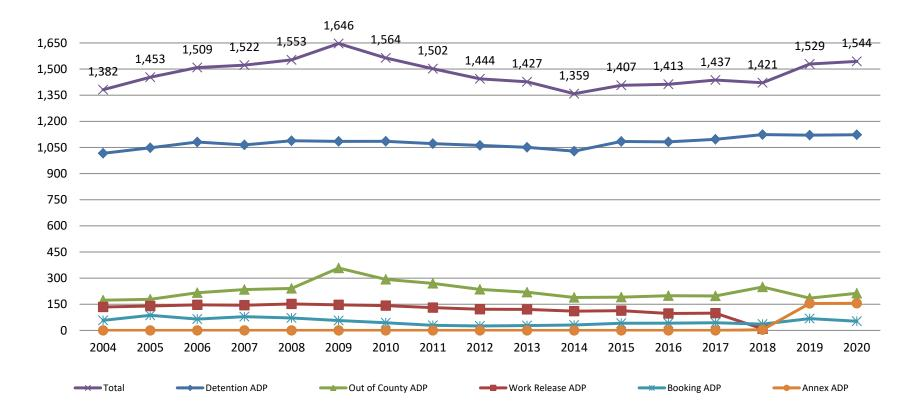
Month Year	Housing Only	Housing YTD AVG	Combined Days	Combined YTD AVG
April 2018	34.5	37.0	20.9	22.6
April 2019	39.0	39.8	21.2	21.2
April 2020	64.6	50.2	33.5	25.6



Sedgwick County... working for you

## Jail: Annual Average Daily Population (ADP)

TRENDS: Booking, Detention, Work Release, & Out of County Annual ADP: 2004 - present

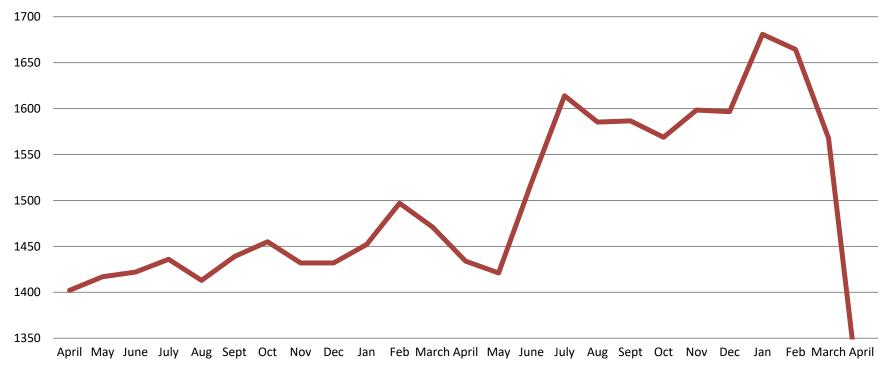




5

<sup>\*</sup>Beginning January 2018, Work Release program began transfer to Division of Correction (data obtained from detention facility)

### TOTAL MONTHLY ADP: JAIL (Booking, Detention Facility, Annex, & Out of County) April 2018 - present



April 2018	April 2019	April 2020
1,402	1,434	1,263

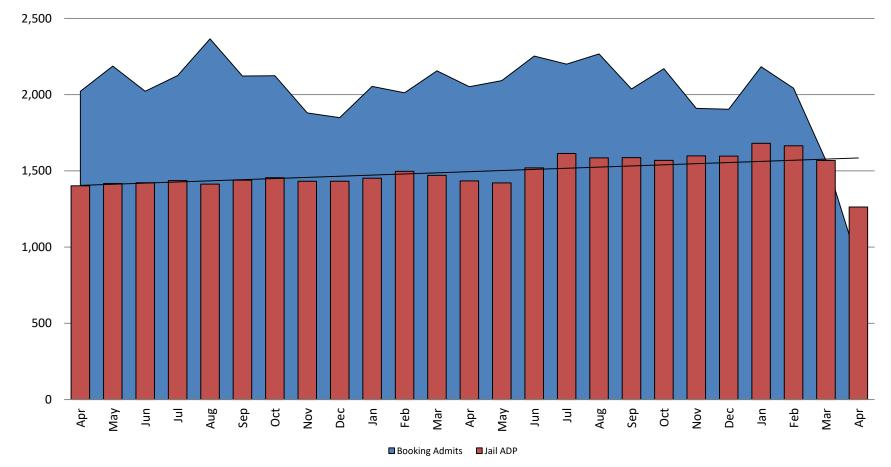


working for you

\*Beginning January 2018, Work Release program began transfer to Division of Corrections 6

This slide shows total monthly ADP for individuals in booking, detention, work release, jail annex, and out-of county (combined) (data obtained from detention facility)

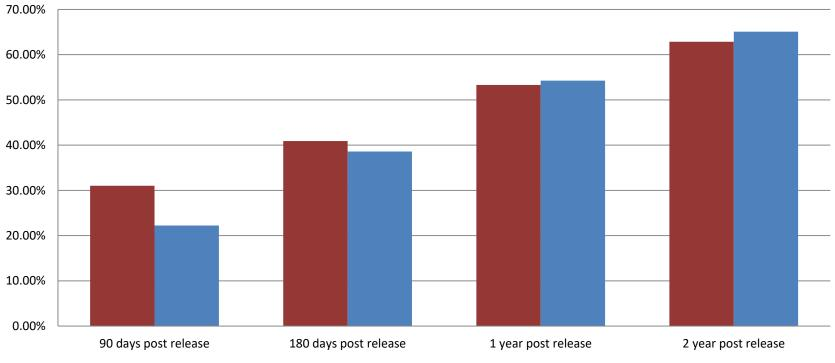
Booking Admits & Total Monthly ADP (Jail): April 2018 - present





7

### Percent of released inmates rearrested April

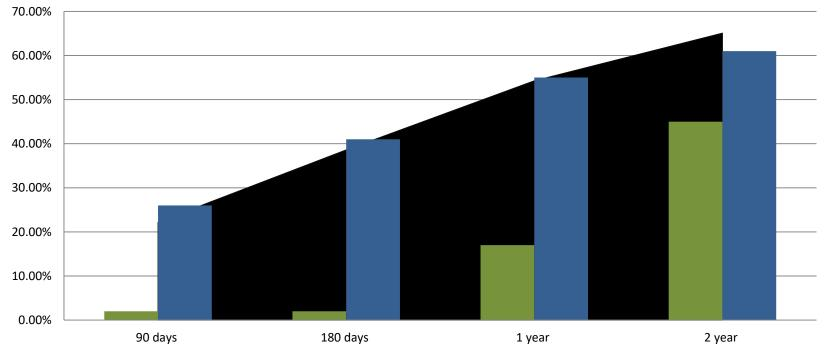


Apr-19 Apr-20

Month Year	90 Days	180 Days	1 Year	2 Years
April 2019	31.02%	40.90%	53.30%	62.85%
April 2020	22.24%	38.59%	54.26%	65.07%



### Recividism by Programs April 2020

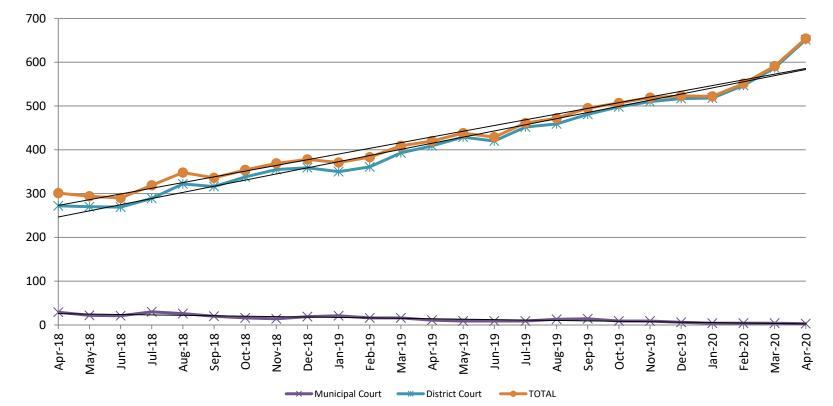


■ All Re-arrest ■ Mentor Program ■ Re-Entry Program

April 2020	90 Days	180 Days	1 year	2 years
All Re-arrests	22.24%	38.59%	54.26%	65.07%
Mentor Program	2%	2%	17%	45%
Re-Entry Program	26%	42%	56%	61%



### Pretrial Services Program (PSP) Monthly ADP: April 2018 - present



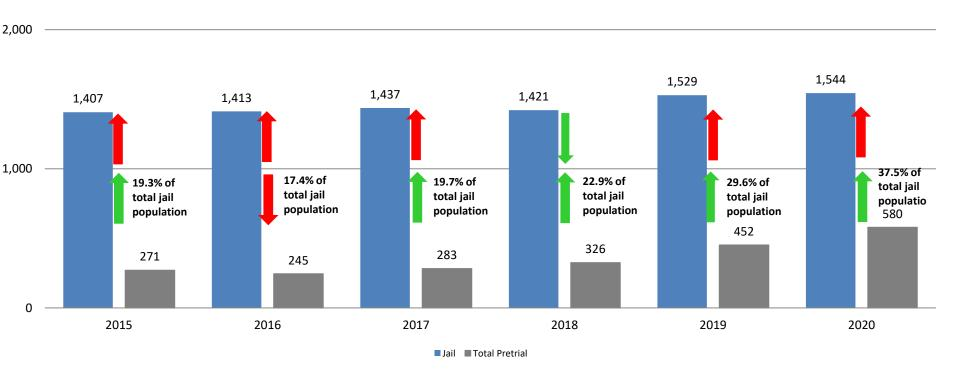
April	2018 ADP	2019 ADP	2020 ADP	2018 YTD Avg.	2019 YTD Avg.	2020 YTD Avg.
Muni. Court	29	11	3	30	16	4
Dist. Court	272	409	651	274	378	576
Total	301	420	654	305	396	580



(data obtained from Pretrial Services)

### **Correlation: Total & PSP**

#### Total Annual ADP: 2015 - present

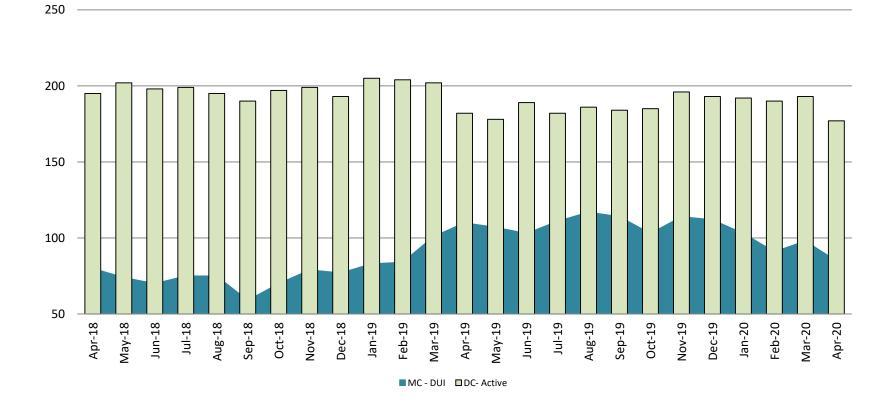




Arrows represent the overall increase/decrease of the population from year to year Jail includes individuals in booking, detention, work release and out-of county (combined) (data obtained from detention facility & Pretrial Services)

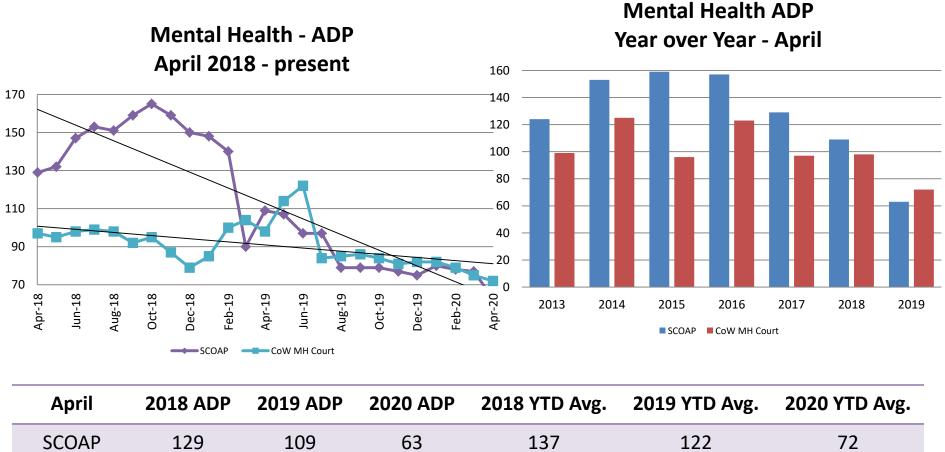
#### **Diversion - Active Caseload**

April 2018 - present



April	2018	2019	2020	2018 YTD Avg.	2019 YTD Avg.	2020 YTD Avg.
Muni. Court- DUI	80	110	85	78	95	94
Dist. Court- Active	195	182	177	199	198	188



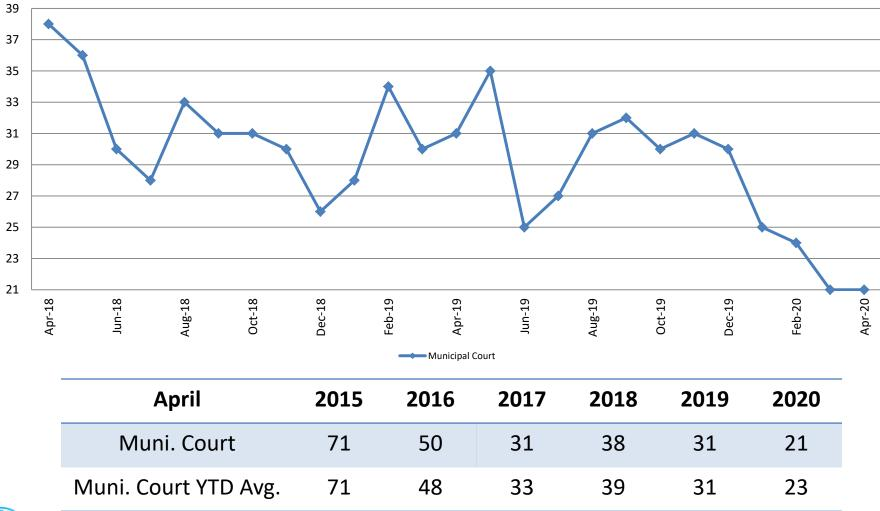


SCOAP	129	109	63	137	122	72
MH Court	97	98	75	101	97	77



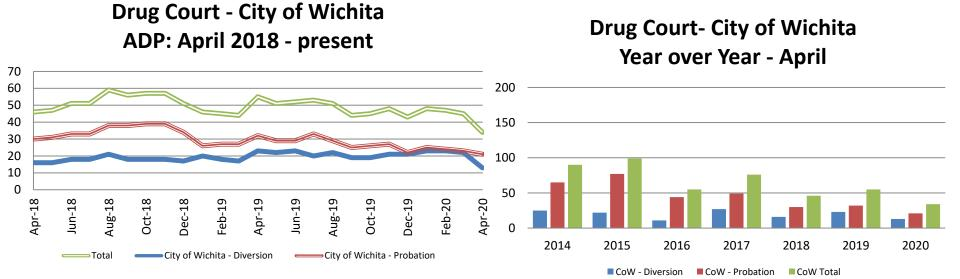
(data obtained from COMCARE)

#### Day Reporting - Active Caseload April 2018 - present





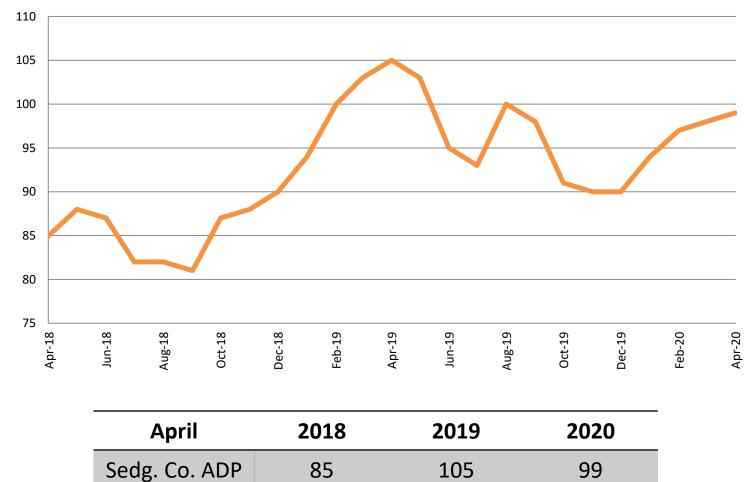
Sedgwick County... working for you



April	2018	2019	2020
Diversion	16	23	13
Probation	30	32	21
Total	46	55	34



#### Drug Court - Sedgwick County ADP: April 2018 - present



101

84



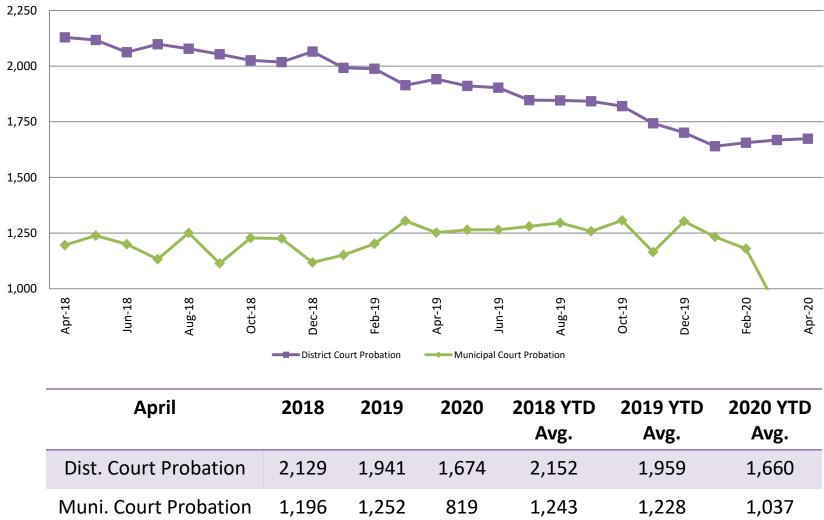
Sedgwick County...

working for you

YTD Avg.

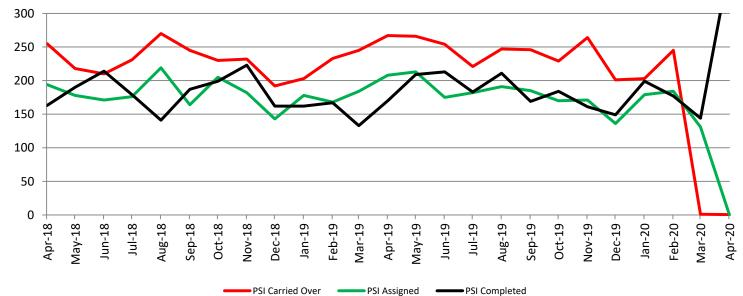
97

#### Probation - Active Caseloads April 2018 - present





#### District Court Probation: Pre-Sentence Investigation April 2018 - present

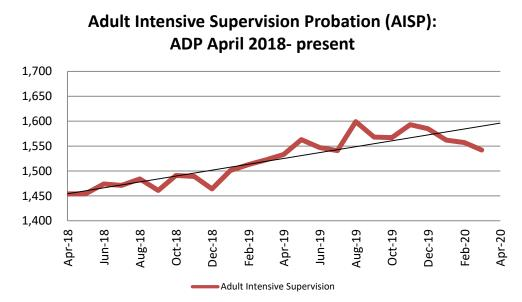


April	2018	2019	2020
Carried Over	255	267	1
Assigned	194	208	1
Completed	190	209	0



Sedgwick County... working for you

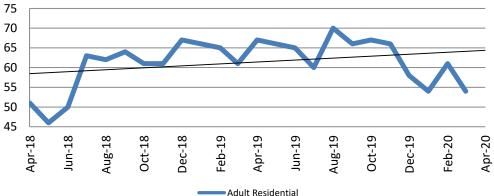
### **Community Corrections**



Year	April	April YTD Avg.
2018	1,454	1,470
2019	1,533	1,517
2020	ND	ND

Adult Residential: ADP April 2018 - present





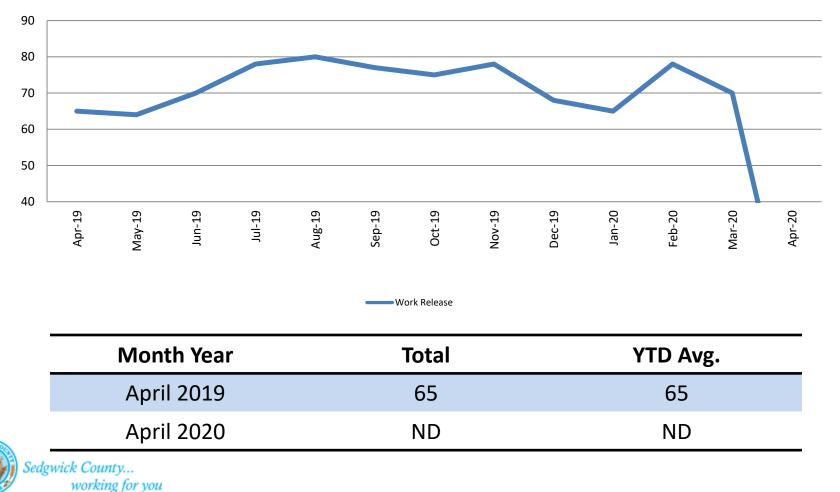


Sedgwick County... working for you

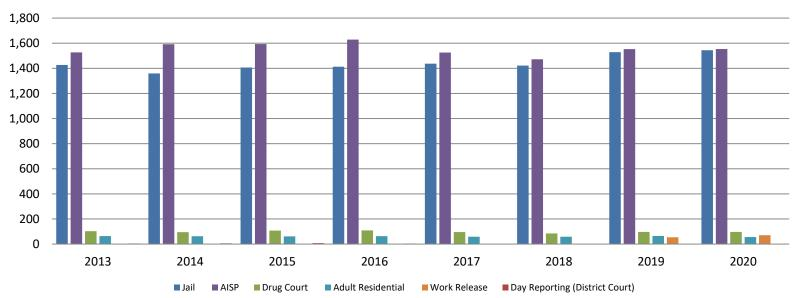
(data obtained from SG CO Division of Corrections)

### **Community Corrections**

Work Release: ADP April 2019 - present



# **Correlation: Total & Sedgwick County Programs (Adult)**



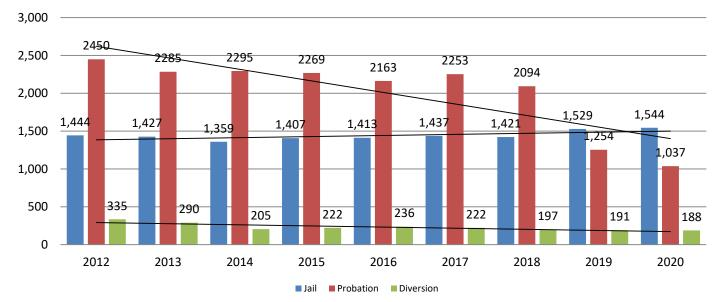
Total Annual ADP 2013 - present

	2018	2019	2020
Jail	1,421	1,529	1,544
AISP	1,472	1,553	1,554
Drug Court	85	97	97
Adult Residential	59	65	56
Work Release	55	71	71
Day Reporting (DC)	0	0	0

Sedgwick County... working for you

Jail includes individuals in booking, detention, work release and out-of county (combined) (data obtained from detention facility, SG Dept. of Corrections, Pretrial Services, & CoW)

### **Correlation: Total & District Court Programs**



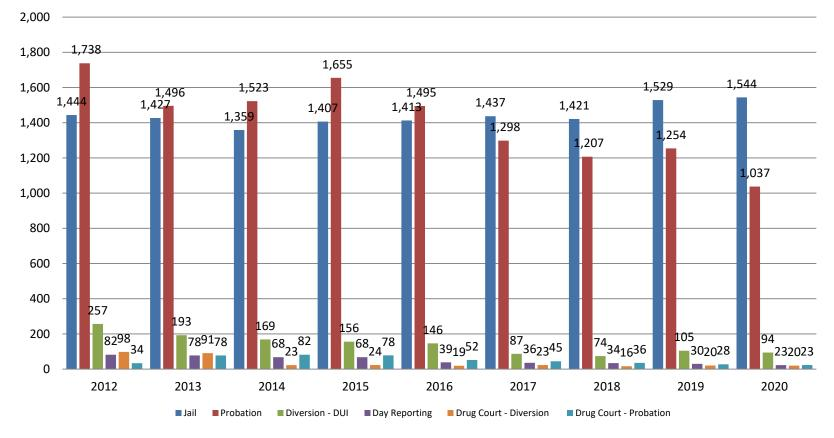
#### Total Annual ADP: 2012 - present



## Correlation: Total & City of Wichita /

### **Municipal Court Programs**

#### Total Annual ADP: 2012 - present

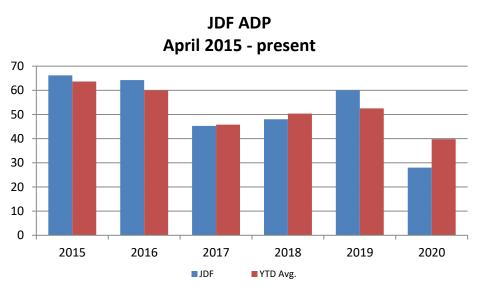




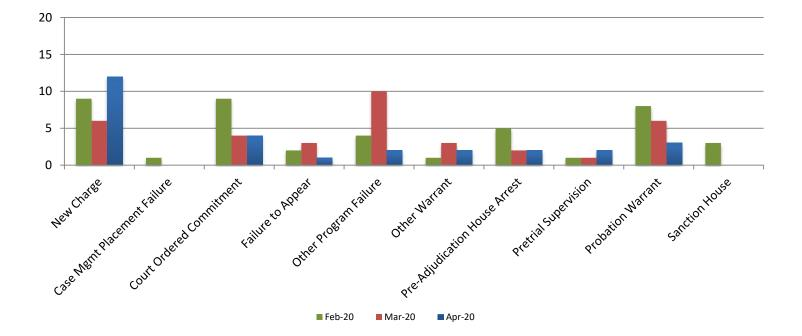
JIAC Intakes	<u>Juvenile</u>	Year	April	April YTD Avg.
April 2015 - present		2015	233	233
300		2016	254	245
200 —		2017	155	159
		2018	159	156
50		2019	165	152
0 2015 2016 2017 2018 2019	2020	2020	76	124
JIAC YTD Avg				

Year	April	April YTD Avg.
2015	66	64
2016	64	60
2017	45	46
2018	48	50
2019	60	53
2020	28	40
Sedgwick (	County	

working for you



### **Reason for JDF Admits**



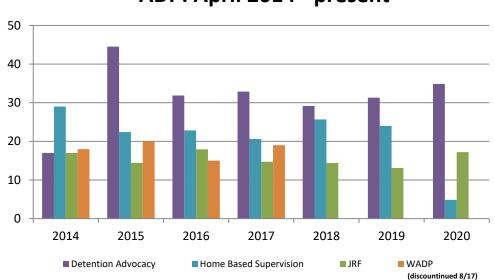


### **Reason for JDF Admits**

Reason	April 2019	April 2020
New Charges	10	12
Case Management Placement Failures	0	4
Court Ordered Commitment	4	4
Failure to Appear	8	1
Other Program Failure	6	2
Other Warrant	1	2
Pre-Adjudication House Arrest	8	2
Pretrial Supervision	0	2
Probation Warrant	15	3
Sanction House	8	0



### **Juvenile Detention Alternatives**





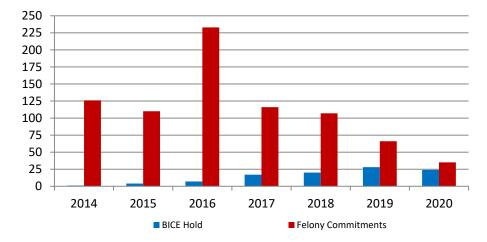


# **Juvenile Detention Services**

April ADP	2017	2018	2019	2020
Juvenile Detention Facility	45	48	60	28
Juvenile Residential Facility	15	14	13	17
Home Based Supervision	21	26	24	5
Detention Advocacy Case Management Services	33	29	31	35
Weekend Alternative Detention Program (total)	19	0	N/A	N/A
April YTD AVERAGE	2017	2018	2019	2020
April YTD AVERAGE Juvenile Detention Facility	<b>2017</b> 46	<b>2018</b> 50	<b>2019</b> 53	<b>2020</b> 40
•	_			
Juvenile Detention Facility	46	50	53	40
Juvenile Detention Facility Juvenile Residential Facility	46 14	50 13	53 13	40 18



### Monthly Jail Snapshot: January 31, 2020

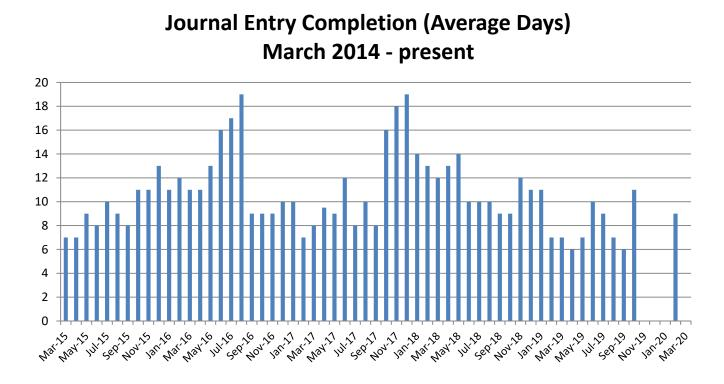


#### **Snapshots April 2014 - present**

BICE Hold	2014	2015	2016	2017	2018	2019	2020
April	1	4	7	17	20	28	24
Felony Commitments	2014	2015	2016	2017	2018	2019	2020
April	126	110	233	116	107	66	35



Sedgwick County... working for you



March	2015	2016	2017	2018	2019	2020
Avg. Days	7	11	9.5	13	6	ND
YTD Avg.	8	11	9	13	7.75	ND



Sedgwick County... working for you