Criminal Justice Coordinating Council

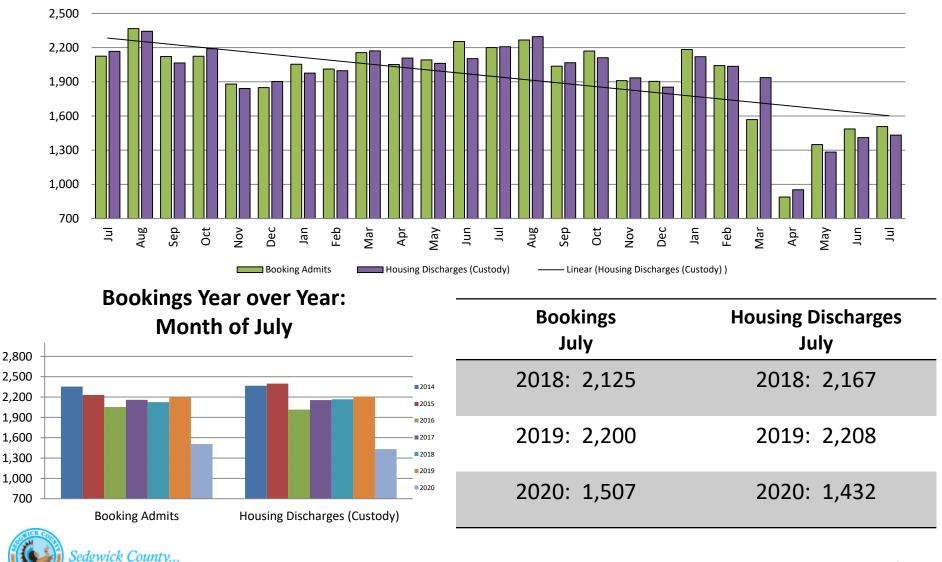
Population Report & Program Trends

August 2020



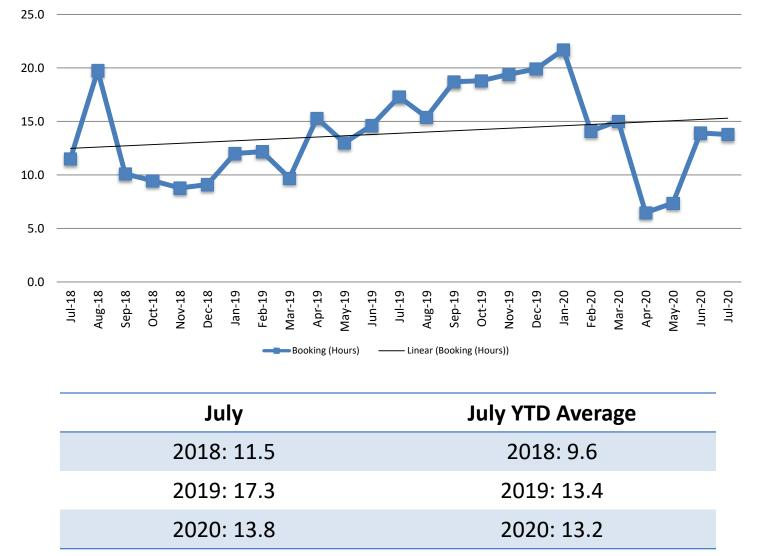
Detention Facility

Booking Admits & Housing Discharges from Custody July 2018 - present



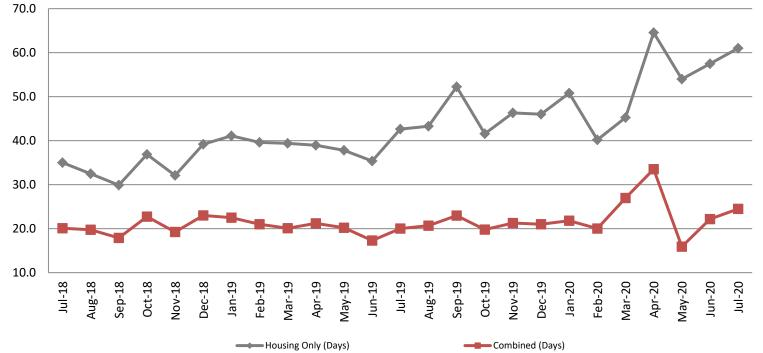
working for you

Average Length of Stay: Booking (Hours) July 2018 - present





Average Length of Stay: Housing & Combined (Days) July 2018 - present

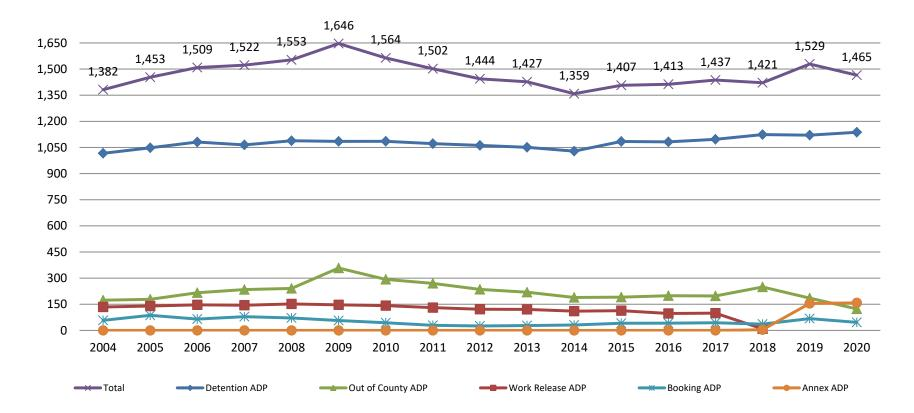


Month Year	Housing Only	Housing YTD AVG	Combined Days	Combined YTD AVG
July 2018	35.0	35.1	20.1	21.3
July 2019	42.6	39.3	20.0	20.3
July 2020	61.0	53.3	24.5	23.6



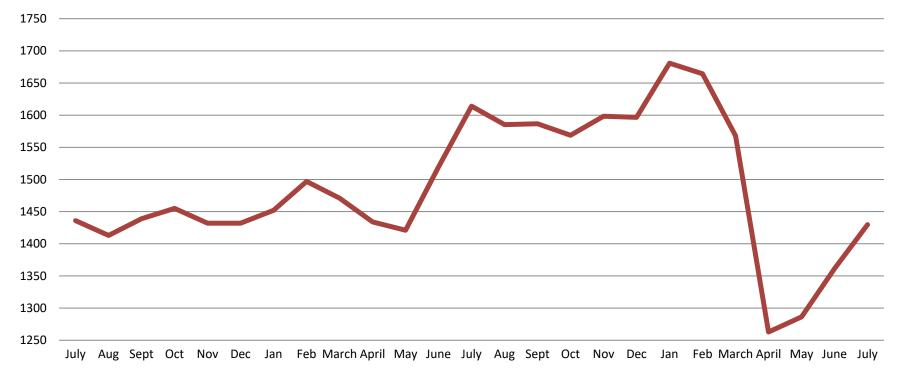
Jail: Annual Average Daily Population (ADP)

TRENDS: Booking, Detention, Work Release, & Out of County Annual ADP: 2004 - present



Sedgwick County... working for you

TOTAL MONTHLY ADP: JAIL (Booking, Detention Facility, Annex, & Out of County) July 2018 - present



July 2018	July 2019	July 2020
1,436	1,614	1,430

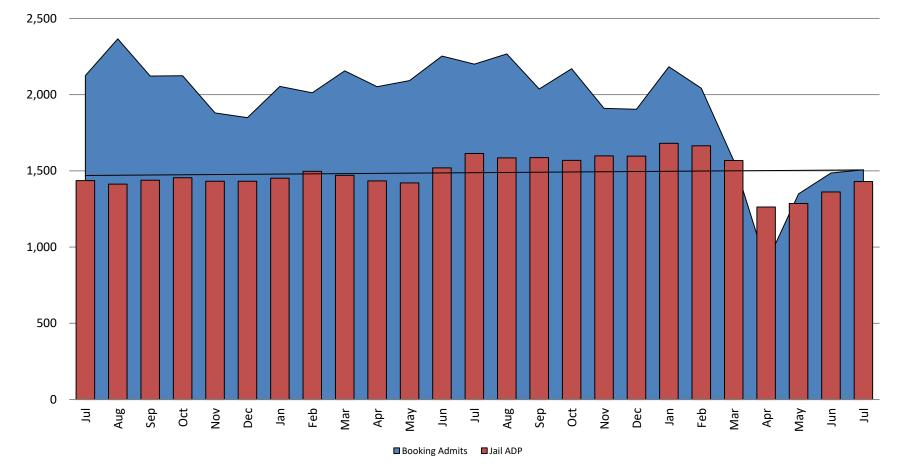


working for you

*Beginning January 2018, Work Release program began transfer to Division of Corrections 6

This slide shows total monthly ADP for individuals in booking, detention, work release, jail annex, and out-of county (combined) (data obtained from detention facility)

Booking Admits & Total Monthly ADP (Jail): July 2018 - present

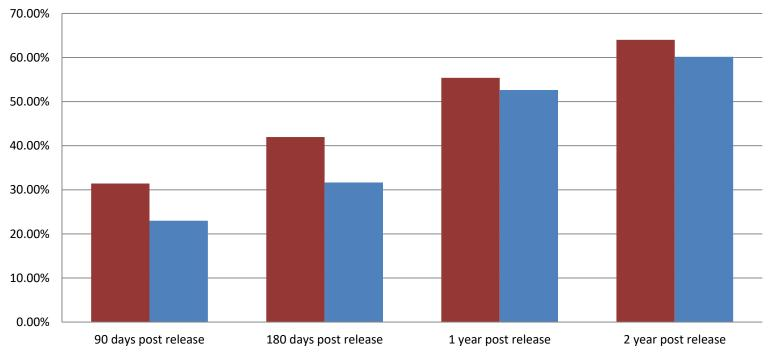




Jail includes individuals in booking, detention, work release and out-of county (combined) (data obtained from detention facility)

7

Percent of released inmates rearrested July

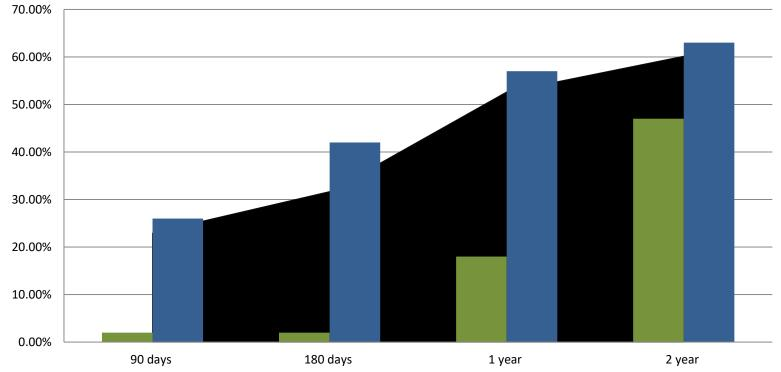


■ Jul-19 ■ Jul-20

Month Year	90 Days	180 Days	1 Year	2 Years
July 2019	31.42%	41.97%	55.40%	64.01%
July 2020	22.99%	31.67%	52.63%	60.15%



Recividism by Programs July 2020

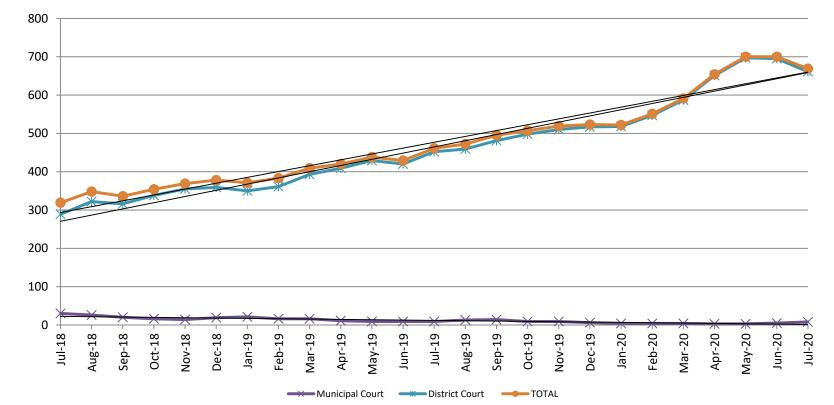


■ All Re-arrest ■ Mentor Program ■ Re-Entry Program

July 2020	90 Days	180 Days	1 year	2 years
All Re-arrests	22.99%	31.67%	52.63%	60.15%
Mentor Program	2%	2%	18%	47%
Re-Entry Program	26%	42%	57%	63%



Pretrial Services Program (PSP) Monthly ADP: July 2018 - present



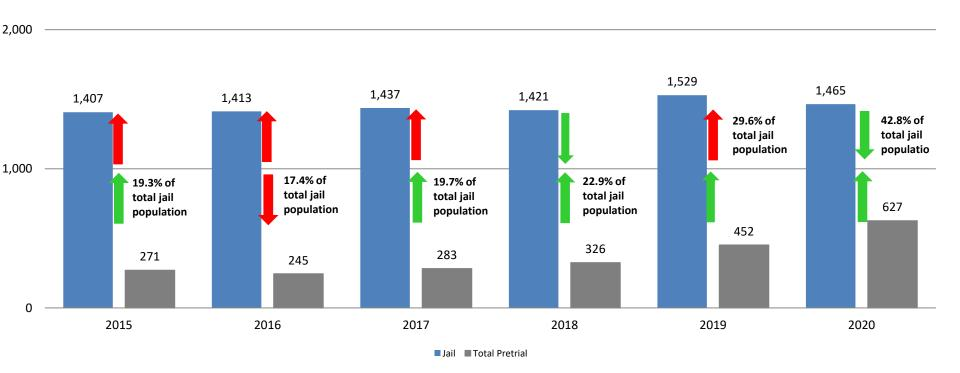
July	2018 ADP	2019 ADP	2020 ADP	2018 YTD Avg.	2019 YTD Avg.	2020 YTD Avg.
Muni. Court	30	9	8	28	13	4
Dist. Court	289	452	661	275	402	622
Total	319	461	669	303	416	627



Sedgwick County... working for you

Correlation: Total & PSP

Total Annual ADP: 2015 - present

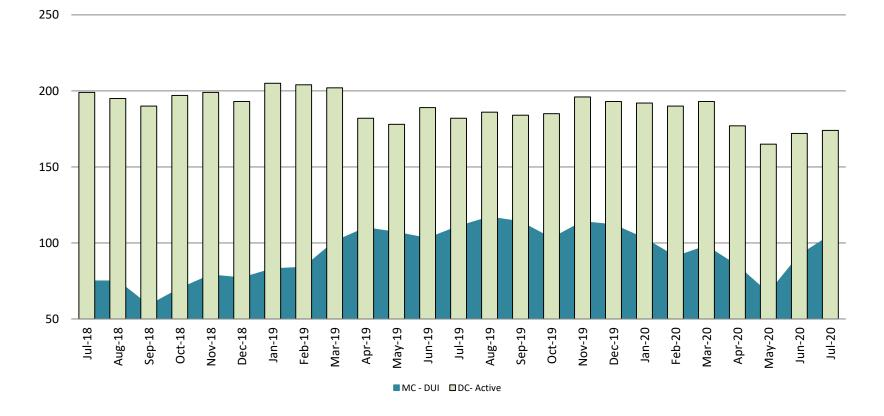




Arrows represent the overall increase/decrease of the population from year to year Jail includes individuals in booking, detention, work release and out-of county (combined) (data obtained from detention facility & Pretrial Services)

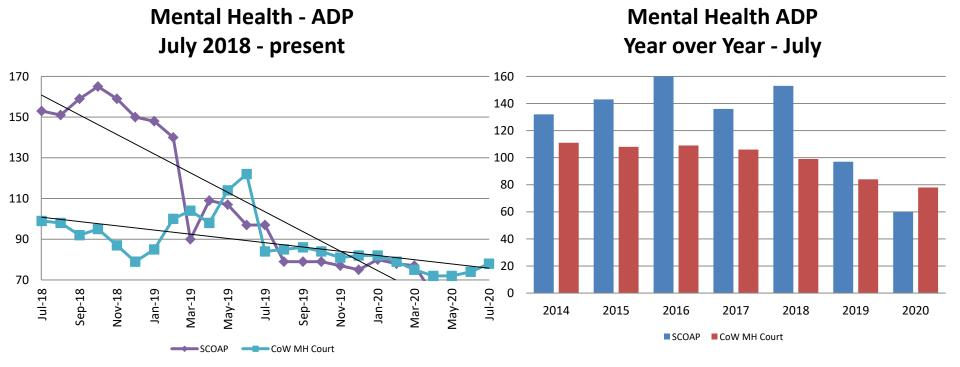
Diversion - Active Caseload

July 2018 - present



July	2018	2019	2020	2018 YTD Avg.	2019 YTD Avg.	2020 YTD Avg.
Muni. Court- DUI	75	111	105	76	100	92
Dist. Court- Active	199	182	174	199	192	180



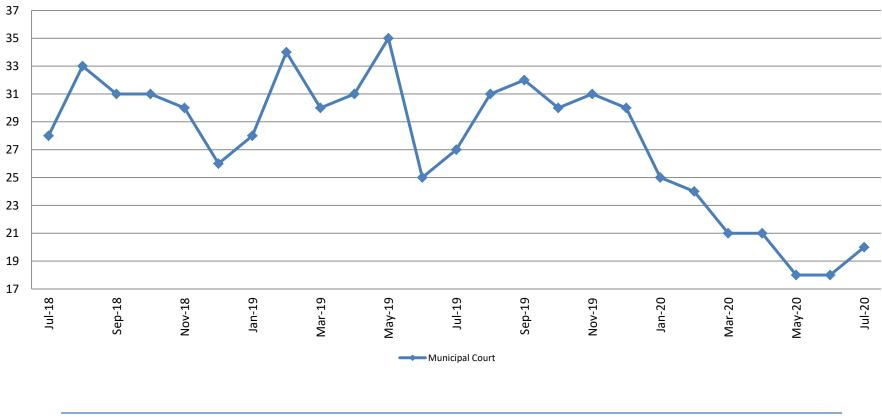


July	2018 ADP	2019 ADP	2020 ADP	2018 YTD Avg.	2019 YTD Avg.	2020 YTD Avg.
SCOAP	153	97	60	140	113	67
MH Court	99	84	78	100	101	76



(data obtained from COMCARE)

Day Reporting - Active Caseload July 2018 - present



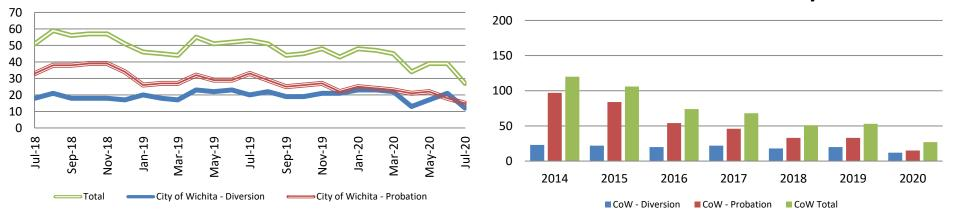
July	2015	2016	2017	2018	2019	2020
Muni. Court	68	40	45	28	27	20
Muni. Court YTD Avg.	72	46	35	35	30	21



Sedgwick County... working for you

Drug Court - City of Wichita ADP: July 2018 - present

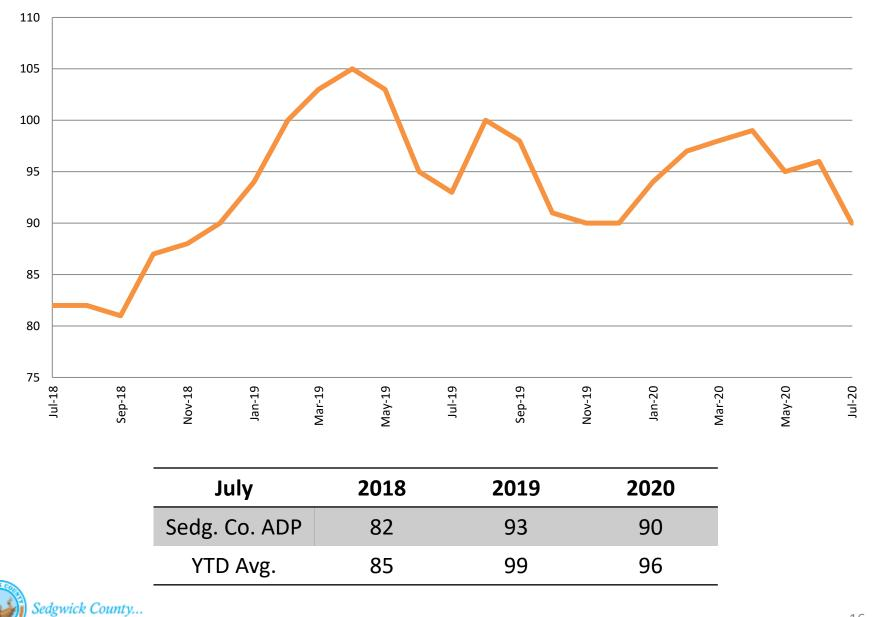
Drug Court- City of Wichita Year over Year - July



July	2018	2019	2020
Diversion	18	20	12
Probation	33	33	15
Total	51	53	27

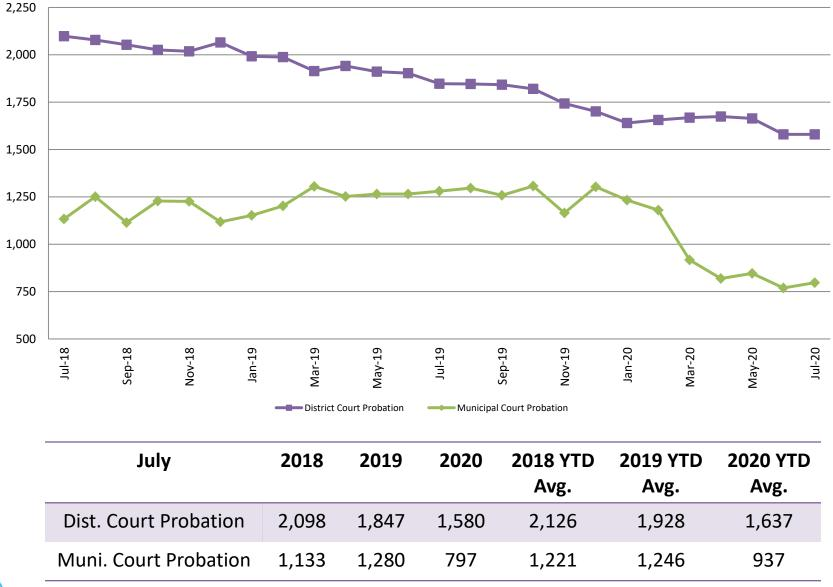


Drug Court - Sedgwick County ADP: July 2018 - present



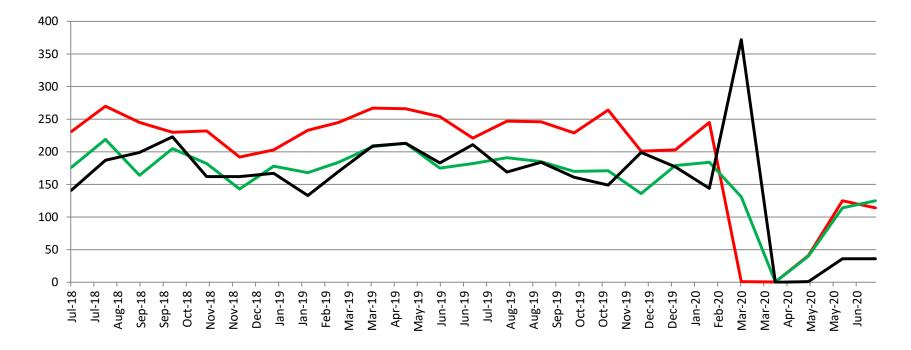
working for you

Probation - Active Caseloads July 2018 - present



Sedgwick County...

District Court Probation: Pre-Sentence Investigation July 2018 - present



July	2018	2019	2020
Carried Over	231	221	114
Assigned	176	182	125
Completed	141	211	36

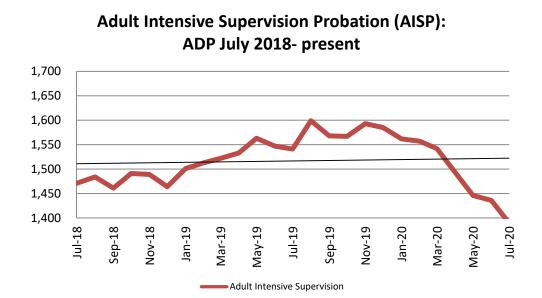
PSI Assigned

PSI Completed

PSI Carried Over



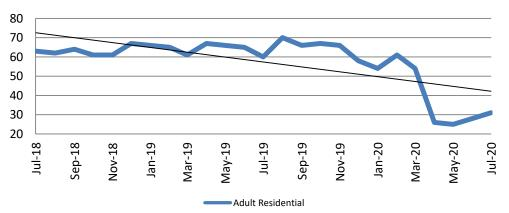
Community Corrections



Year	July	July YTD Avg.
2018	1,471	1,468
2019	1,541	1,531
2020	1,390	1,489

Year July July YTD Avg. 2018 63 56 60 2019 64 2020 31 40

Adult Residential: ADP July 2018 - present

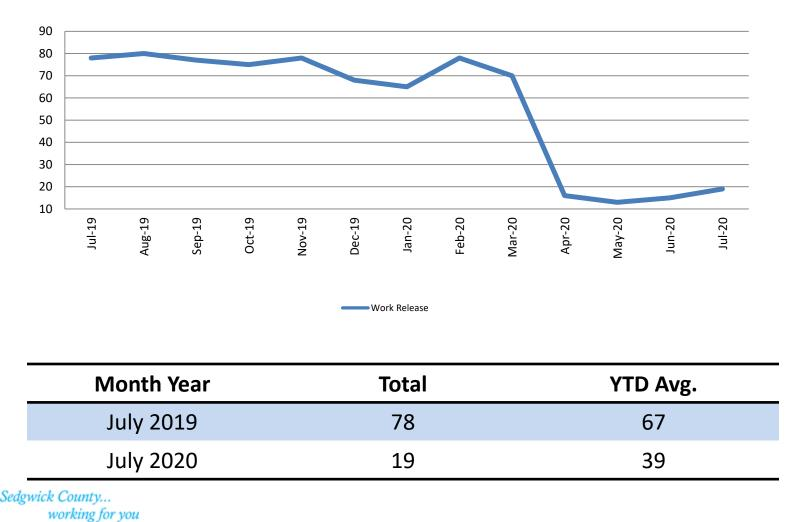


Sedgwick County...

(data obtained from SG CO Division of Corrections)

Community Corrections

Work Release: ADP July 2019 - present



(data obtained from SG CO Division of Corrections)

Correlation: Total & Sedgwick County Programs (Adult)

1,800 1,600 1,400 1,200 1,000 800 600 400 200 0 2013 2014 2015 2016 2017 2018 2019 2020 Work Release Day Reporting (District Court) 🔳 Jail AISP Drug Court Adult Residential

Total Annual ADP 2013 - prese	ent
-------------------------------	-----

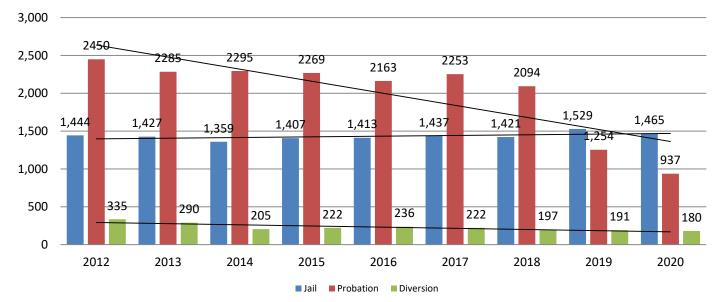
	2018	2019	2020
Jail	1,421	1,529	1,465
AISP	1,472	1,553	1,489
Drug Court	85	97	96
Adult Residential	59	65	40
Work Release	55	71	39
Day Reporting (DC)	0	0	0

Sedgw

Sedgwick County... working for you

Jail includes individuals in booking, detention, work release and out-of county (combined) (data obtained from detention facility, SG Dept. of Corrections, Pretrial Services, & CoW)

Correlation: Total & District Court Programs

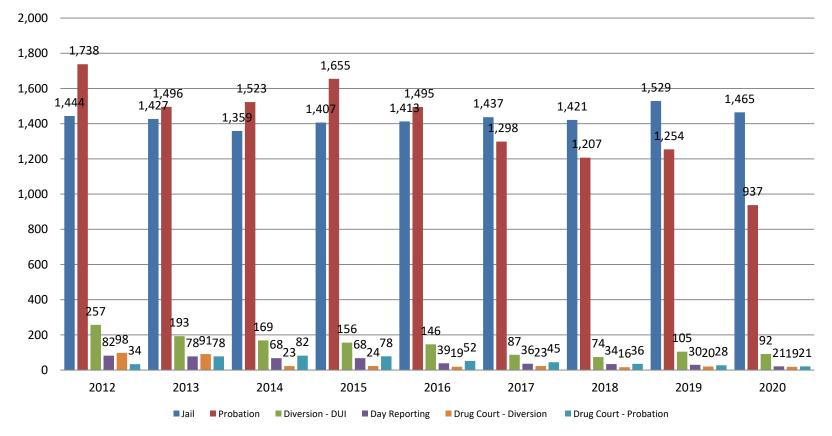


Total Annual ADP: 2012 - present



<u>Correlation: Total & City of Wichita /</u> <u>Municipal Court Programs</u>

Total Annual ADP: 2012 - present

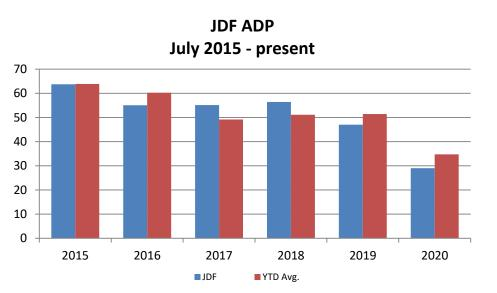




<u>Juvenile</u>	Year	July
JIAC Intakes July 2015 - present	2015	225
300	2016	182
200	2017	115
	2018	139
50	2019	134
0 2015 2016 2017 2018 2019 2020	2020	88
JIAC YTD Avg		

Year	July	July YTD Avg.
2015	64	64
2016	55	60
2017	55	49
2018	56	51
2019	47	51
2020	29	35
Sedgwick (County	

working for you

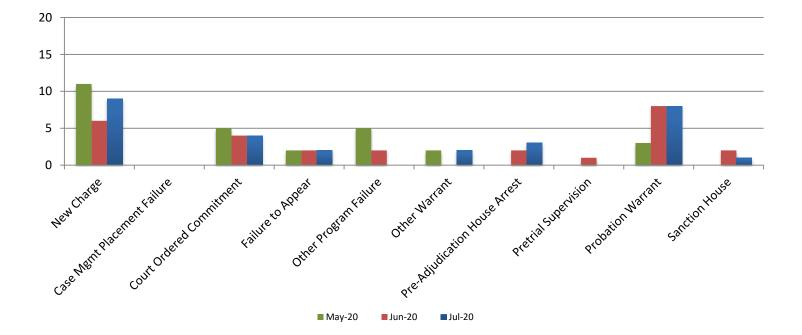


(data obtained from SG CO Division of Corrections)

July

YTD Avg.

Reason for JDF Admits





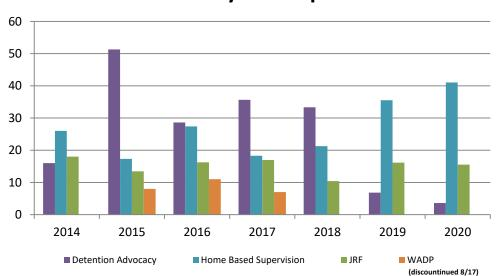
(data obtained from SG CO Division of Corrections)

Reason for JDF Admits

Reason	July 2019	July 2020
New Charges	11	9
Case Management Placement Failures	0	0
Court Ordered Commitment	4	4
Failure to Appear	8	2
Other Program Failure	5	0
Other Warrant	3	2
Pre-Adjudication House Arrest	4	3
Pretrial Supervision	4	0
Probation Warrant	6	8
Sanction House	2	1



Juvenile Detention Alternatives



ADP: July 2014 - present

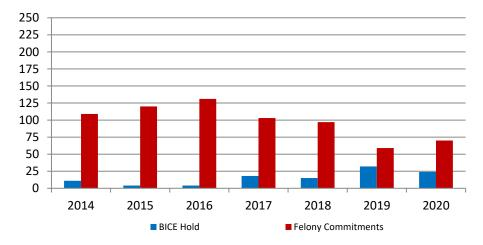


Juvenile Detention Services

July ADP	2017	2018	2019	2020
Juvenile Detention Facility	55	56	47	29
Juvenile Residential Facility	17	10	16	16
Home Based Supervision	18	21	36	41
Detention Advocacy Case Management Services	36	33	7	4
Weekend Alternative Detention Program (total)	7	0	N/A	N/A
July YTD AVERAGE	2017	2018	2019	2020
July YTD AVERAGE Juvenile Detention Facility	2017 49	2018 51	2019 51	2020 35
•				
Juvenile Detention Facility	49	51	51	35
Juvenile Detention Facility Juvenile Residential Facility	49 15	51 12	51 14	35 17



Monthly Jail Snapshot: June 30, 2020



Snapshots July 2014 - present

BICE Hold	2014	2015	2016	2017	2018	2019	2020
July	11	4	4	18	15	32	24
Felony Commitments	2014	2015	2016	2017	2018	2019	2020
July	109	120	131	103	97	59	70



Sedgwick County... working for you

Journal Entry Completion (Average Days) June 2015 - present

June	2015	2016	2017	2018	2019	2020
Avg. Days	8	16	12	10	10	7
YTD Avg.	8	12	9	13	8	8

