# **Criminal Justice Coordinating Council**

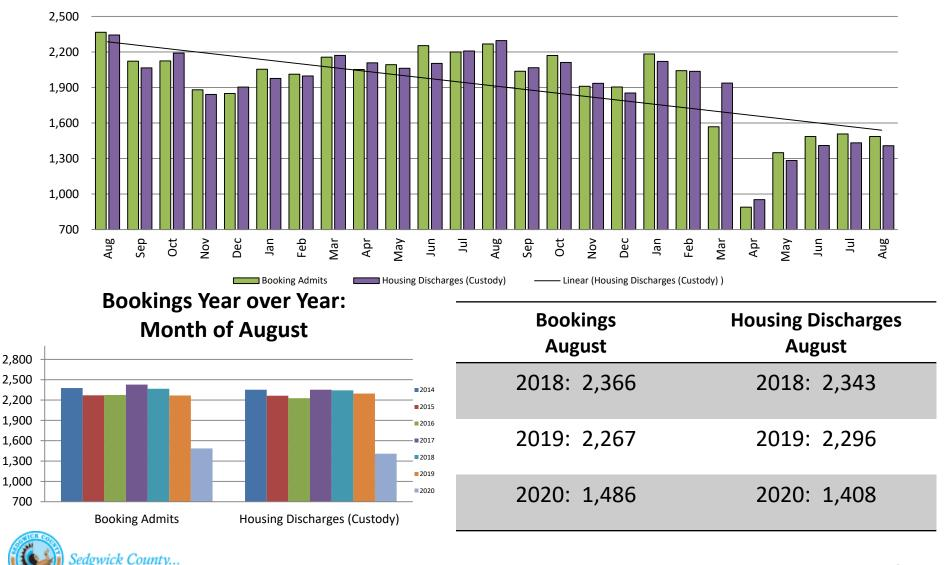
# Population Report & Program Trends

September 2020



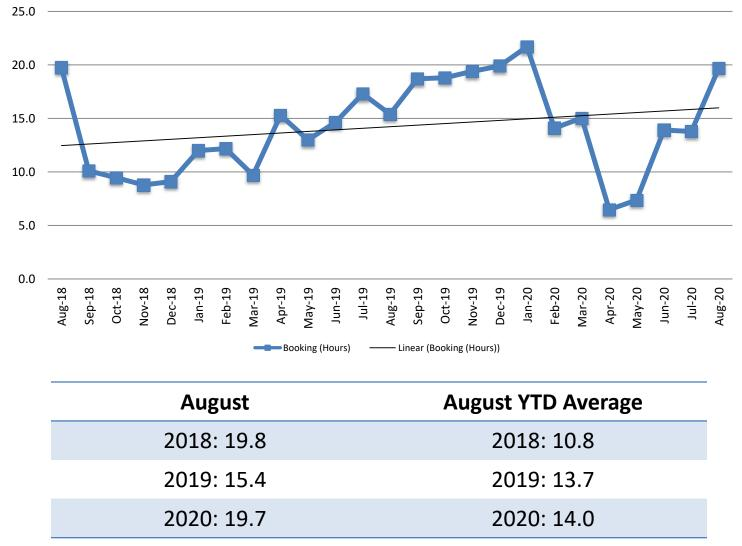
### **Detention Facility**

#### Booking Admits & Housing Discharges from Custody August 2018 - present



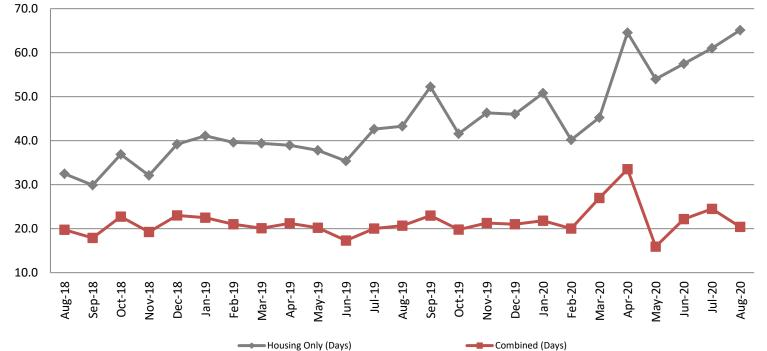
working for you

#### Average Length of Stay: Booking (Hours) August 2018 - present





#### Average Length of Stay: Housing & Combined (Days) August 2018 - present

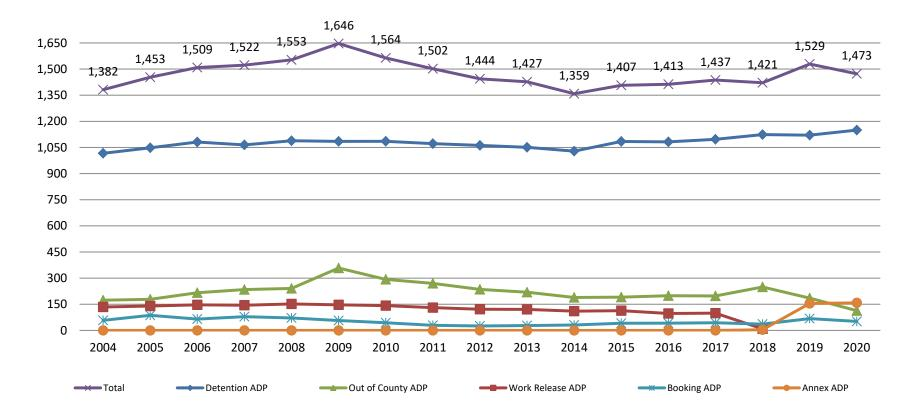


Month Year	Housing Only	Housing YTD AVG	Combined Days	Combined YTD AVG
August 2018	32.5	34.8	19.8	21.1
August 2019	43.3	39.8	20.7	20.4
August 2020	65.1	54.8	20.4	23.2



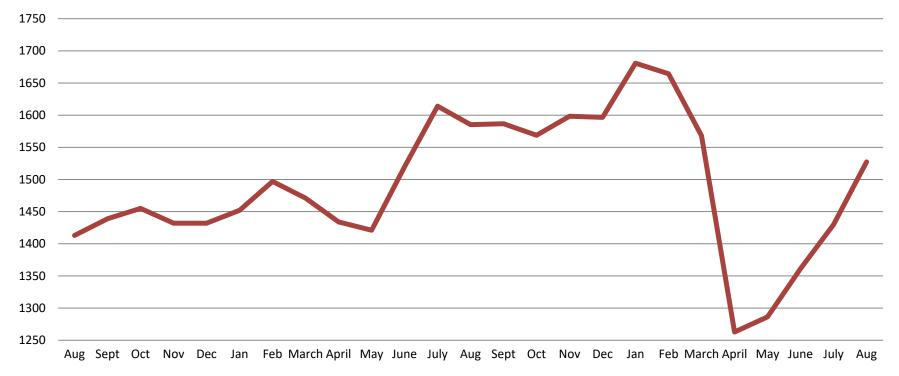
# Jail: Annual Average Daily Population (ADP)

TRENDS: Booking, Detention, Work Release, & Out of County Annual ADP: 2004 - present



Sedgwick County... working for you

#### TOTAL MONTHLY ADP: JAIL (Booking, Detention Facility, Annex, & Out of County) August 2018 - present



August 2018	August 2019	August 2020
1,413	1,585	1,527

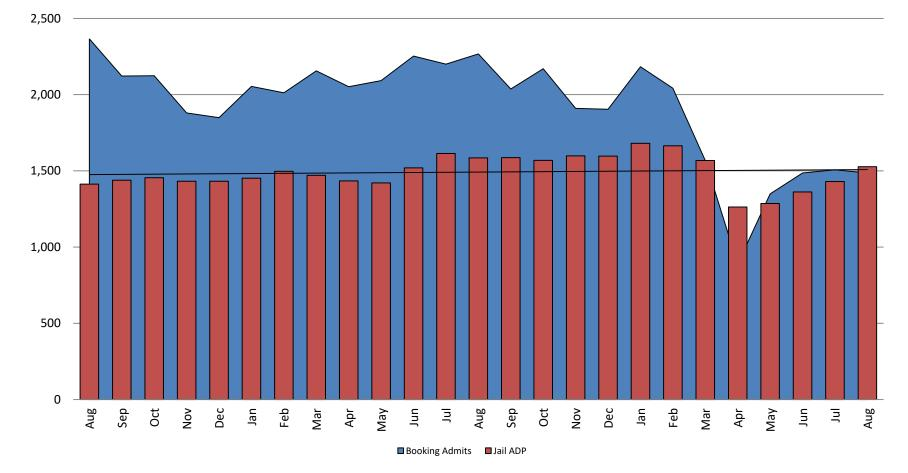


working for you

\*Beginning January 2018, Work Release program began transfer to Division of Corrections 6

This slide shows total monthly ADP for individuals in booking, detention, work release, jail annex, and out-of county (combined) (data obtained from detention facility)

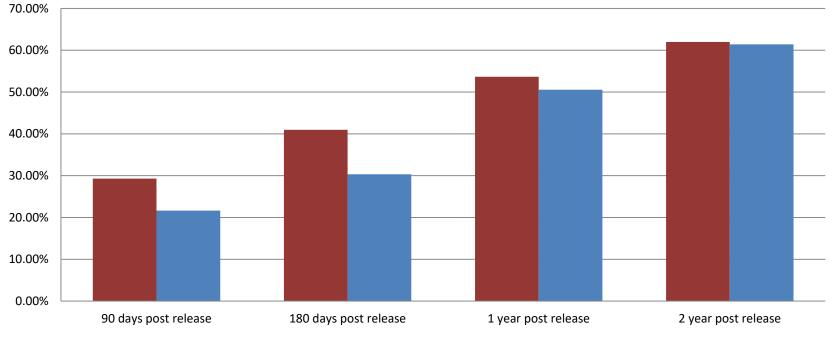
Booking Admits & Total Monthly ADP (Jail): August 2018 - present





7

#### Percent of released inmates rearrested August



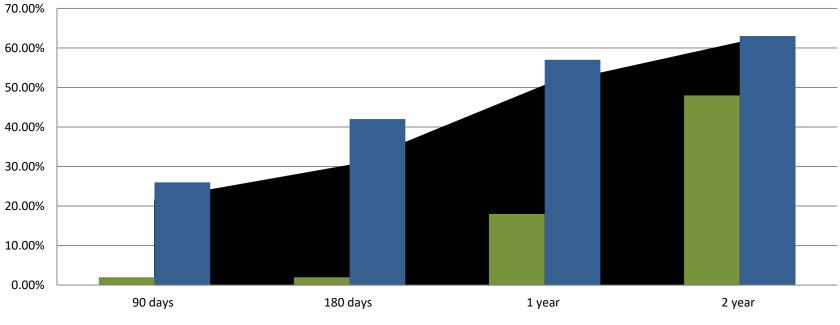
Aug-19 Aug-20

Month Year	90 Days	180 Days	1 Year	2 Years
August 2019	29.30%	40.97%	53.65%	61.97%
August 2020	21.64%	30.33%	50.54%	61.41%



Sedgwick County... working for you

#### Recividism by Programs August 2020

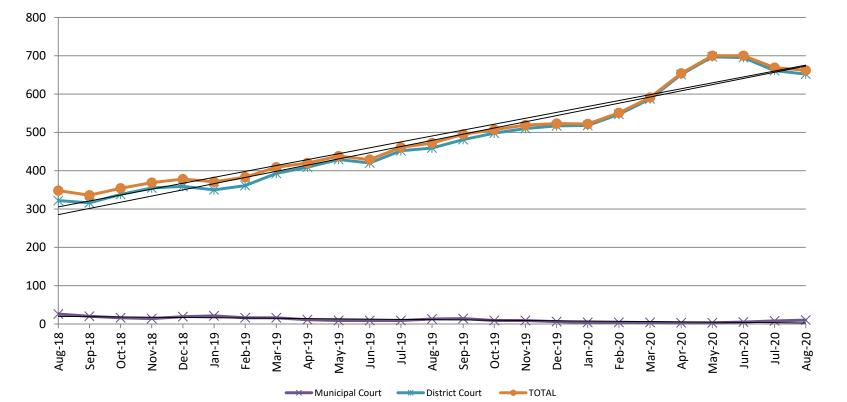


■ All Re-arrest ■ Mentor Program ■ Re-Entry Program

August 2020	90 Days	180 Days	1 year	2 years
All Re-arrests	21.64%	30.33%	50.54%	61.41%
Mentor Program	2%	2%	18%	48%
Re-Entry Program	26%	42%	57%	63%



#### Pretrial Services Program (PSP) Monthly ADP: August 2018 - present

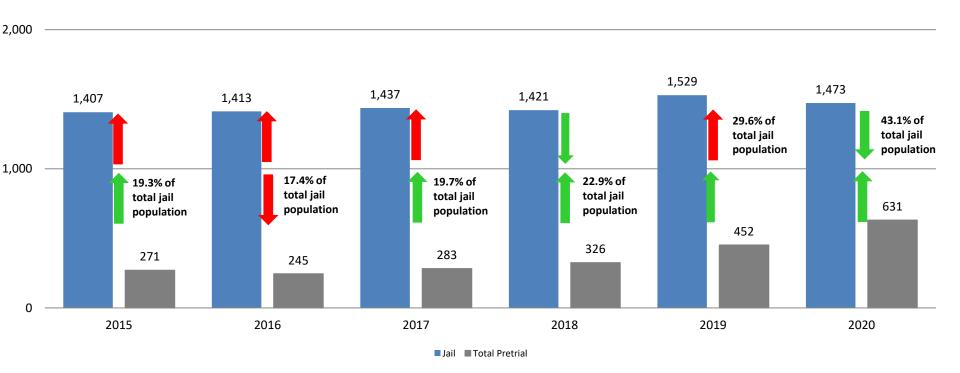


August	2018 ADP	2019 ADP	2020 ADP	2018 YTD Avg.	2019 YTD Avg.	2020 YTD Avg.
Muni. Court	26	13	10	28	13	5
Dist. Court	322	459	652	281	409	626
Total	348	472	662	309	423	631



### **Correlation: Total & PSP**

#### Total Annual ADP: 2015 - present

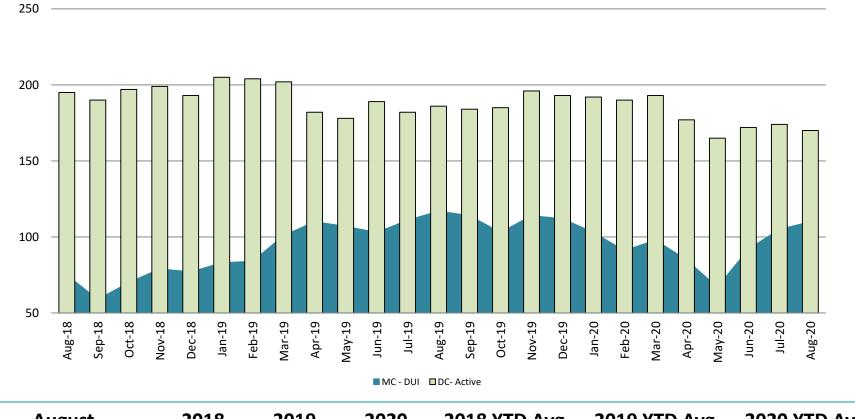




Arrows represent the overall increase/decrease of the population from year to year Jail includes individuals in booking, detention, work release and out-of county (combined) (data obtained from detention facility & Pretrial Services)

#### **Diversion - Active Caseload**

August 2018 - present

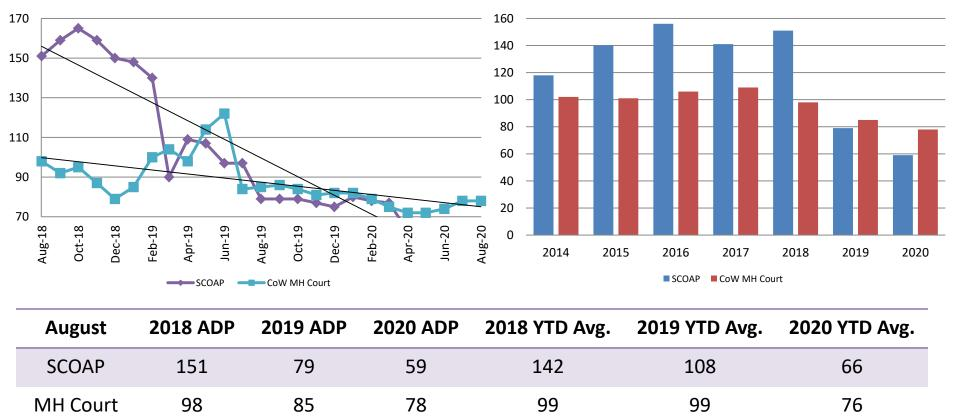


August	2018	2019	2020	2018 YTD Avg.	2019 YTD Avg.	2020 YTD Avg.
Muni. Court- DUI	75	117	110	76	102	94
Dist. Court- Active	195	186	170	199	191	179



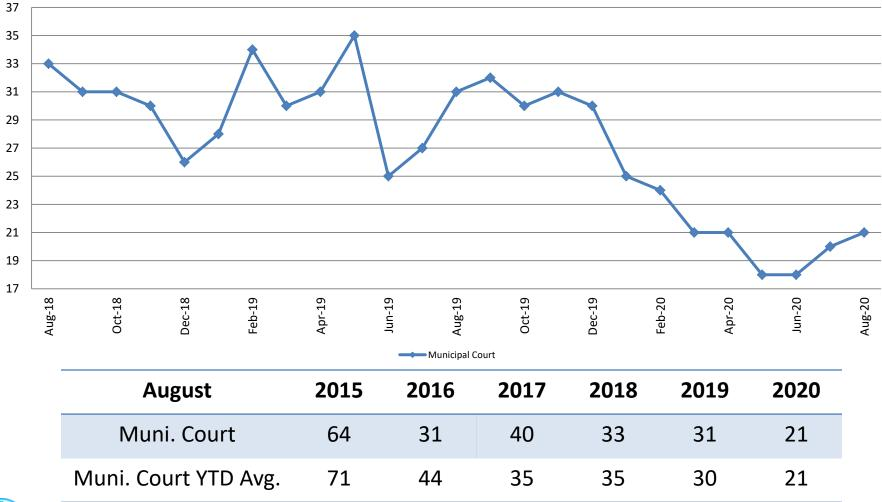


#### Mental Health ADP Year over Year - August



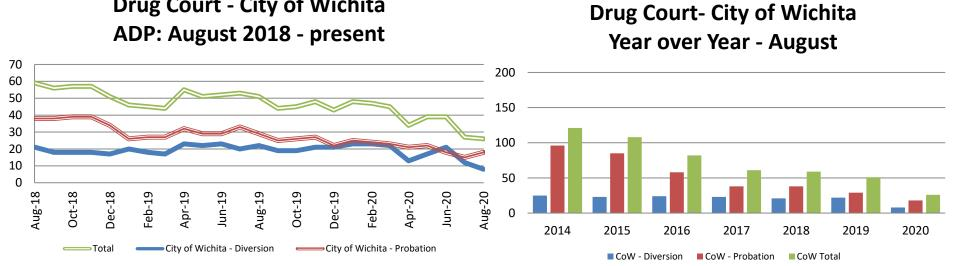


#### Day Reporting - Active Caseload August 2018 - present





Sedgwick County... working for you

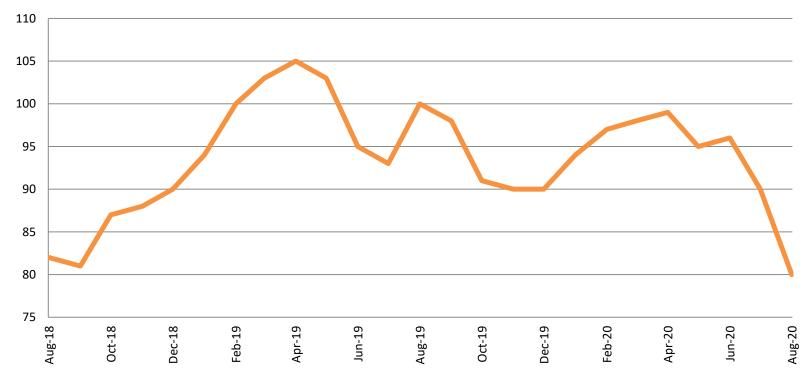


August	2018	2019	2020
Diversion	21	22	8
Probation	38	29	18
Total	59	51	26



**Drug Court - City of Wichita** 

#### Drug Court - Sedgwick County ADP: August 2018 - present



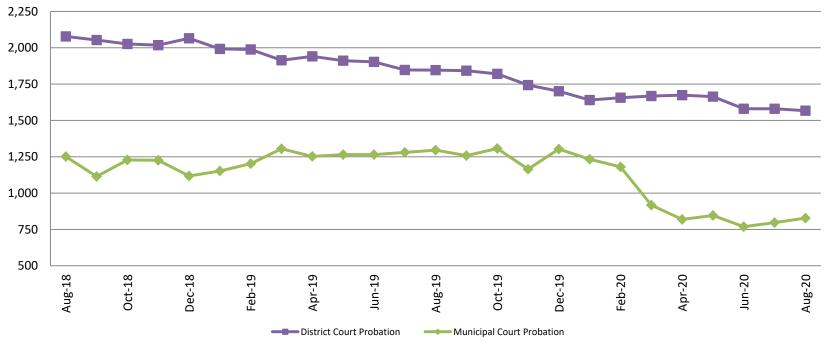
August	2018	2019	2020
Sedg. Co. ADP	82	100	80
YTD Avg.	84	99	94



Sedgwick County...

working for you

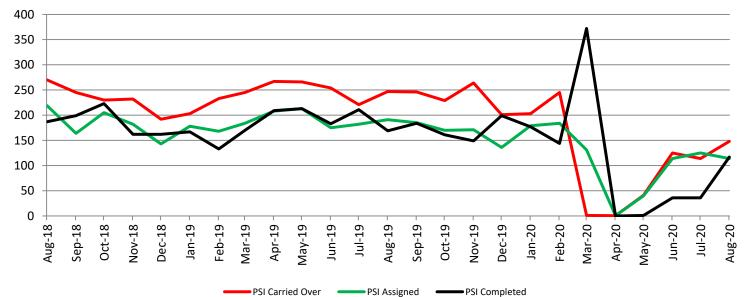
#### Probation - Active Caseloads August 2018 - present



August	2018	2019	2020	2018 YTD Avg.	2019 YTD Avg.	2020 YTD Avg.
Dist. Court Probation	2,078	1,846	1,567	2,120	1,918	1,629
Muni. Court Probation	1,251	1,296	828	1,225	1,252	924



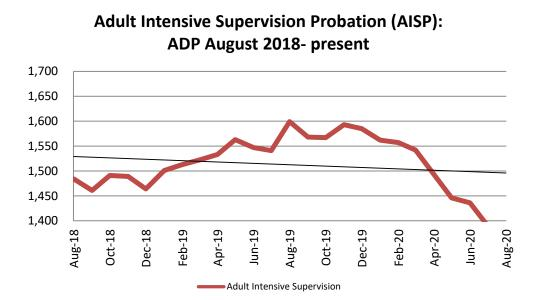
#### District Court Probation: Pre-Sentence Investigation August 2018 - present



August	2018	2019	2020
Carried Over	270	247	148
Assigned	219	191	114
Completed	187	169	117

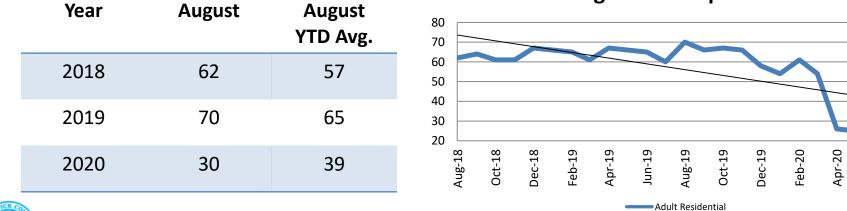


### **Community Corrections**



Year	August	August YTD Avg.
2018	1,484	1,470
2019	1,599	1,540
2020	1,366	1,474

Adult Residential: ADP August 2018 - present





Sedgwick County... working for you

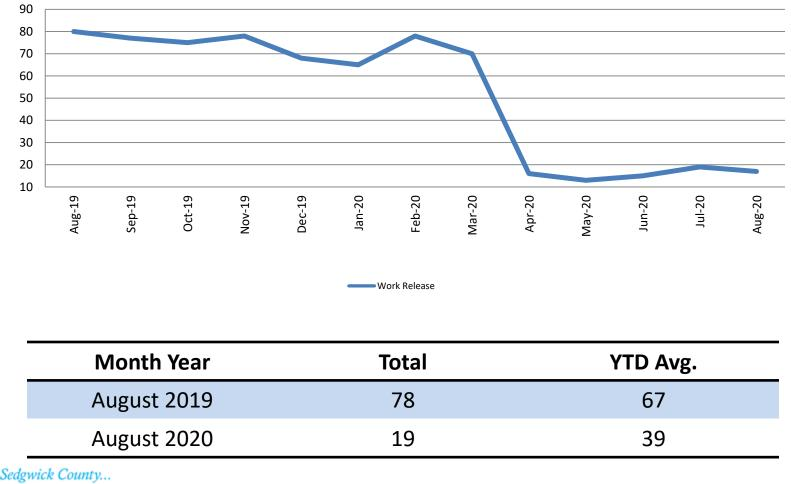
(data obtained from SG CO Division of Corrections)

Jun-20

Aug-20

### **Community Corrections**

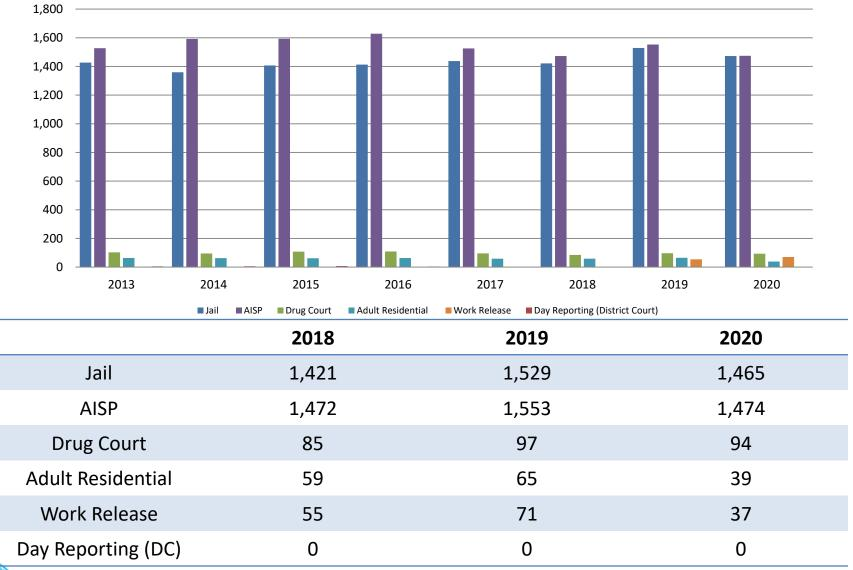
Work Release: ADP August 2019 - present



working for you

# Correlation: Total & Sedgwick County Programs (Adult)

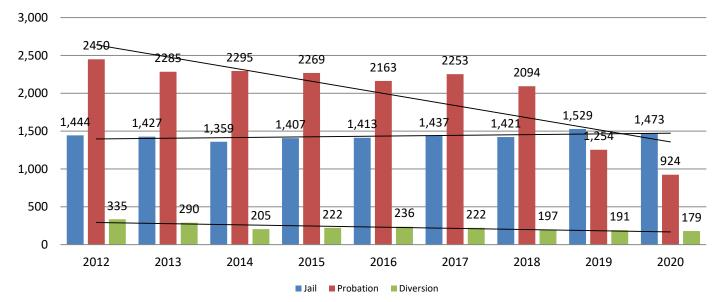
**Total Annual ADP 2013 - present** 



Sedgwick County... working for you

Jail includes individuals in booking, detention, work release and out-of county (combined) (data obtained from detention facility, SG Dept. of Corrections, Pretrial Services, & CoW)

### **Correlation: Total & District Court Programs**



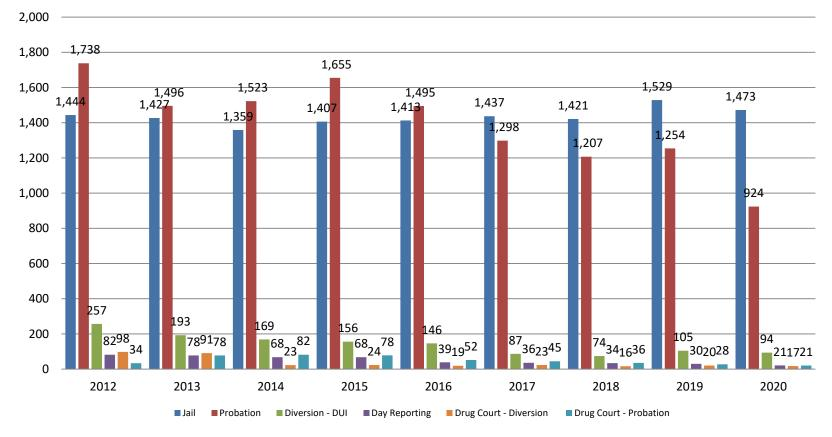
#### Total Annual ADP: 2012 - present



# Correlation: Total & City of Wichita /

### **Municipal Court Programs**

#### Total Annual ADP: 2012 - present





Jail includes individuals in booking, detention, work release and out-of county (combined) (data obtained from detention facility, CoW, & Pretrial Services)

			JIAC Int	takes		Juv	<u>enile</u>	
		Augi	ust 2015	5 - presen	t			
300							_	
250 -							-	-
200 -							-	-
150 -	_				_		_	
100 -							-	
50 -						_	-	
0 -							л	
	2015	2016 JIAC	2017	2018 YTD Avg	2019	2020		

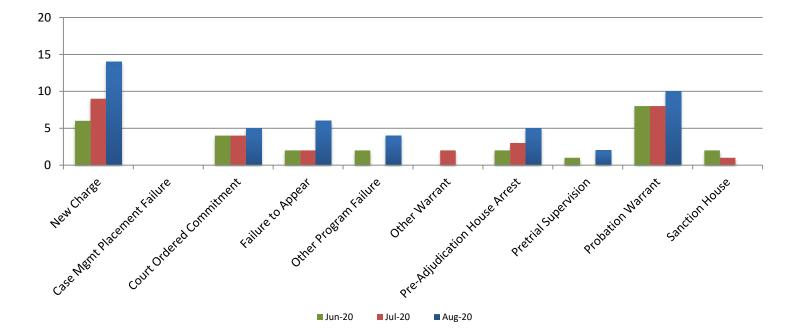
Year	August	August YTD Avg.
2015	233	233
2016	197	223
2017	140	150
2018	150	148
2019	138	145
2020	121	112

Year	August	August YTD Avg.
2015	60	63
2016	55	60
2017	49	49
2018	54	52
2019	59	52
2020	46	36
Sedgwick	County vorking for you	

JDF ADP															
August 2015 - present															
70															
60 —															
50 —				-											
40 -				-											
30 —															
20 —				-											
10 -		_		-											
o 🔶					1										L
	2015 2016 2017 2018 2019 2020														
JDF YTD Avg.															

(data obtained from SG CO Division of Corrections)

### **Reason for JDF Admits**





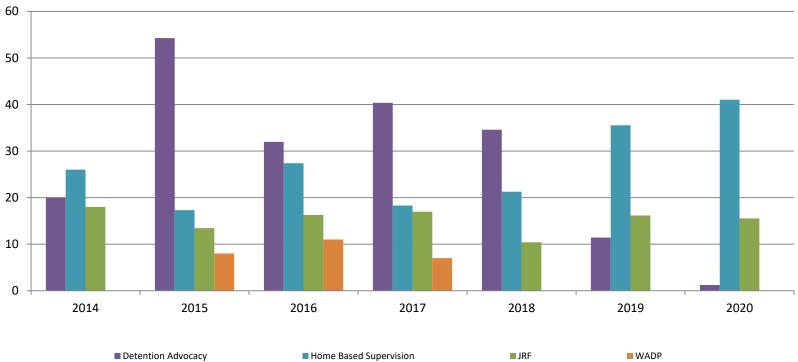
### **Reason for JDF Admits**

Reason	August 2019	August 2020
New Charges	18	14
Case Management Placement Failures	0	0
Court Ordered Commitment	6	5
Failure to Appear	4	6
Other Program Failure	8	4
Other Warrant	2	0
Pre-Adjudication House Arrest	1	5
Pretrial Supervision	0	2
Probation Warrant	16	10
Sanction House	3	0



### **Juvenile Detention Alternatives**

ADP: August 2014 - present



(discountinued 8/17)



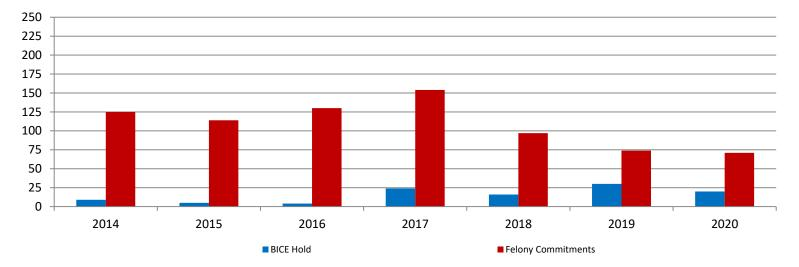
# **Juvenile Detention Services**

August ADP	2017	2018	2019	2020
Juvenile Detention Facility	55	56	47	29
Juvenile Residential Facility	17	10	16	16
Home Based Supervision	18	21	36	41
Detention Advocacy Case Management Services	36	33	7	4
Weekend Alternative Detention Program (total)	7	0	N/A	N/A
August YTD AVERAGE	2017	2018	2019	2020
August YTD AVERAGE Juvenile Detention Facility	<b>2017</b> 49	<b>2018</b> 51	<b>2019</b> 51	<b>2020</b> 35
Juvenile Detention Facility	49	51	51	35
Juvenile Detention Facility Juvenile Residential Facility	49 15	51 12	51 14	35 17



## Monthly Jail Snapshot: June 30, 2020

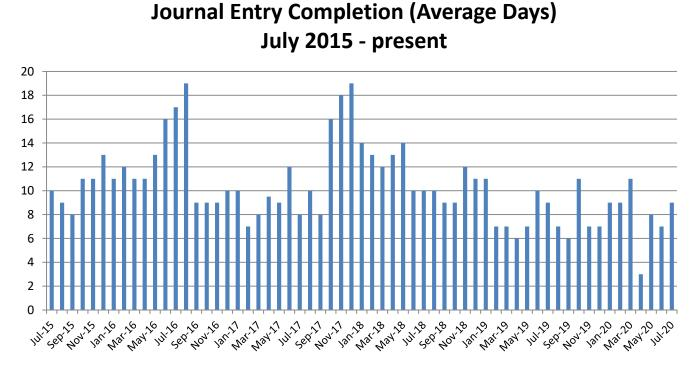
#### **Snapshots August 2014 - present**



BICE Hold	2014	2015	2016	2017	2018	2019	2020
August	9	5	4	24	16	30	20
Felony Commitments	2014	2015	2016	2017	2018	2019	2020
August	125	114	130	154	97	74	71



Sedgwick County... working for you



July	2015	2016	2017	2018	2019	2020
Avg. Days	9	19	10	10	7	9
YTD Avg.	9	14	9	12	8	8



Sedgwick County... working for you