Criminal Justice Coordinating Council

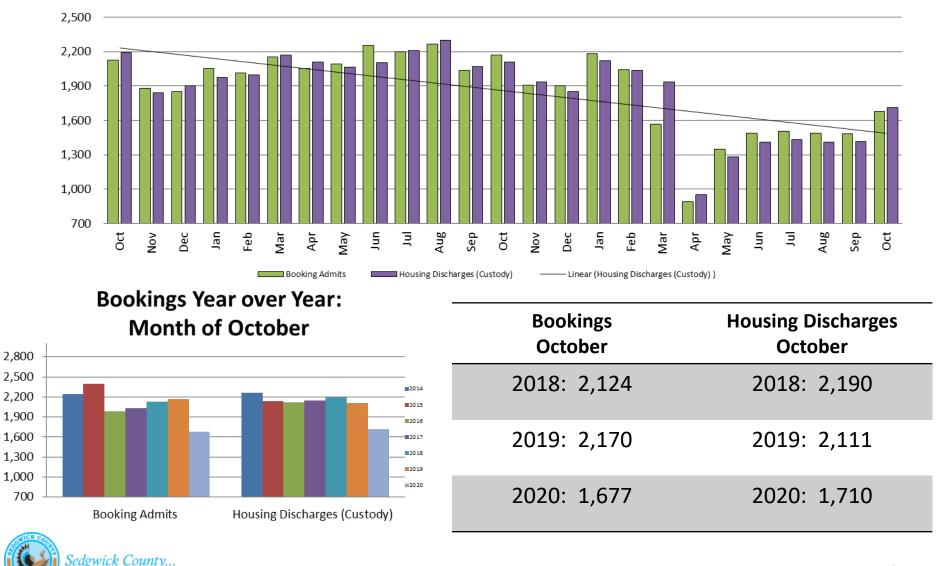
Population Report & Program Trends

October 2020



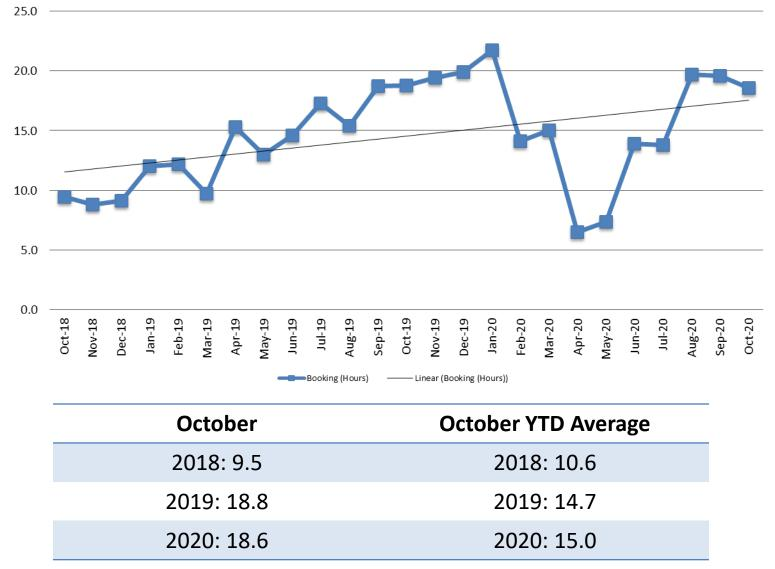
Detention Facility

Booking Admits & Housing Discharges from Custody October 2018 - present

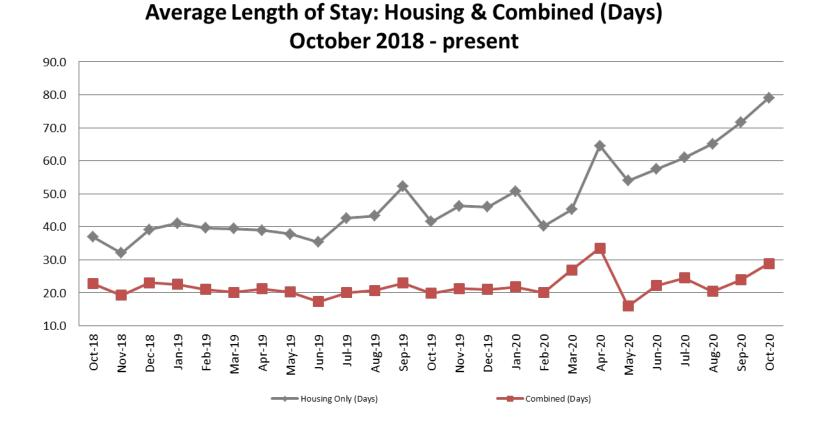


working for you

Average Length of Stay: Booking (Hours) October 2018 - present





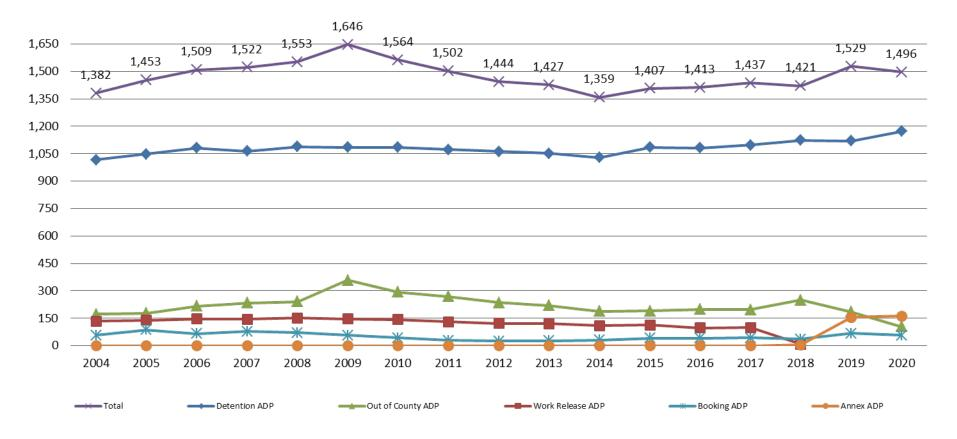


Month Year	Housing Only	Housing YTD AVG	Combined Days	Combined YTD AVG
October 2018	36.9	34.5	22.7	20.9
October 2019	41.6	41.2	19.8	20.6
October 2020	79.1	58.9	28.9	23.8



Jail: Annual Average Daily Population (ADP)

TRENDS: Booking, Detention, Work Release, & Out of County Annual ADP: 2004 present





TOTAL MONTHLY ADP: JAIL (Booking, Detention Facility, Annex, & Out of County) October 2018 - present



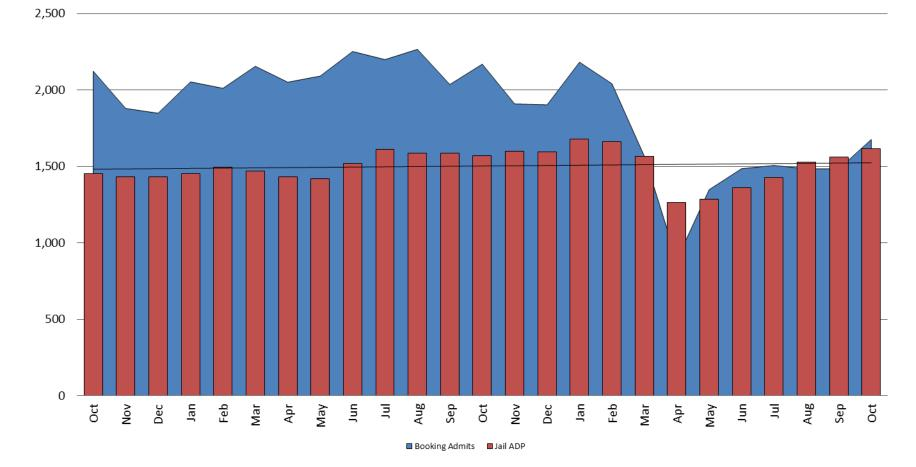
October 2018	October 2019	October 2020
1,455	1,569	1,617



*Beginning January 2018, Work Release program began transfer to Division of Corrections $\,6$

This slide shows total monthly ADP for individuals in booking, detention, work release, jail annex, and out-of county (combined) (data obtained from detention facility)

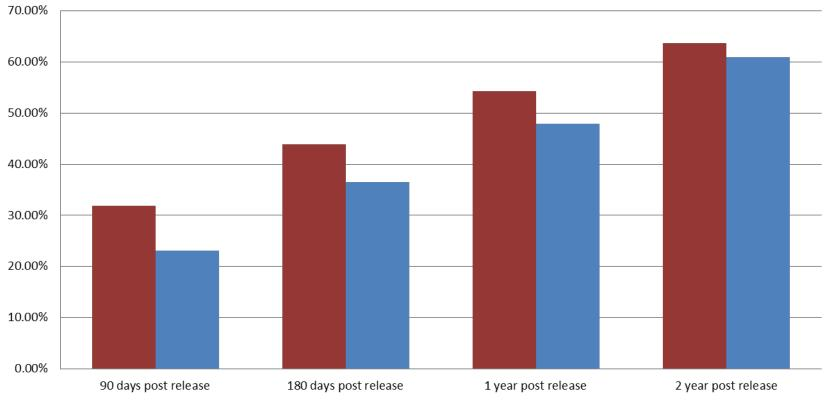
Booking Admits & Total Monthly ADP (Jail): October 2018 - present





7

Percent of released inmates rearrested October



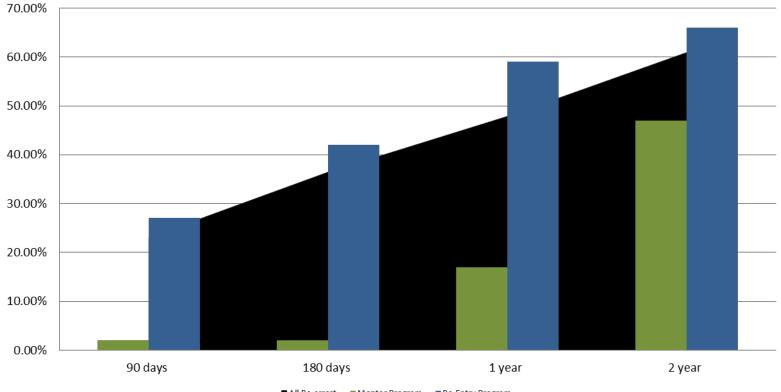
Oct-19 Oct-20

Month Year	90 Days	180 Days	1 Year	2 Years
October 2019	31.84%	43.83%	54.31%	63.64%
October 2020	23.06%	36.45%	47.85%	60.90%



Sedgwick County... working for you

Recividism by Programs October 2020

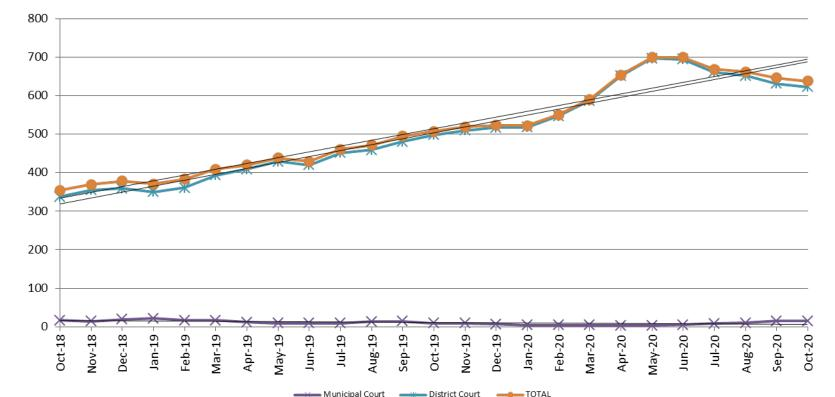


■ All Re-arrest ■ Mentor Program ■ Re-Entry Program

October 2020	90 Days	180 Days	1 year	2 years
All Re-arrests	23.06%	36.45%	47.85%	60.90%
Mentor Program	2%	2%	17%	47%
Re-Entry Program	27%	42%	59%	66%



Pretrial Services Program (PSP) Monthly ADP: October 2018 - present

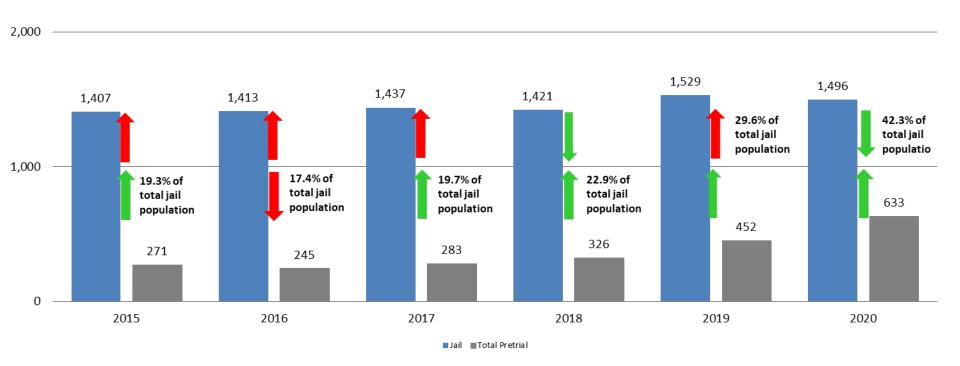


October	2018 ADP	2019 ADP	2020 ADP	2018 YTD Avg.	2019 YTD Avg.	2020 YTD Avg.
Muni. Court	16	9	15	26	13	7
Dist. Court	338	498	623	290	425	626
Total	354	507	638	316	439	633



Correlation: Total & PSP

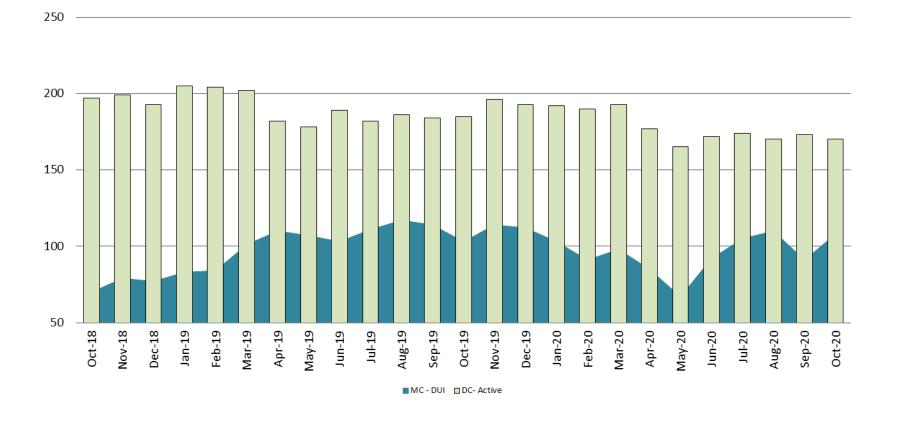
Total Annual ADP: 2015 - present





Arrows represent the overall increase/decrease of the population from year to year Jail includes individuals in booking, detention, work release and out-of county (combined) (data obtained from detention facility & Pretrial Services)

Diversion - Active Caseload October 2018 - present



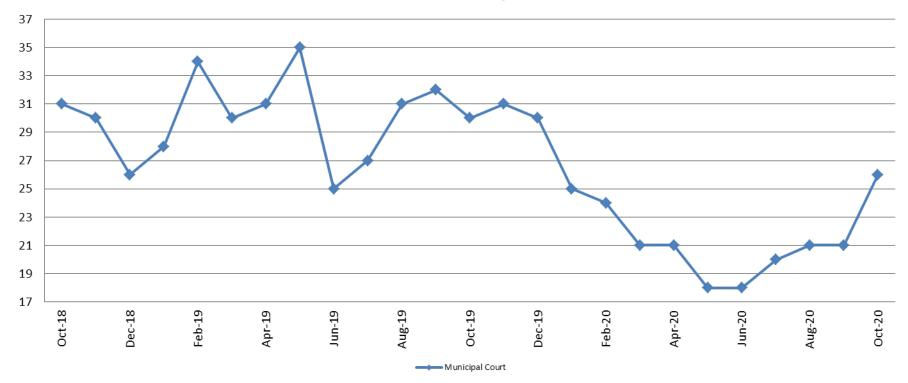
October	2018	2019	2020	2018 YTD Avg.	2019 YTD Avg.	2020 YTD Avg.
Muni. Court- DUI	70	103	108	74	103	95
Dist. Court- Active	197	185	170	198	190	178



Mental Health - ADP Mental Health ADP October 2018 - present Year over Year - October 170 160 140 150 120 100 130 80 110 60 40 90 20 70 Oct-20 0 Oct-18 Feb-20 Apr-20 Aug-20 Dec-18 Feb-19 Apr-19 Jun-19 Aug-19 Oct-19 Dec-19 Jun-20 2014 2015 2016 2017 2018 2019 2020 SCOAP CoW MH Court CoW MH Court SCOAP

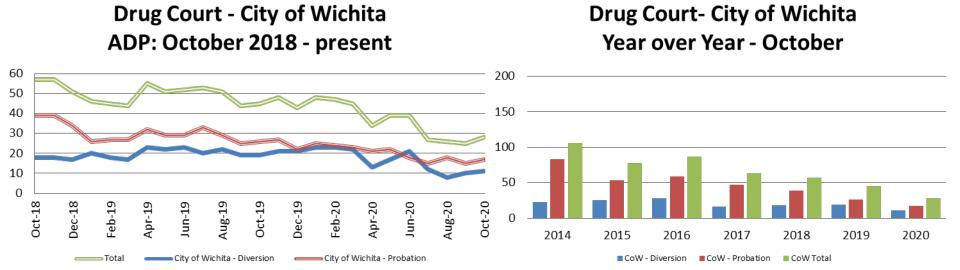
October	2018 ADP	2019 ADP	2020 ADP	2018 YTD Avg.	2019 YTD Avg.	2020 YTD Avg.
SCOAP	165	79	54	146	103	64
MH Court	95	84	71	98	96	76

Day Reporting - Active Caseload October 2018 - present



October	2015	2016	2017	2018	2019	2020
Muni. Court	60	31	40	31	30	26
Muni. Court YTD Avg.	70	41	36	34	30	22

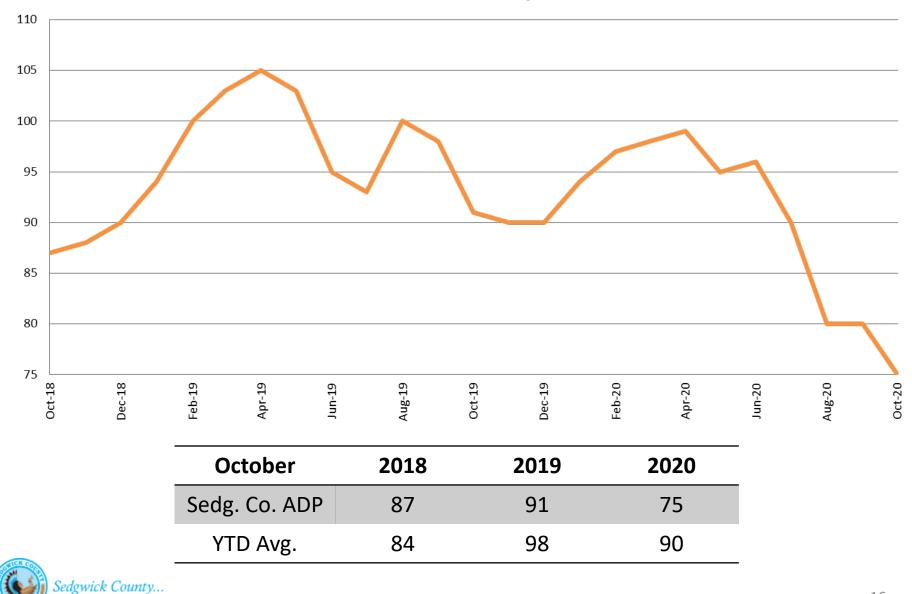




October	2018	2019	2020
Diversion	18	19	11
Probation	39	26	17
Total	57	45	28

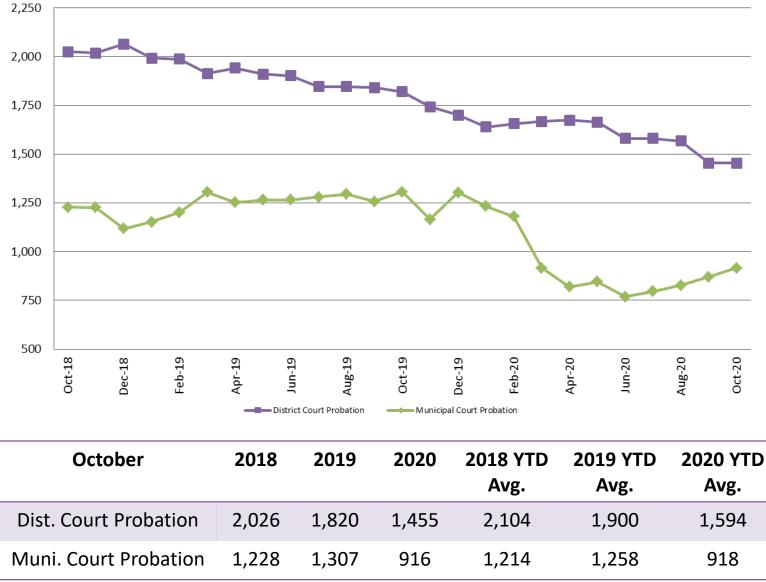


Drug Court - Sedgwick County ADP: October 2018 - present



working for you

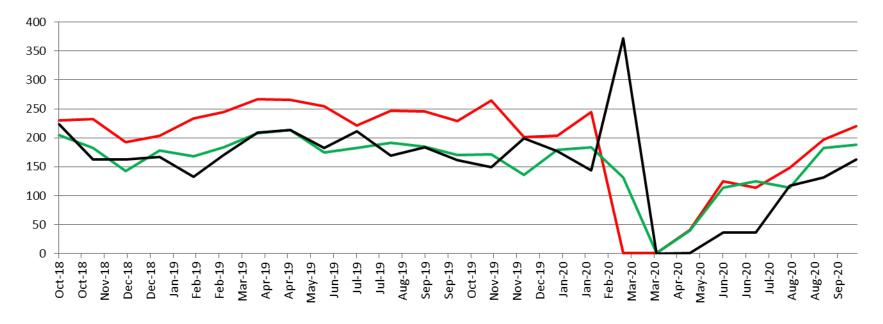
Probation - Active Caseloads October 2018 - present



Sedgwick County...

working for you

District Court Probation: Pre-Sentence Investigation October 2018 - present



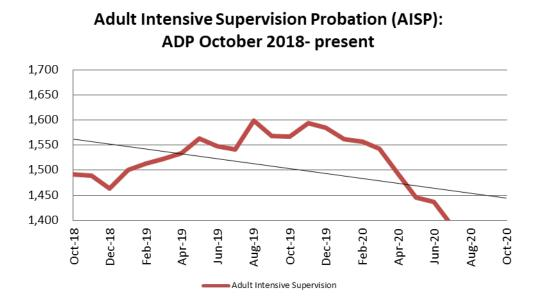
PSI Carried Over PSI Assigned

gned — PSI Completed

October	2018	2019	2020
Carried Over	230	229	220
Assigned	205	170	188
Completed	223	161	163

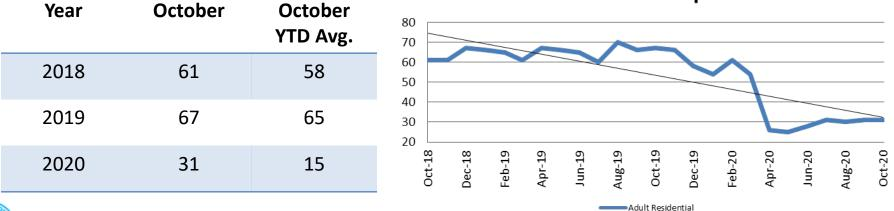


Community Corrections



Year	October	October YTD Avg.
2018	1,491	1,472
2019	1,567	1,545
2020	1,348	1,451

Adult Residential: ADP October 2018 - present



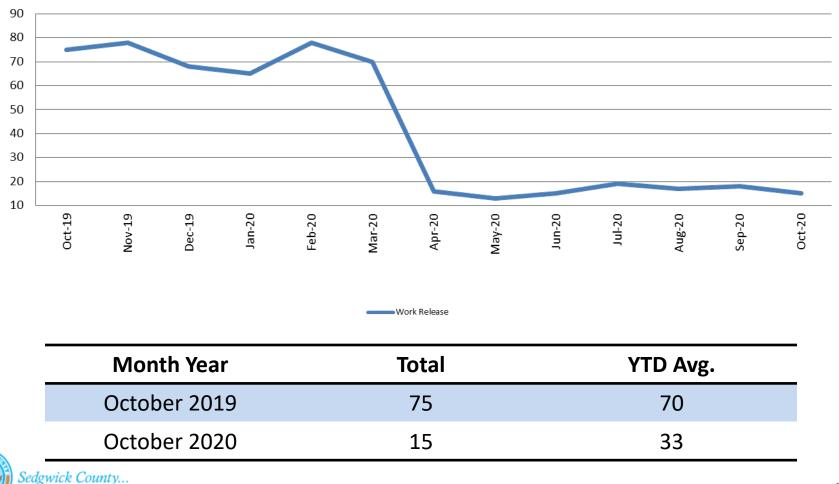
Sedgwick County... working for you

19

(data obtained from SG CO Division of Corrections)

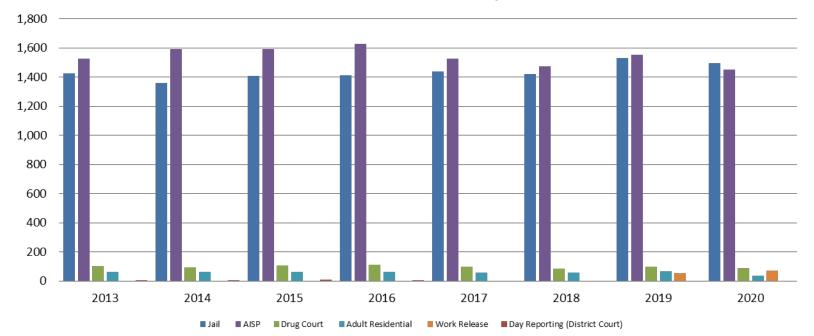
Community Corrections

Work Release: ADP October 2019 - present



working for you

Correlation: Total & Sedgwick County Programs (Adult) Total Annual ADP 2013 - present

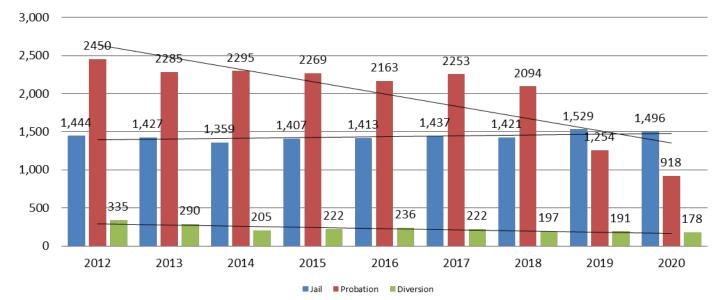


	2018	2019	2020
Jail	1,421	1,529	1,496
AISP	1,472	1,553	1,451
Drug Court	85	97	90
Adult Residential	59	65	37
Work Release	55	71	33
Day Reporting (DC)	0	0	0

Sedgwick County... working for you

Jail includes individuals in booking, detention, work release and out-of county (combined) (data obtained from detention facility, SG Dept. of Corrections, Pretrial Services, & CoW)

Correlation: Total & District Court Programs



Total Annual ADP: 2012 - present

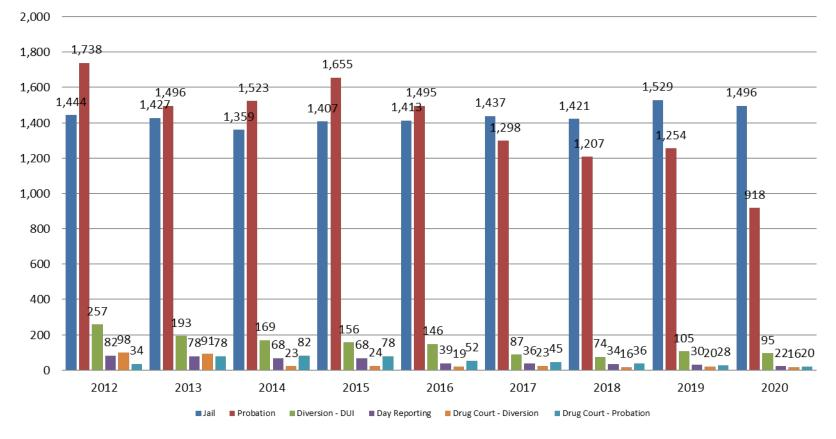


22

Correlation: Total & City of Wichita /

Municipal Court Programs

Total Annual ADP: 2012 - present





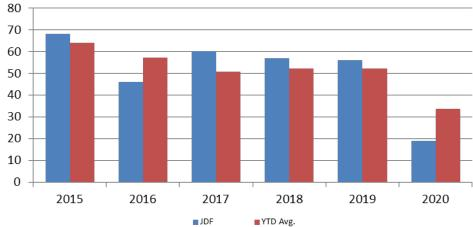
	-		
	<u>Juvenile</u>	Year	October
JIAC Intakes			
October 2015 - present		2015	236
250		2016	173
		2017	154
100 —		2018	207
		2019	166
2015 2016 2017 2018 2019 ■ JIAC ■ YTD Avg	2020	2020	80

Year	October	October YTD Avg.
2015	68	64
2016	46	47
2017	60	51
2018	57	52
2019	46	52
2020	19	34

Sedgwick County...

working for you

JDF ADP October 2015 - present



24

October

YTD Avg.

234

214

151

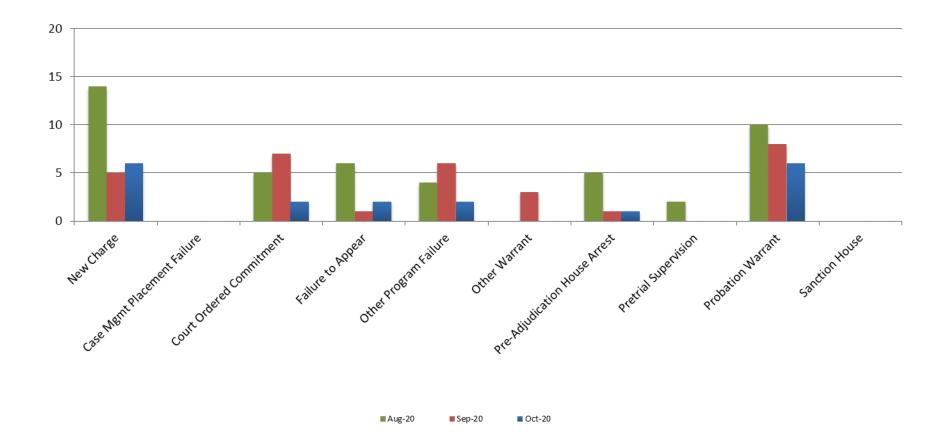
155

145

108

(data obtained from SG CO Division of Corrections)

Reason for JDF Admits



Sedgwick County... working for you

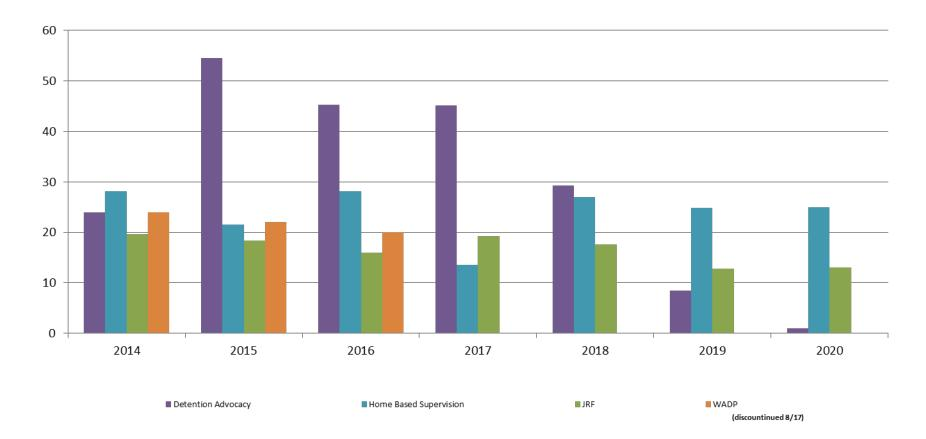
Reason for JDF Admits

Reason	October 2019	October 2020
New Charges	23	6
Case Management Placement Failures	0	0
Court Ordered Commitment	3	2
Failure to Appear	4	2
Other Program Failure	2	2
Other Warrant	3	0
Pre-Adjudication House Arrest	2	1
Pretrial Supervision	6	0
Probation Warrant	13	6
Sanction House	0	0



Juvenile Detention Alternatives

ADP: October 2014 - present





(data obtained from SG CO Div. of Corrections)

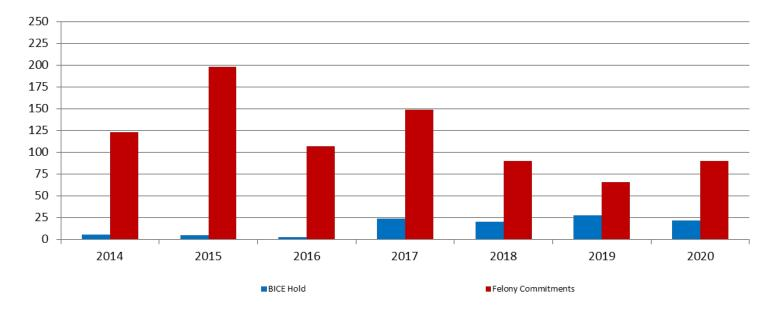
Juvenile Detention Services

October ADP	2017	2018	2019	2020
Juvenile Detention Facility	60	57	56	19
Juvenile Residential Facility	19	18	13	13
Home Based Supervision	14	27	25	25
Detention Advocacy Case Management Services	45	29	8	1
Weekend Alternative Detention Program (total)	0	0	N/A	N/A
October YTD AVERAGE	2017	2018	2019	2020
October YTD AVERAGE Juvenile Detention Facility	2017 51	2018 52	2019 52	2020 34
Juvenile Detention Facility	51	52	52	34
Juvenile Detention Facility Juvenile Residential Facility	51 16	52 14	52 15	34 17



Monthly Jail Snapshot: June 30, 2020

Snapshots October 2014 - present

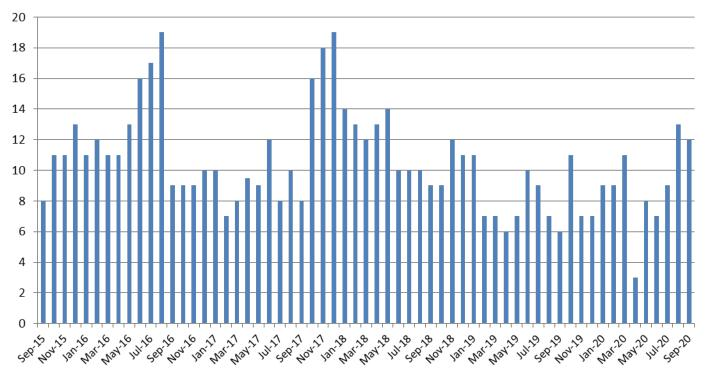


BICE Hold	2014	2015	2016	2017	2018	2019	2020
October	6	5	3	24	28	28	22
Felony Commitments	2014	2015	2016	2017	2018	2019	2020
October	123	198	107	149	66	66	90



Sedgwick County... working for you

Journal Entry Completion (Average Days) September 2015 - present



September	2015	2016	2017	2018	2019	2020
Avg. Days	8	9	8	9	6	12
YTD Avg.	9	13	9	11.4	7.7	9



Sedgwick County... working for you