

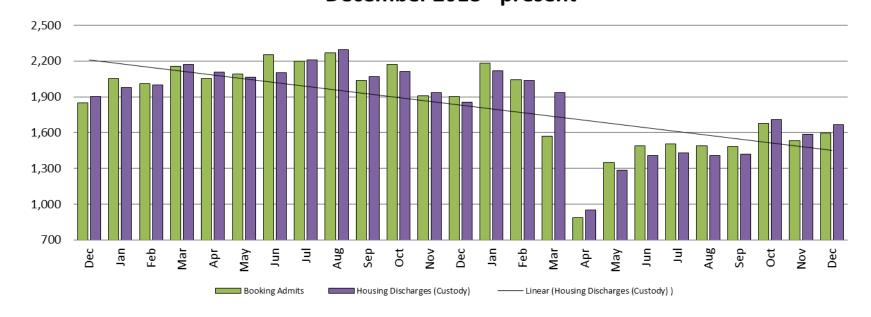
Criminal Justice Coordinating Council

Population Report & Program Trends

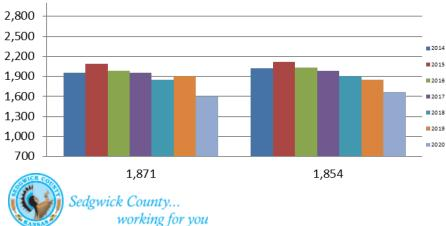
December 2020



Detention Facility Booking Admits & Housing Discharges from Custody December 2018 - present



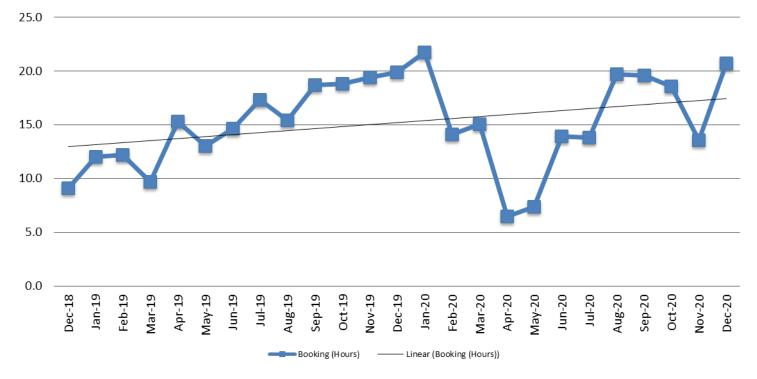
Bookings Year over Year: Month of December



Bookings December	Housing Discharges December
2018: 1,849	2018: 1,903
2019: 1,904	2019: 1,853
2020: 1,595	2020: 1,667



Average Length of Stay: Booking (Hours) December 2018 - present

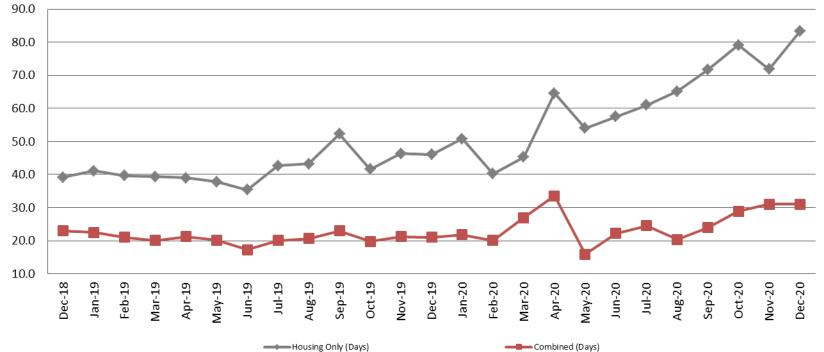


December	December YTD Average
2018: 9.1	2018: 10.3
2019: 19.9	2019: 15.5
2020: 20.7	2020: 15.4





Average Length of Stay: Housing & Combined (Days) December 2018 - present



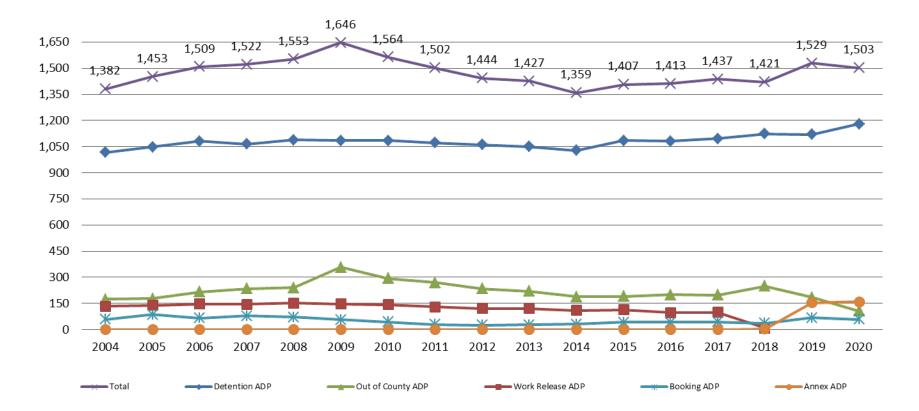
Month Year	Housing Only	Housing YTD AVG	Combined Days	Combined YTD AVG
December 2018	39.2	34.7	23.0	21.0
December 2019	46.0	42.0	21.0	20.7
December 2020	83.3	62.0	31.1	25.0





Jail: Annual Average Daily Population (ADP)

TRENDS: Booking, Detention, Work Release, & Out of County Annual ADP: 2004 - present





5

^{*}Beginning January 2018, Work Release program began transfer to Division of Correction (data obtained from detention facility)

TOTAL MONTHLY ADP: JAIL (Booking, Detention Facility, Annex, & Out of County) December 2018 - present



December 2018	December 2019	December 2020
1,432	1,597	1,520



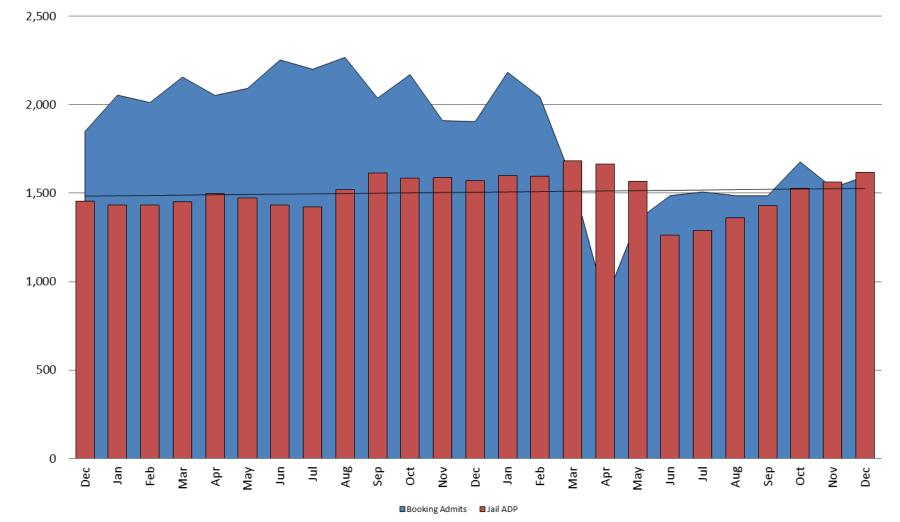
working for you

*Beginning January 2018, Work Release program began transfer to Division of Corrections 6

This slide shows total monthly ADP for individuals in booking, detention, work release, jail annex, and out-of county (combined) (data obtained from detention facility)



Booking Admits & Total Monthly ADP (Jail): December 2018 - present



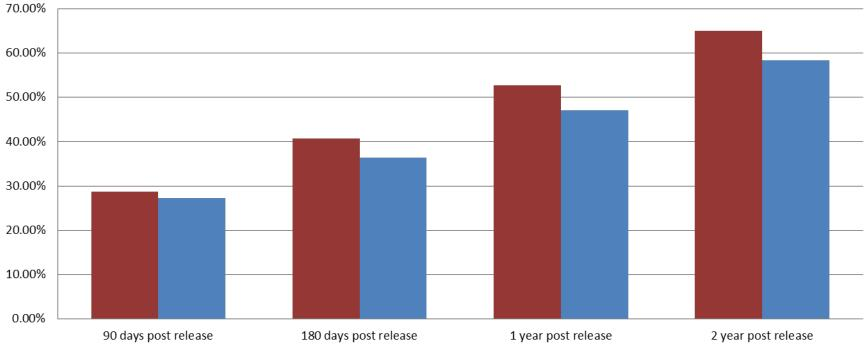


Jail includes individuals in booking, detention, work release and out-of county (combined) (data obtained from detention facility)

7



Percent of released inmates rearrested December

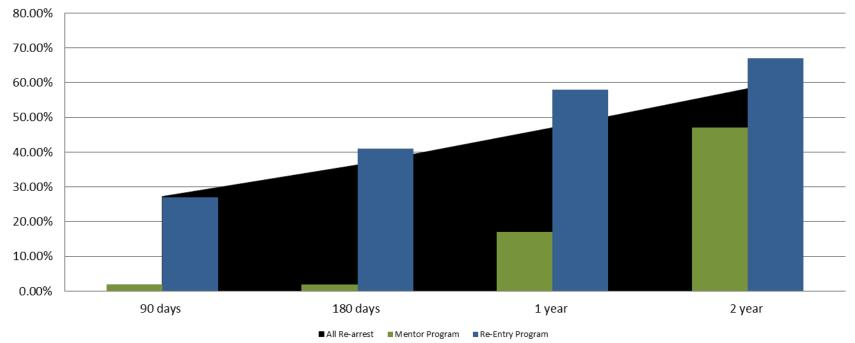




Month Year	90 Days	180 Days	1 Year	2 Years
December 2019	28.69%	40.76%	52.68%	64.99%
December 2020	27.27%	36.35%	47.07%	58.31%



Recividism by Programs December 2020

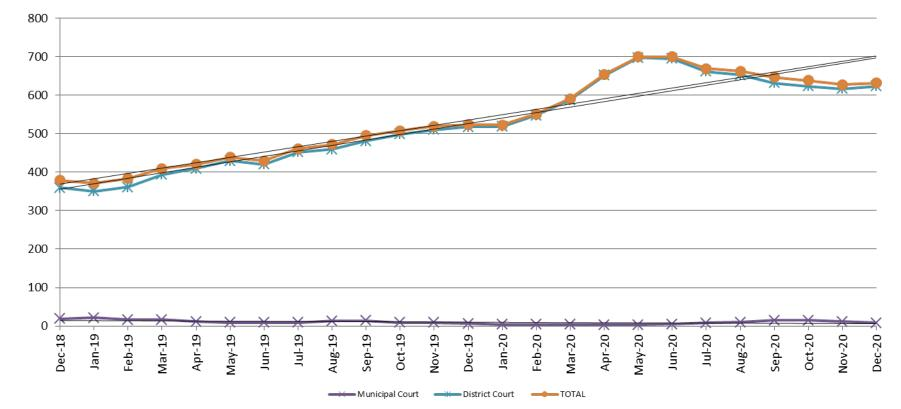


December 2020	90 Days	180 Days	1 year	2 years
All Re-arrests	27.27%	36.35%	47.07%	58.31%
Mentor Program	2%	2%	17%	47%
Re-Entry Program	27%	41%	58%	67%





Pretrial Services Program (PSP) Monthly ADP: December 2018 - present



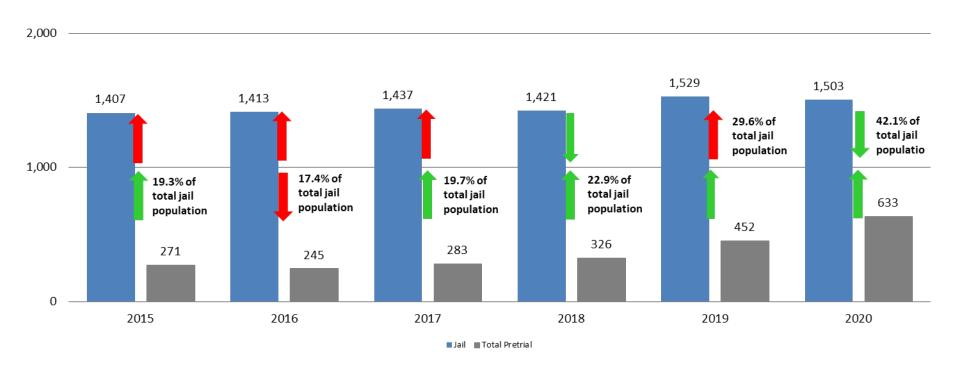
December	2018 ADP	2019 ADP	2020 ADP	2018 YTD Avg.	2019 YTD Avg.	2020 YTD Avg.
Muni. Court	19	6	8	24	12	8
Dist. Court	359	517	623	301	440	625
Total	378	523	631	326	452	633





Correlation: Total & PSP

Total Annual ADP: 2015 - present



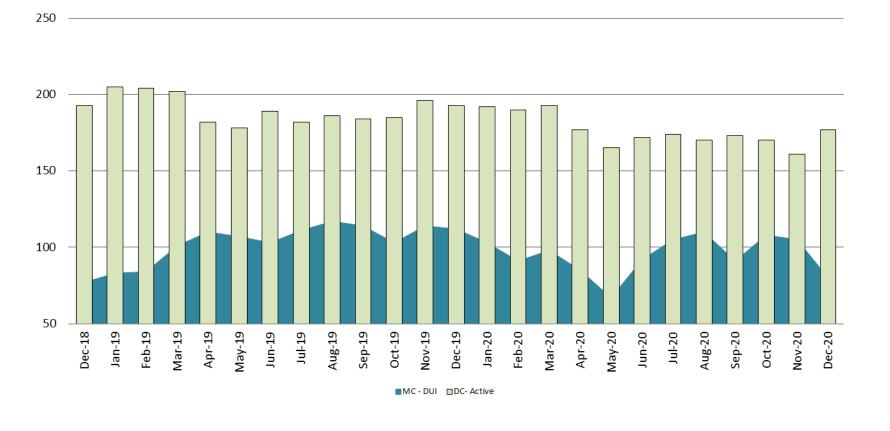


Arrows represent the overall increase/decrease of the population from year to year Jail includes individuals in booking, detention, work release and out-of county (combined) (data obtained from detention facility & Pretrial Services)



Diversion - Active Caseload

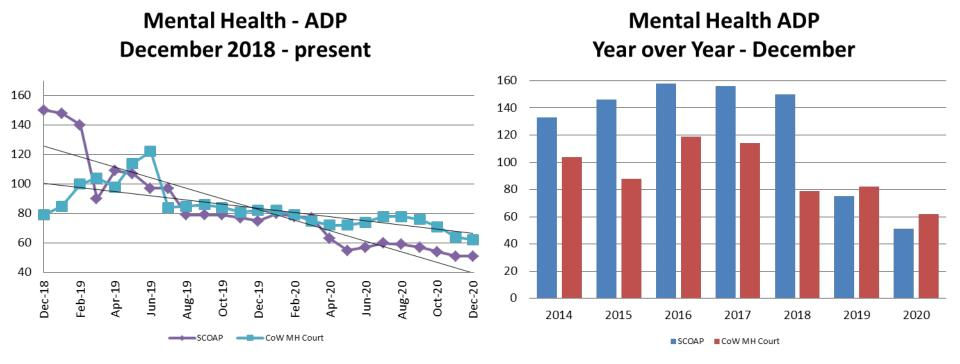
December 2018 - present



December	2018	2019	2020	2018 YTD Avg.	2019 YTD Avg.	2020 YTD Avg.
Muni. Court- DUI	77	112	80	74	105	95
Dist. Court- Active	193	193	177	197	191	176



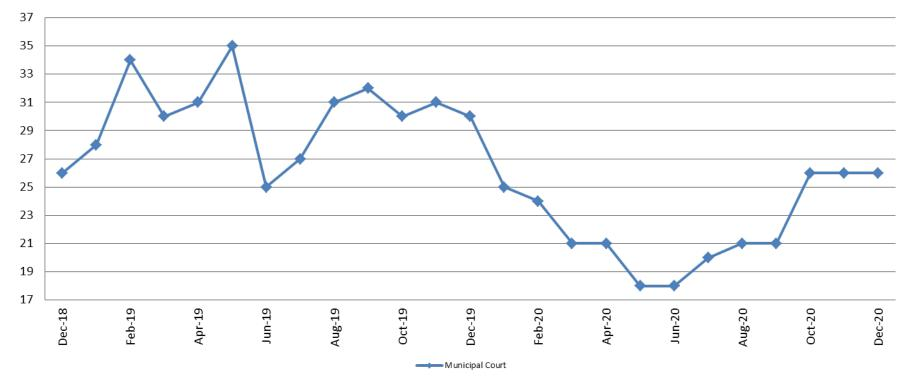




December	2018 ADP	2019 ADP	2020 ADP	2018 YTD Avg.	2019 YTD Avg.	2020 YTD Avg.
SCOAP	150	75	51	147	98	62
MH Court	79	82	62	96	94	74



Day Reporting - Active Caseload December 2018 - present

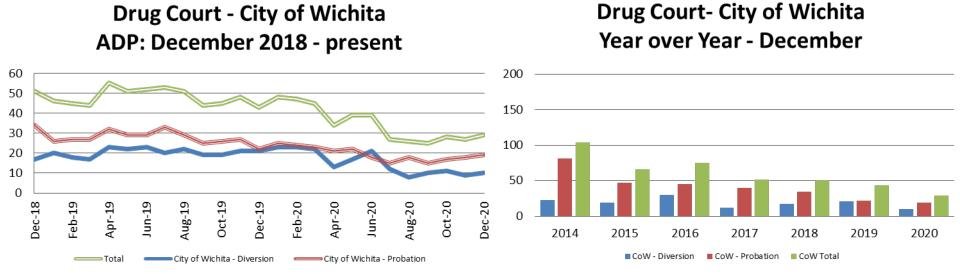


December	2015	2016	2017	2018	2019	2020
Muni. Court	57	26	37	26	30	26
Muni. Court YTD Avg.	68	39	36	33	30	22



Sedgwick County... working for you





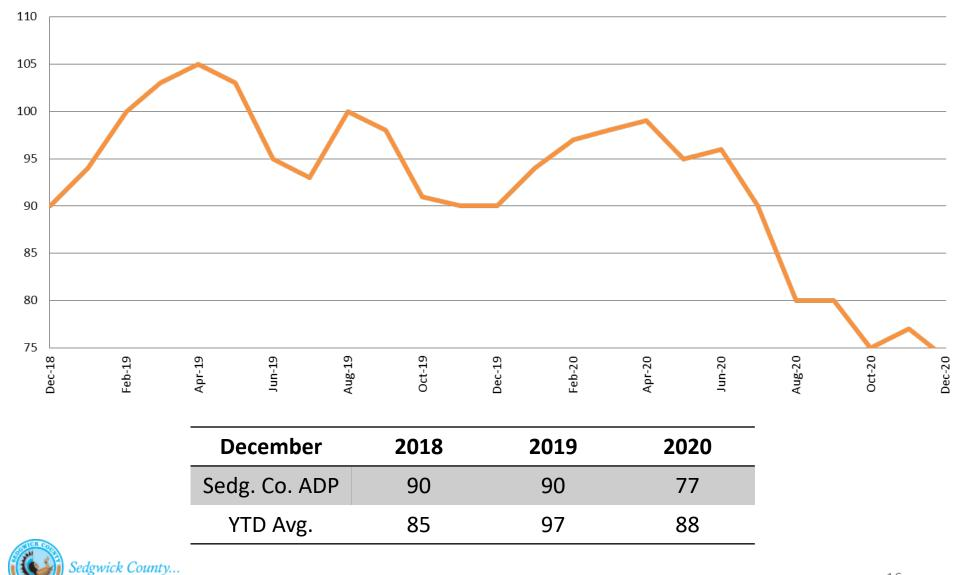
December	2018	2019	2020
Diversion	17	21	10
Probation	34	22	19
Total	51	43	29





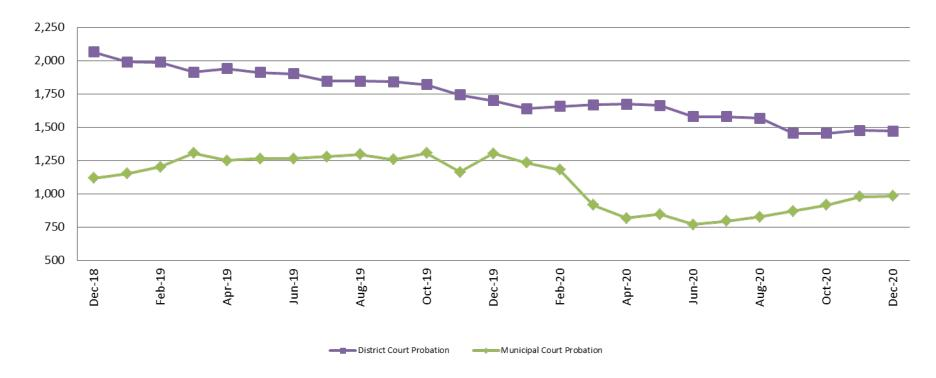
working for you

Drug Court - Sedgwick County ADP: December 2018 - present



(data obtained from Pretrial Services)

Probation - Active Caseloads December 2018 - present



December	2018	2019	2020	2018 YTD Avg.	2019 YTD Avg.	2020 YTD Avg.
Dist. Court Probation	2,065	1,701	1,472	2,094	1,871	1,574
Muni. Court Probation	1,118	1,303	983	1,207	1,254	928



Sedgwick County... working for you



District Court Probation: Pre-Sentence Investigation December 2018 - present



December	2018	2019	2020
Carried Over	192	201	173
Assigned	143	136	129
Completed	162	199	174

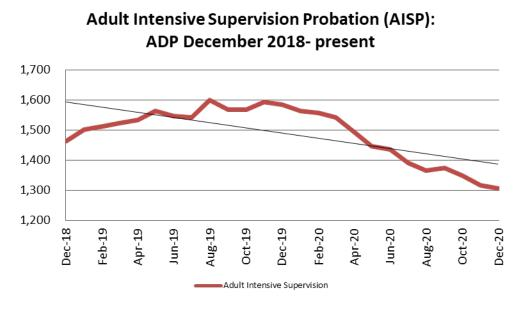


Sedgwick County... working for you



Community Corrections

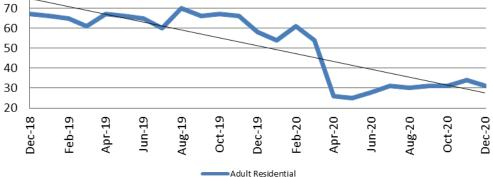
80



Year	December	December YTD Avg.
2018	1,464	1,472
2019	1,585	1,553
2020	1,305	1,428

YearDecemberDecember
YTD Avg.201867592019586520203136

Adult Residential: ADP December 2018 - present





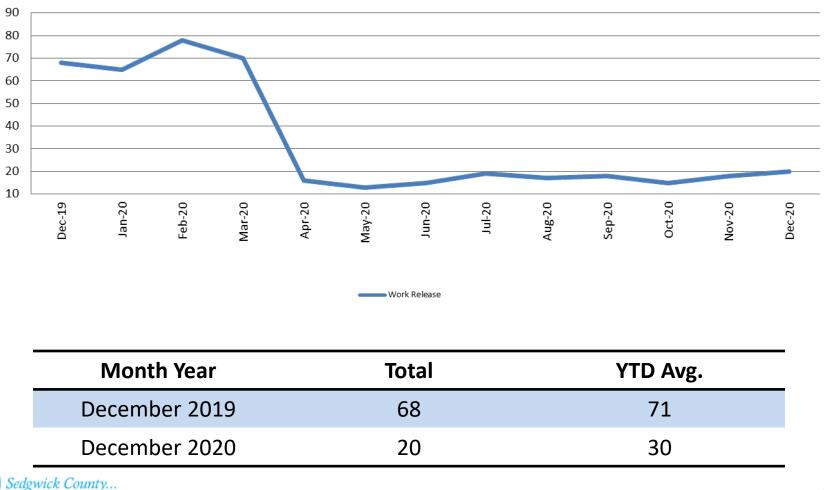
Sedgwick County... working for you

(data obtained from SG CO Division of Corrections)



Community Corrections

Work Release: ADP December 2019 - present

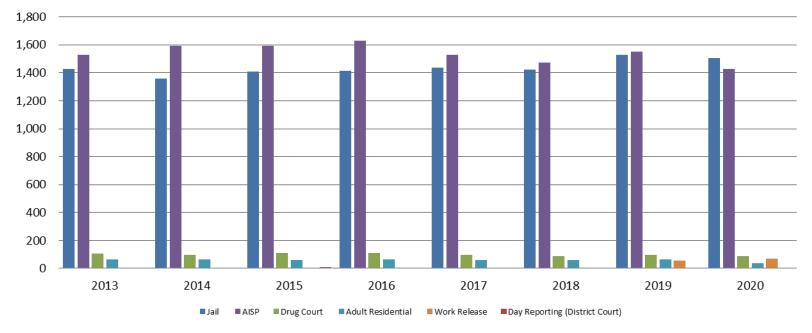


working for you



Correlation: Total & Sedgwick County Programs (Adult)

Total Annual ADP 2013 - present



	2018	2019	2020
Jail	1,421	1,529	1,503
AISP	1,472	1,553	1,428
Drug Court	85	97	88
Adult Residential	59	65	36
Work Release	55	71	30
Day Reporting (DC)	0	0	0



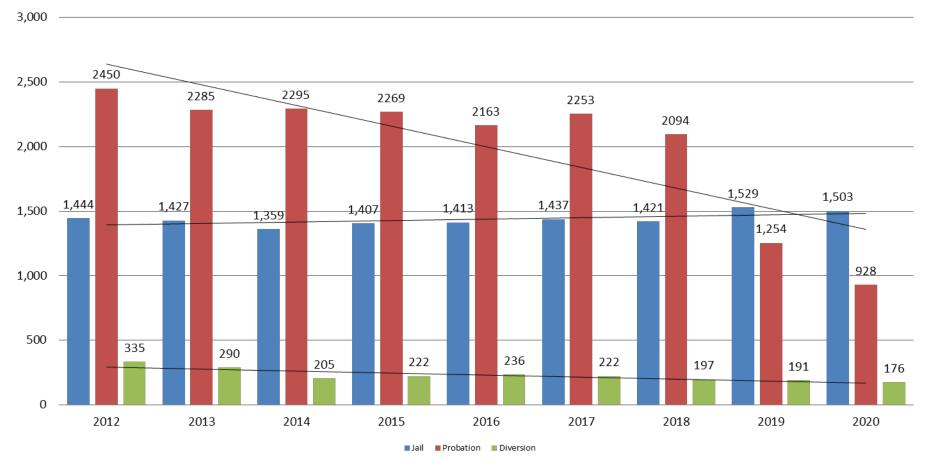
Sedgwick County... working for you

Jail includes individuals in booking, detention, work release and out-of county (combined) (data obtained from detention facility, SG Dept. of Corrections, Pretrial Services, & CoW)



Correlation: Total & District Court Programs

Total Annual ADP: 2012 - present



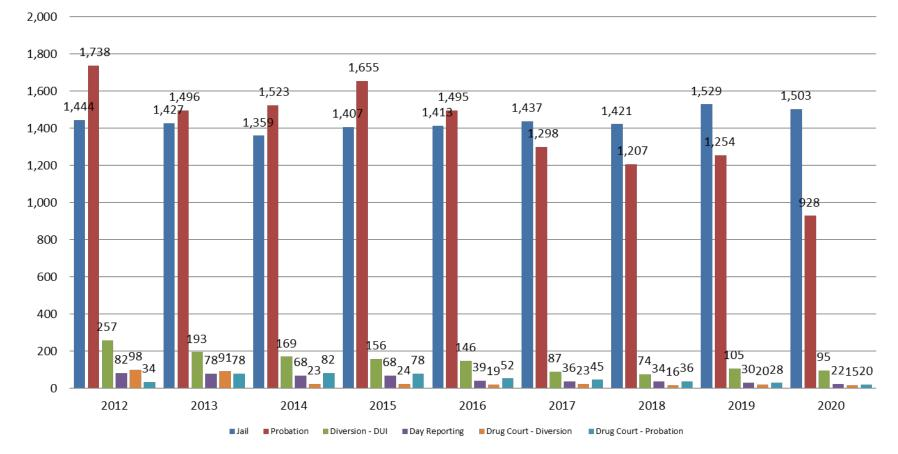


22



<u>Correlation: Total & City of Wichita /</u> <u>Municipal Court Programs</u>

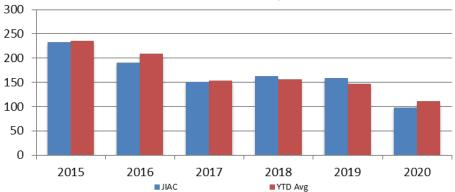
Total Annual ADP: 2012 - present





<u>Juvenile</u>

JIAC Intakes December 2015 - present

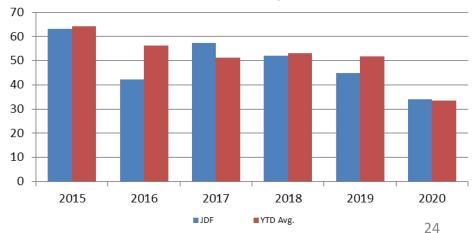


Year	December	December YTD Avg.
2015	63	64
2016	42	55
2017	57	52
2018	52	53
2019	45	51
2020	34	34

Sedgwick County... working for you

December December Year YTD Avg. 2015 232 235 2016 190 209 2017 151 153 2018 162 156 2019 159 147 2020 110 98

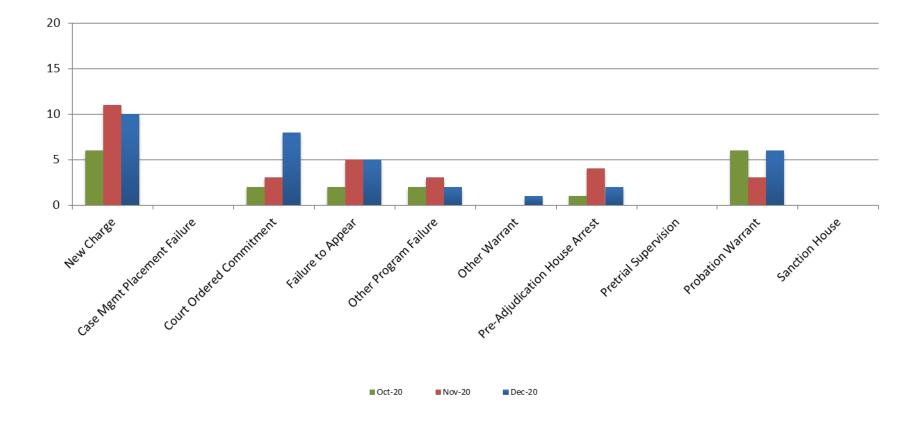
JDF ADP December 2015 - present



(data obtained from SG CO Division of Corrections)



Reason for JDF Admits





(data obtained from SG CO Division of Corrections)



Reason for JDF Admits

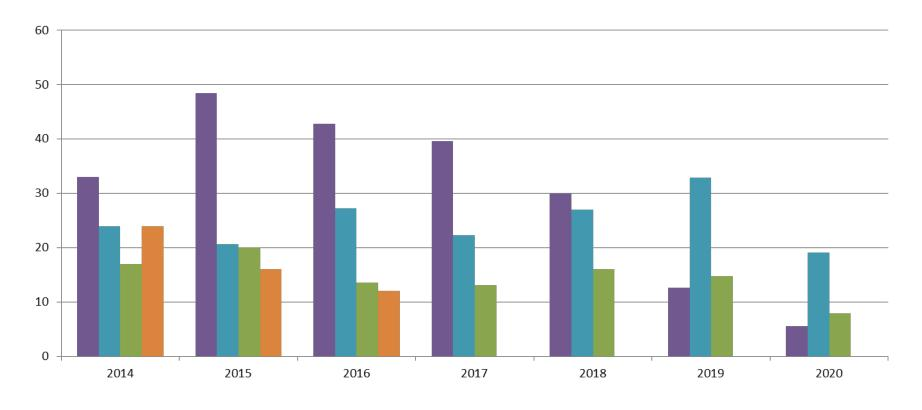
Reason	December 2019	December 2020
New Charges	12	10
Case Management Placement Failures	0	0
Court Ordered Commitment	8	8
Failure to Appear	6	5
Other Program Failure	1	2
Other Warrant	1	1
Pre-Adjudication House Arrest	0	2
Pretrial Supervision	0	0
Probation Warrant	14	6
Sanction House	1	0





Juvenile Detention Alternatives

ADP: December 2014 - present







(data obtained from SG CO Div. of Corrections)



Juvenile Detention Services

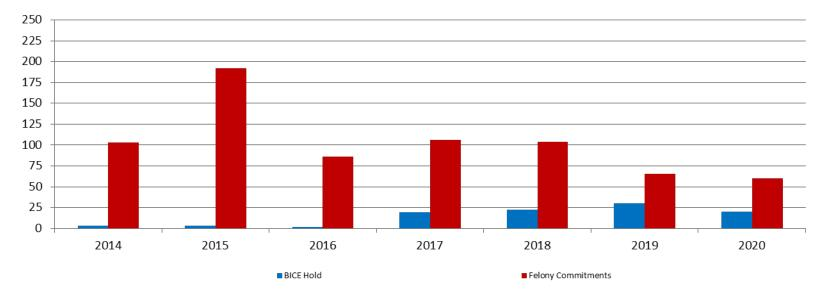
December ADP	2017	2018	2019	2020
Juvenile Detention Facility	57	52	45	34
Juvenile Residential Facility	13	16	15	8
Home Based Supervision	22	27	33	19
Detention Advocacy Case Management Services	40	30	13	6
Weekend Alternative Detention Program (total)	0	0	N/A	N/A
December YTD AVERAGE	2017	2018	2019	2020
December YTD AVERAGE Juvenile Detention Facility	2017 52	2018 53	2019 51	2020 34
Juvenile Detention Facility	52	53	51	34
Juvenile Detention Facility Juvenile Residential Facility	52 15	53 14	51 14	34 15





Monthly Jail Snapshot: December 2020

Snapshots December 2014 - present



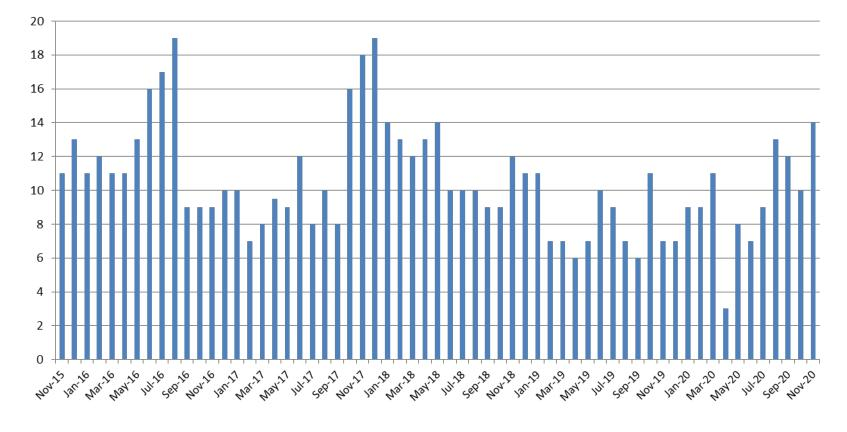
BICE Hold	2014	2015	2016	2017	2018	2019	2020
December	3	3	2	19	22	30	20
Felony Commitments	2014	2015	2016	2017	2018	2019	2020
December	103	192	86	106	104	65	60



Sedgwick County... working for you



Journal Entry Completion (Average Days) November 2015 - present



November	2015	2016	2017	2018	2019	2020
Avg. Days	11	9	18	12	7	14
YTD Avg.	9	12	11	11.4	8	10



Sedgwick County... working for you