Criminal Justice Coordinating Council

Population Report & Program Trends

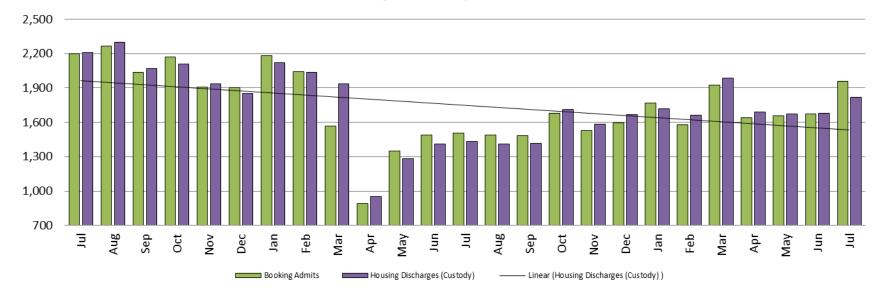
July 2021



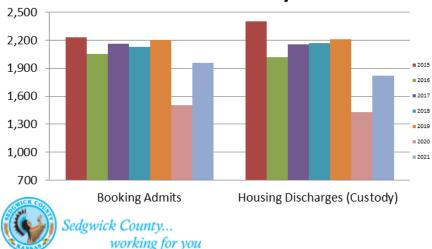
Detention Facility

Booking Admits & Housing Discharges from Custody

July 2019 - present



Bookings Year over Year: Month of July



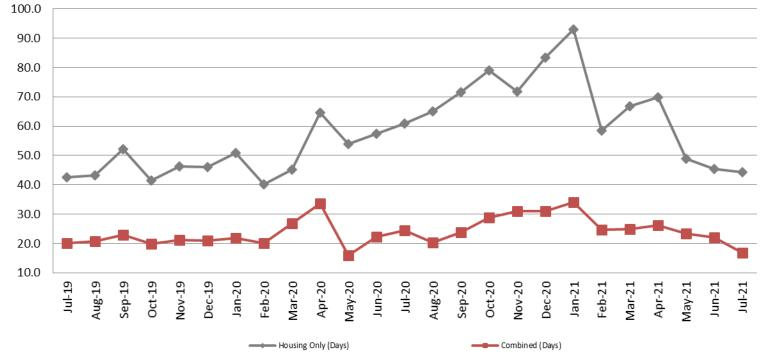
Bookings July	Housing Discharges July
2019: 2,200	2019: 2,208
2020: 1,507	2020: 1,432
2021: 1,955	2021: 1,817

July 2019 - present 25.0 20.0 15.0 10.0 5.0 0.0 Jun-20 Jul-19 Aug-19 Sep-19 Oct-19 Nov-19 Dec-19 Jan-20 Feb-20 Mar-20 Apr-20 May-20 Jul-20 Aug-20 Sep-20 Oct-20 Nov-20 Dec-20 Jan-21 Mar-21 Apr-21 May-21 Jun-21 Jul-21 Feb-21 Booking (Hours) Linear (Booking (Hours)) July July YTD Average 2019: 17.3 2019: 13.4 2020: 13.8 2020: 13.2 2021: 18.9 2021: 15.8

Average Length of Stay: Booking (Hours)



Average Length of Stay: Housing & Combined (Days) July 2019 - present

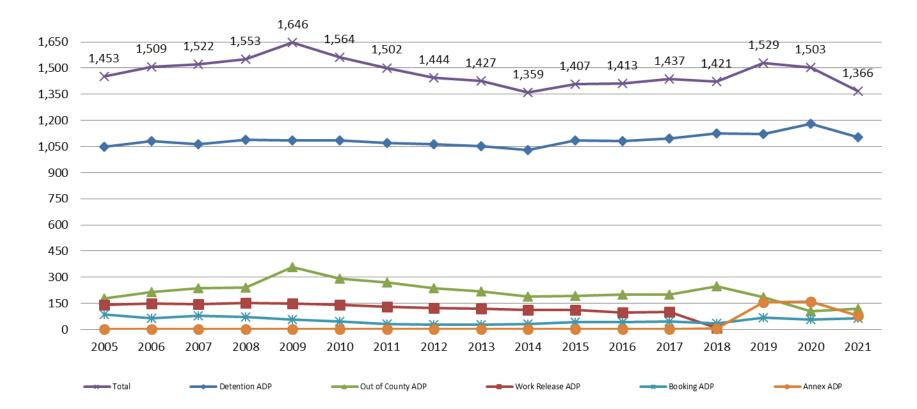


Month Year	Housing Only	Housing YTD AVG	Combined Days	Combined YTD AVG
July 2019	42.6	39.3	20.0	20.3
July 2020	61.0	53.3	24.5	23.6
July 2021	44.3	60.9	16.9	24.6



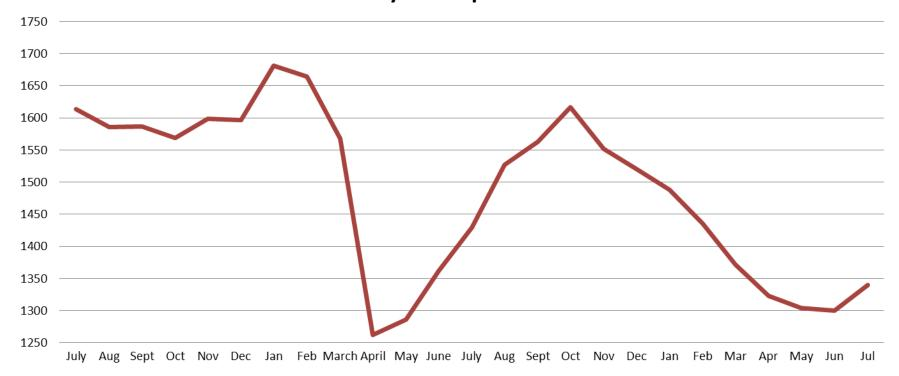
Jail: Annual Average Daily Population (ADP)

TRENDS: Booking, Detention, Work Release, & Out of County Annual ADP: 2005 - present





TOTAL MONTHLY ADP: JAIL (Booking, Detention Facility, Annex, & Out of County) July 2019 - present



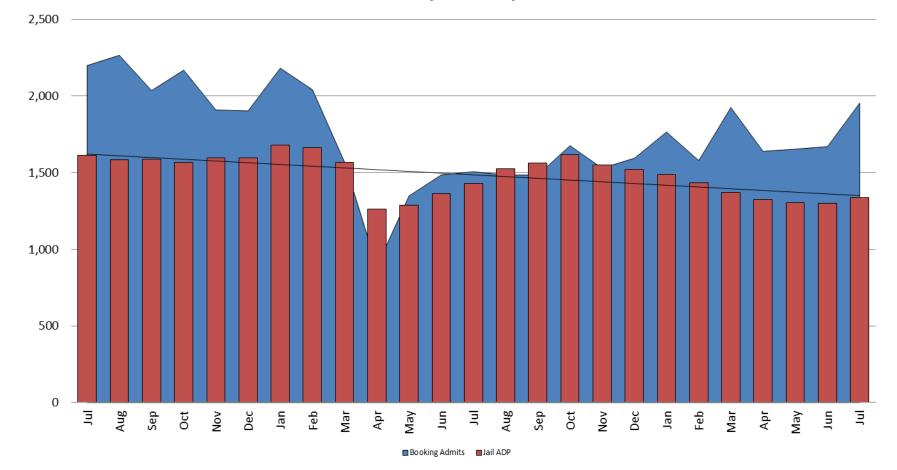
July 2019	July 2020	July 2021
1,614	1,430	1,340



working for you

*Beginning January 2018, Work Release program began transfer to Division of Corrections 6

This slide shows total monthly ADP for individuals in booking, detention, work release, jail annex, and out-of county (combined) (data obtained from detention facility) **Booking Admits & Total Monthly ADP (Jail):** July 2019 - present

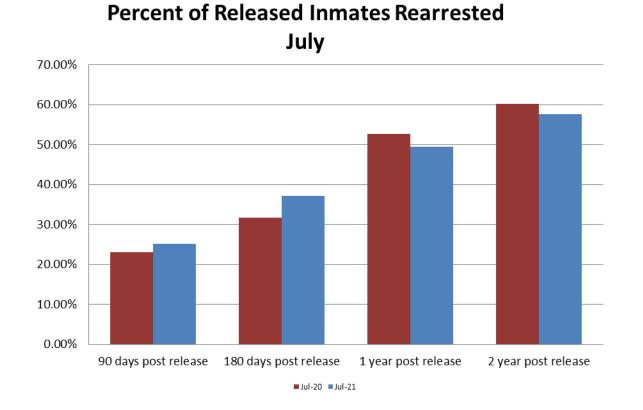


edgwick County...

working for you

7

(data obtained from detention facility)

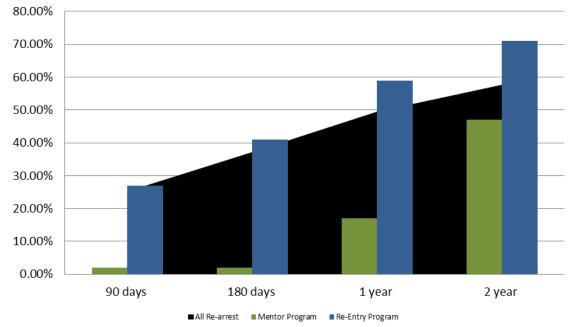


Month Year	90 Days	180 Days	1 Year	2 Years
July 2020	22.99%	31.67%	52.63%	60.15%
July 2021	25.14%	37.10%	49.42%	57.59%



Sedgwick County... working for you

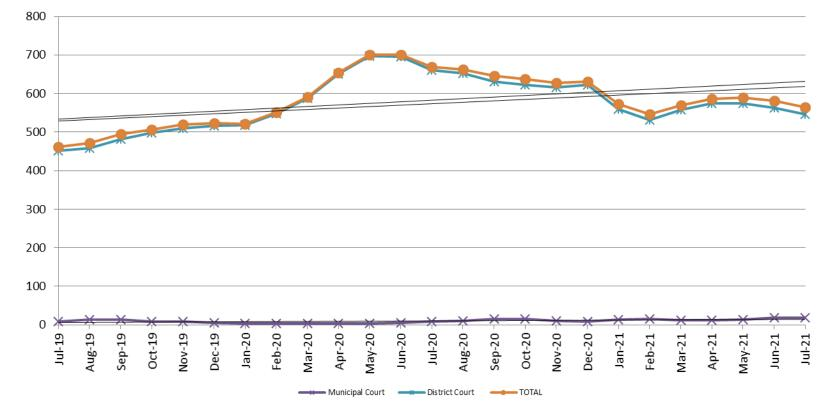
Recividism by Programs July 2021



July 2021	90 Days	180 Days	1 year	2 years
All Re-arrests	25.14%	37.10%	49.42%	57.59%
Mentor Program	2%	2%	17%	47%
Re-Entry Program	27%	41%	59%	71%



Pretrial Services Program (PSP) Monthly ADP: July 2019 - present

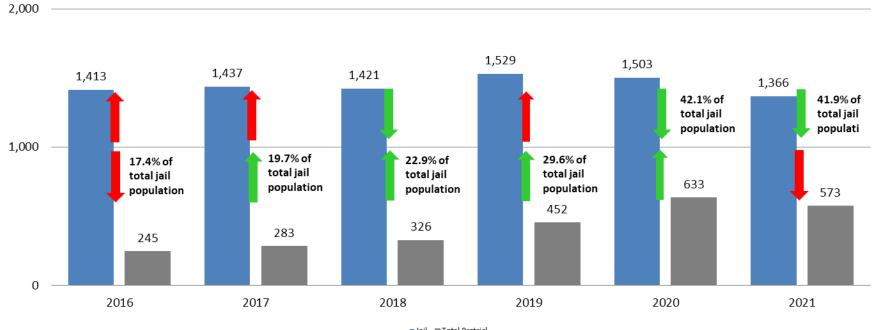


July	2019 ADP	2020 ADP	2021 ADP	2019 YTD Avg.	2020 YTD Avg.	2021 YTD Avg.
Muni. Court	9	8	18	13	4	14.7
Dist. Court	452	661	546	402	622	557.9
Total	461	669	564	416	627	572.7



Correlation: Total & PSP

Total Annual ADP: 2016 - present



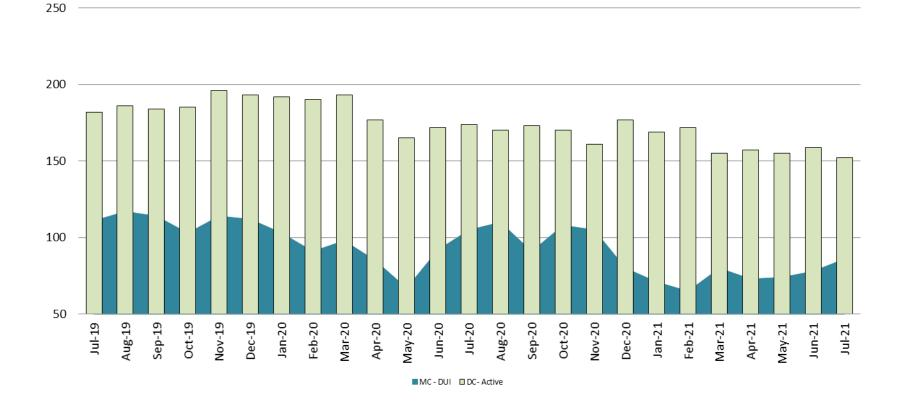
🔳 Jail 🛛 🔳 Total Pretrial



Arrows represent the overall increase/decrease of the population from year to year Jail includes individuals in booking, detention, work release and out-of county (combined) (data obtained from detention facility & Pretrial Services)

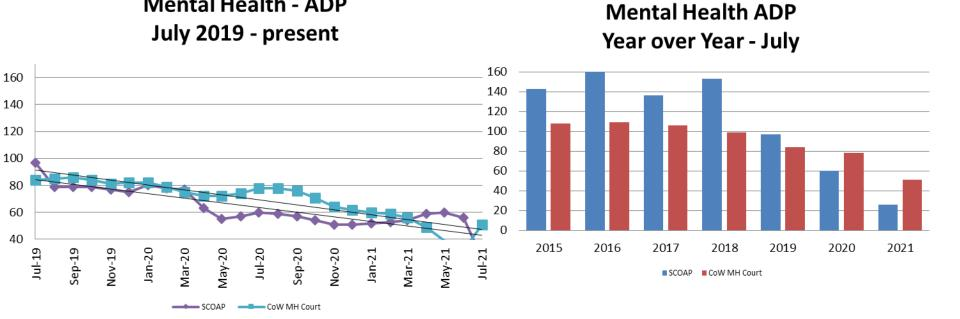
Diversion - Active Caseload

July 2019 - present



July	2019	2020	2021	2019 YTD Avg.	2020 YTD Avg.	2021 YTD Avg.
Muni. Court- DUI	111	105	86	100	92	75
Dist. Court- Active	182	174	152	192	180	160



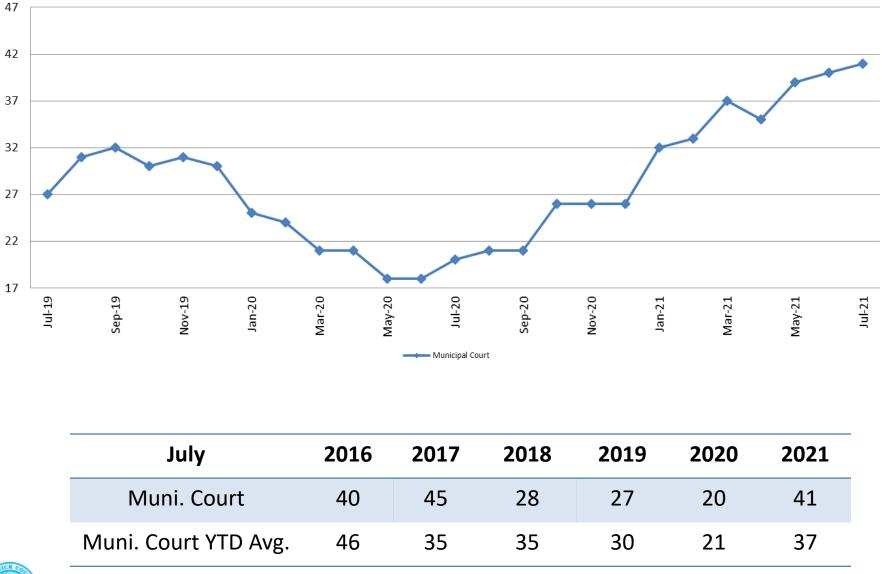


July	2019 ADP	2020 ADP	2021 ADP	2019 YTD Avg.	2020 YTD Avg.	2021 YTD Avg.
SCOAP	97	60	26	113	67	51
MH Court	84	78	51	101	76	49

Mental Health - ADP

(data obtained from COMCARE)

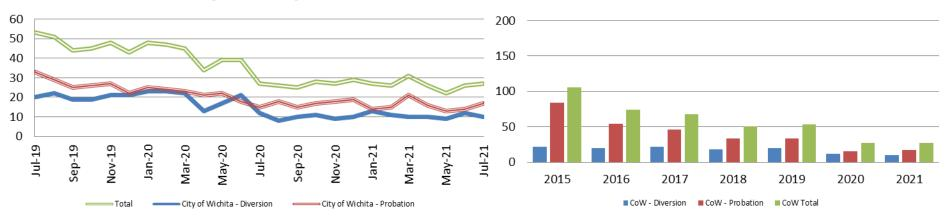
Day Reporting - Active Caseload July 2019 - present



Sedgwick County... working for you

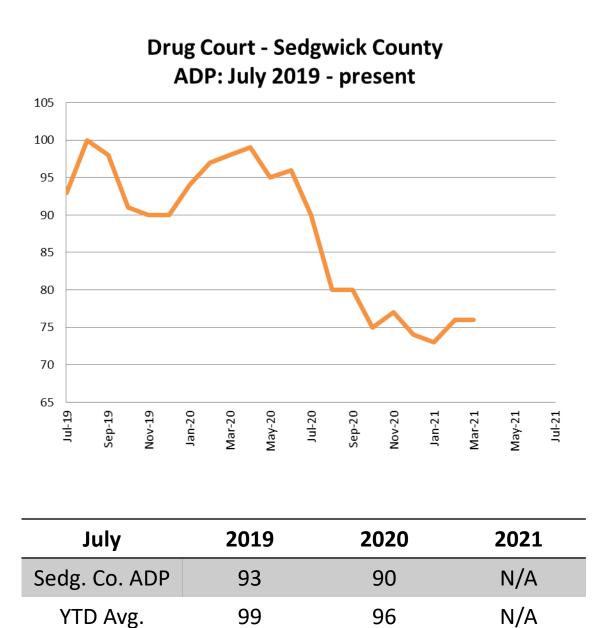
*District Court funding ended on 6/30/2016 (data obtained from DRC) Drug Court - City of Wichita ADP: July 2019 - present





July	2019	2020	2021
Diversion	20	12	10
Probation	33	15	17
Total	53	27	27







Sedgwick County...

working for you

Probation - Active Caseloads July 2019 - present

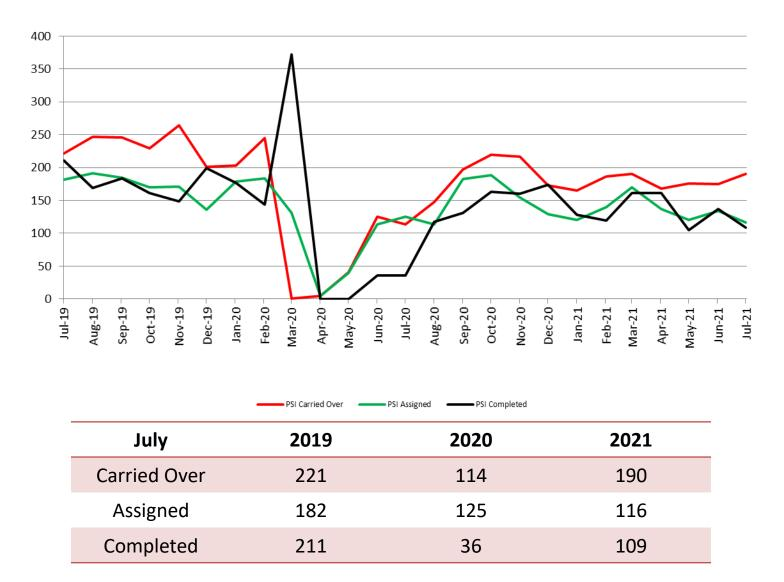


July	2019	2020	2021	2019 YTD Avg.	2020 YTD Avg.	2021 YTD Avg.
Dist. Court Probation	1,847	1,580	1,700	1,928	1,637	1,674
Muni. Court Probation	1,280	797	1,211	1,246	937	1,069



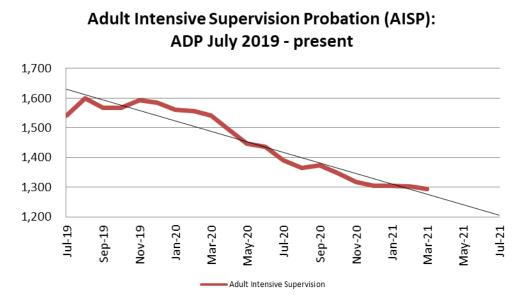
Sedgwick County... working for you

District Court Probation: Pre-Sentence Investigation July 2019 - present





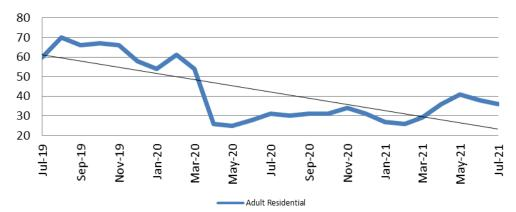
Community Corrections



Year	July	July YTD Avg.
2019	1,541	1,531
2020	1,390	1,489
2021	N/A	N/A

Adult Residential: ADP July 2019 - present

Year	July	July YTD Avg.
2019	60	64
2020	31	40
2021	36	33

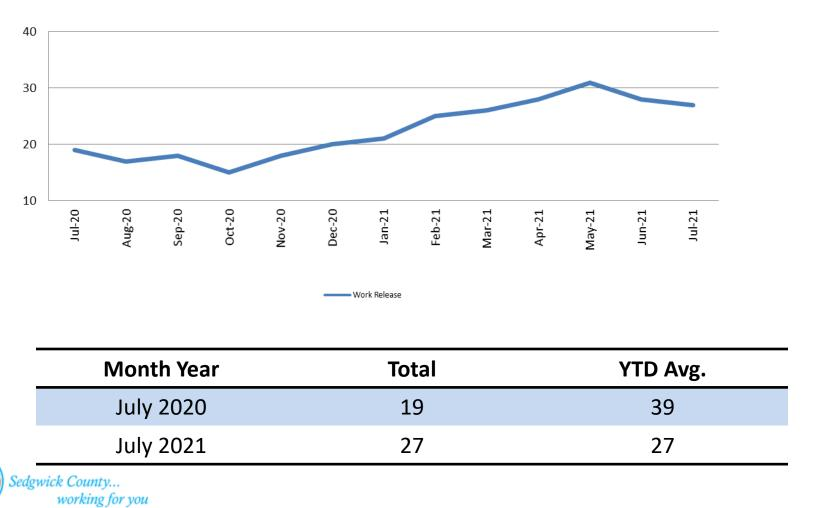




Sedgwick County... working for you

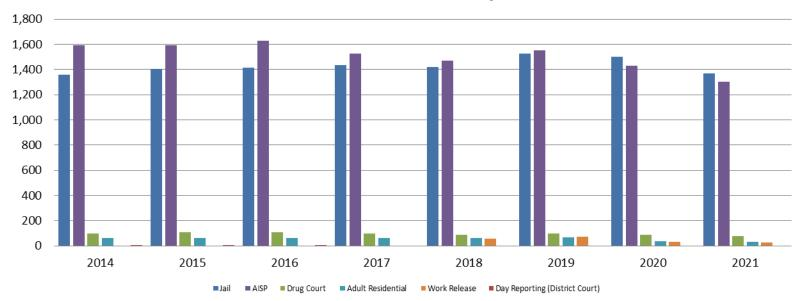
Community Corrections

Work Release: ADP July 2020 - present



(data obtained from SG CO Division of Corrections)

Correlation: Total & Sedgwick County Programs (Adult)



Total Annual ADP 2014 - present

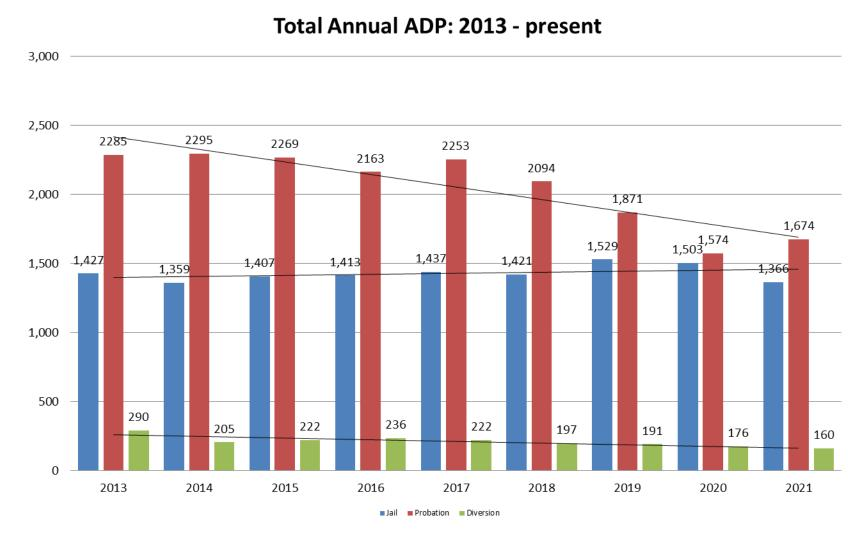
	2019	2020	2021
Jail	1,529	1,503	1,366
AISP	1,553	1,428	1,300
Drug Court	97	88	75
Adult Residential	65	36	33
Work Release	71	30	27
Day Reporting (DC)	0	0	0

Sedgwick County ...

working for you

Jail includes individuals in booking, detention, work release and out-of county (combined) (data obtained from detention facility, SG Dept. of Corrections, Pretrial Services, & CoW)

Correlation: Total & District Court Programs

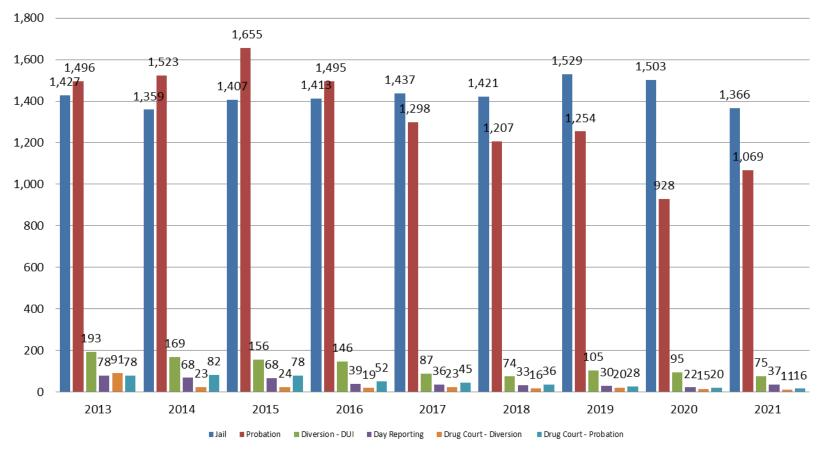




Jail includes individuals in booking, detention, work release and out-of county (combined) (data obtained from detention facility, DA's Office, & District Court)

<u>Correlation: Total & City of Wichita /</u> <u>Municipal Court Programs</u>

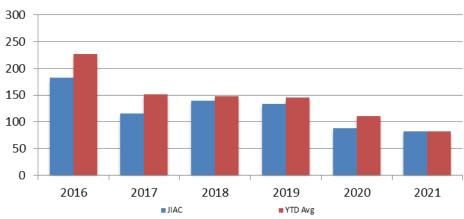
Total Annual ADP: 2013 - present





Juvenile

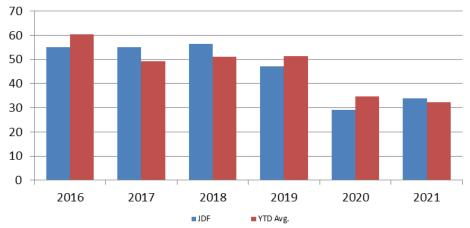
JIAC Intakes July 2016 - present



July	July YTD Avg.
55	60
55	49
56	51
47	51
29	35
34	32
	55 55 56 47 29

Year	July	July YTD Avg.
2016	182	227
2017	115	151
2018	139	148
2019	134	145
2020	88	111
2021	82	82

JDF ADP July 2016 - present

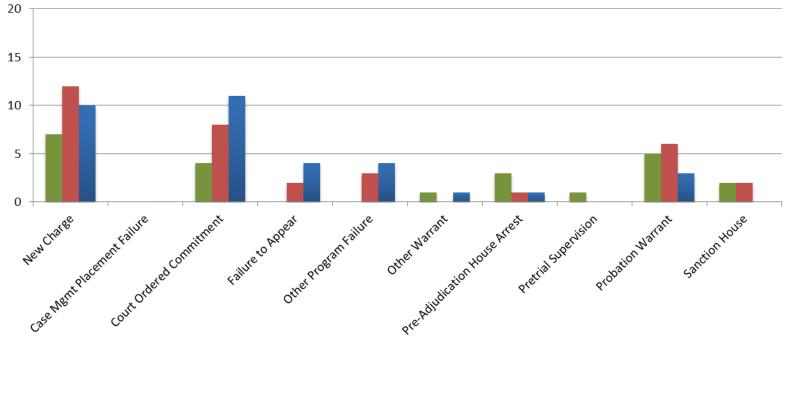


Sedgwick County...

working for you

(data obtained from SG CO Division of Corrections)

Reason for JDF Admits



May-21 Jun-21 Jul-21



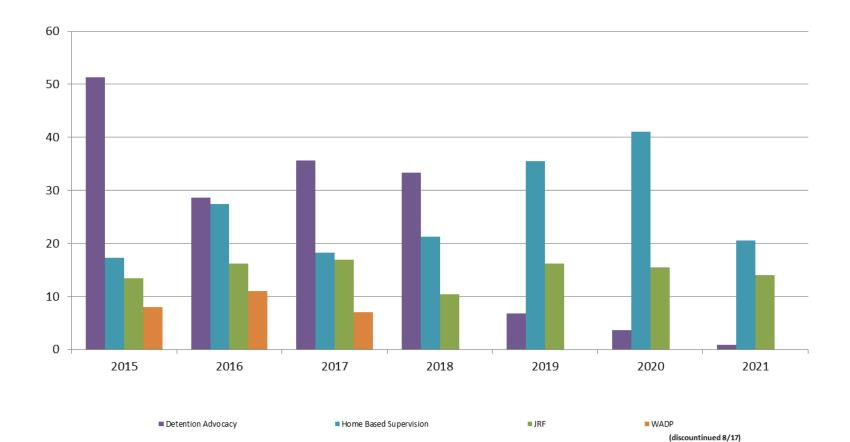
Reason for JDF Admits

Reason	July 2020	July 2021
New Charges	9	10
Case Management Placement Failures	0	0
Court Ordered Commitment	4	11
Failure to Appear	2	4
Other Program Failure	0	4
Other Warrant	2	1
Pre-Adjudication House Arrest	3	1
Pretrial Supervision	0	0
Probation Warrant	8	3
Sanction House	1	0



Juvenile Detention Alternatives

ADP: July 2015 - present



Sedgwick County... working for you

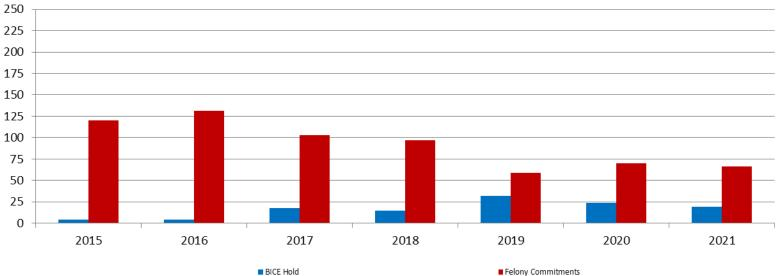
Juvenile Detention Services

July ADP	2018	2019	2020	2021
Juvenile Detention Facility	56	47	29	34
Juvenile Residential Facility	10	16	16	14
Home Based Supervision	21	36	41	21
Detention Advocacy Case Management Services	33	7	4	1
Weekend Alternative Detention Program (total)	0	N/A	N/A	N/A
July YTD AVERAGE	2018	2019	2020	2021
July YTD AVERAGE Juvenile Detention Facility	2018 51	2019 51	2020 35	2021 32
-				-
Juvenile Detention Facility	51	51	35	32
Juvenile Detention Facility Juvenile Residential Facility	51 12	51 14	35 17	32 11



Monthly Jail Snapshot: July 2021

Snapshots July 2015 - present



BICE Hold	
-----------	--

BICE Hold	2015	2016	2017	2018	2019	2020	2021
July	4	4	18	15	32	24	19
Felony Commitments	2015	2016	2017	2018	2019	2020	2021
July	120	131	103	97	59	70	66



June 2016 - present In the octor of the strain in the octor of the strain the st

Journal Entry Completion (Average Days)

June	2016	2017	2018	2019	2020	2021
Avg. Days	16	12	10	10	7	18
YTD Avg.	12	9	12.7	8	8	13



Sedgwick County... working for you