Criminal Justice Coordinating Council

Population Report & Program Trends

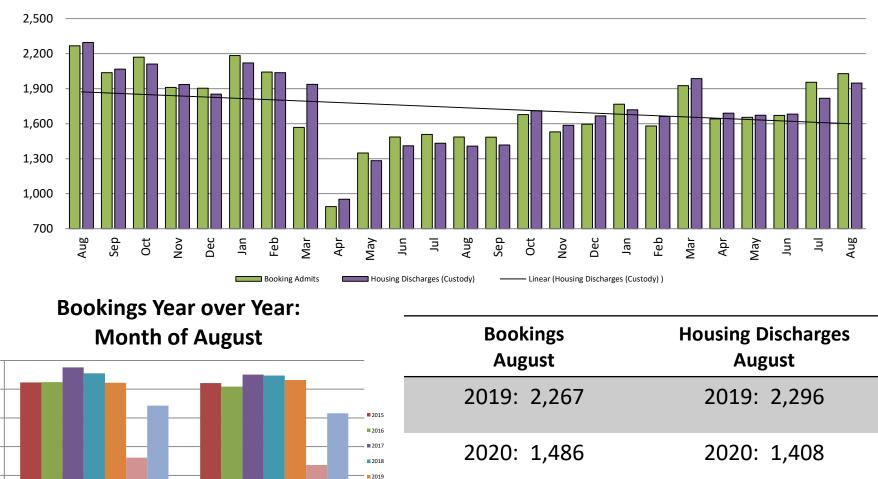
August 2021



Detention Facility

Booking Admits & Housing Discharges from Custody

August 2019 - present



2021: 2,029

2020

2021

Housing Discharges (Custody)

2,500

2,200

1,900

1,600

1,300

1,000

700

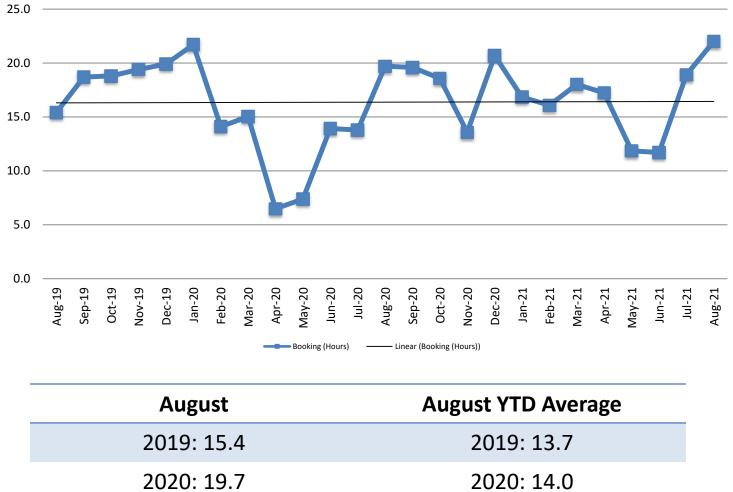
Booking Admits

working for you

Sedgwick County...

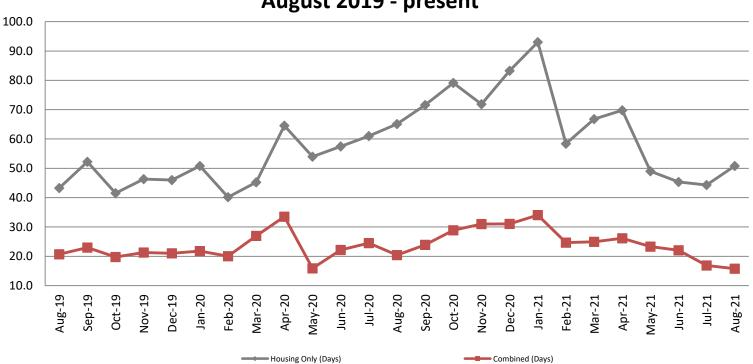
2021: 1,948

Average Length of Stay: Booking (Hours) August 2019 - present



 2021: 22.0
 2021: 16.6





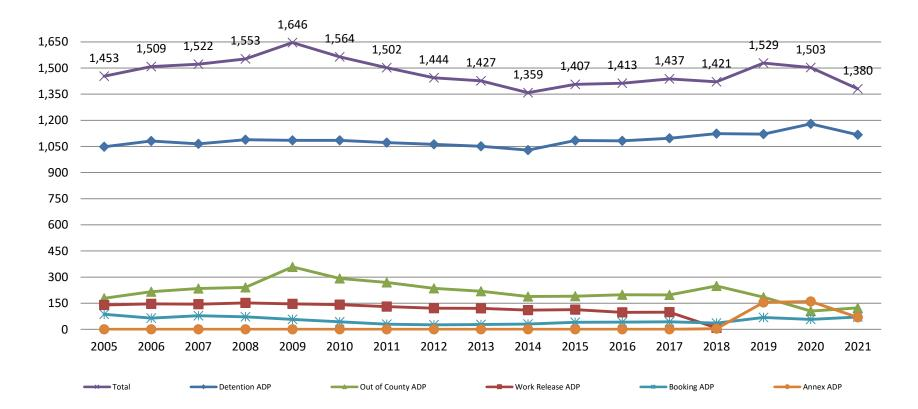
Average Length of Stay: Housing & Combined (Days)
August 2019 - present

Month Year	Housing Only	Housing YTD AVG	Combined Days	Combined YTD AVG
August 2019	43.3	39.8	20.7	20.4
August 2020	65.1	54.8	20.4	23.2
August 2021	50.8	59.7	15.8	23.5



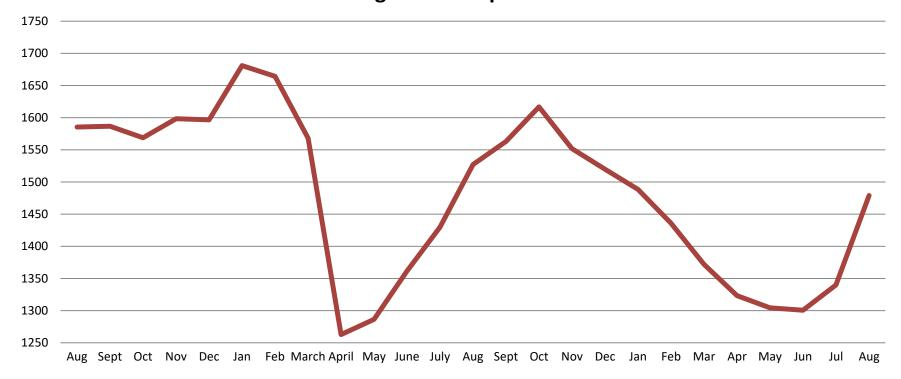
Jail: Annual Average Daily Population (ADP)

TRENDS: Booking, Detention, Work Release, & Out of County Annual ADP: 2005 - present





TOTAL MONTHLY ADP: JAIL (Booking, Detention Facility, Annex, & Out of County) August 2019 - present



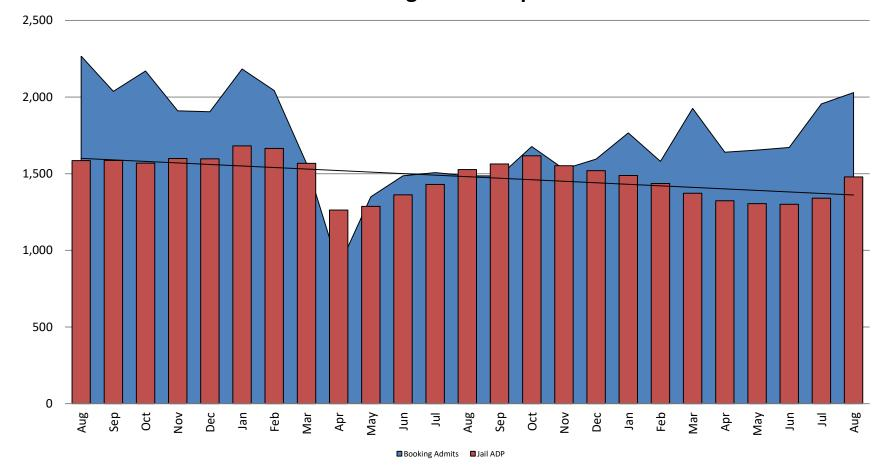
August 2019	August 2020	August 2021
1,585	1,527	1,479



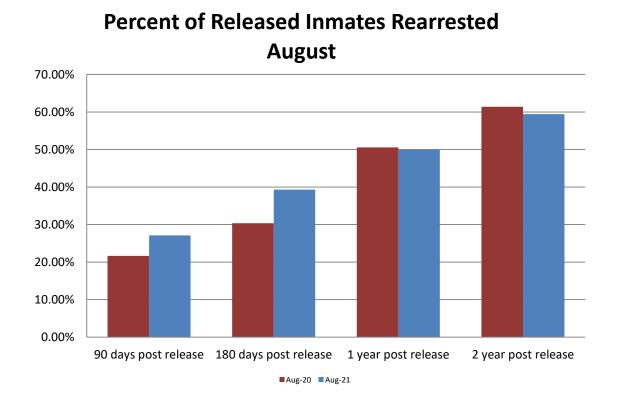
working for you

*Beginning January 2018, Work Release program began transfer to Division of Corrections 6

This slide shows total monthly ADP for individuals in booking, detention, work release, jail annex, and out-of county (combined) (data obtained from detention facility) Booking Admits & Total Monthly ADP (Jail): August 2019 - present



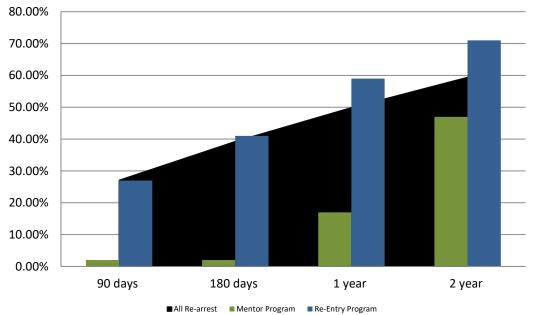
7



Month Year	90 Days	180 Days	1 Year	2 Years
August 2020	21.64%	30.33%	50.54%	61.41%
August 2021	27.11%	39.29%	49.92%	59.45%



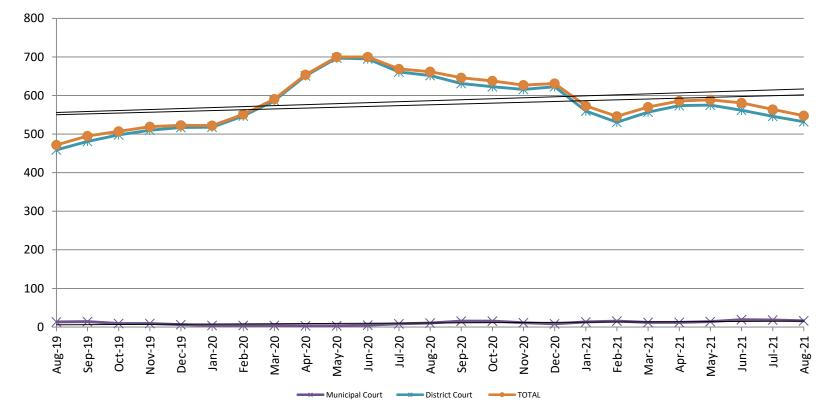
Recividism by Programs August 2021



August 2021	90 Days	180 Days	1 year	2 years
All Re-arrests	27.11%	39.29%	49.92%	59.45%
Mentor Program	2%	2%	17%	47%
Re-Entry Program	27%	41%	59%	71%



Pretrial Services Program (PSP) Monthly ADP: August 2019 - present

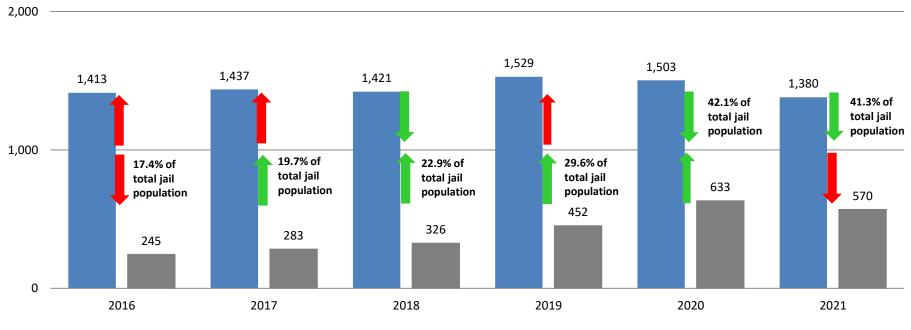


August	2019 ADP	2020 ADP	2021 ADP	2019 YTD Avg.	2020 YTD Avg.	2021 YTD Avg.
Muni. Court	13	10	16	13	5	14.9
Dist. Court	459	652	532	409	626	554.6
Total	472	662	548	423	631	569.6



Correlation: Total & PSP

Total Annual ADP: 2016 - present



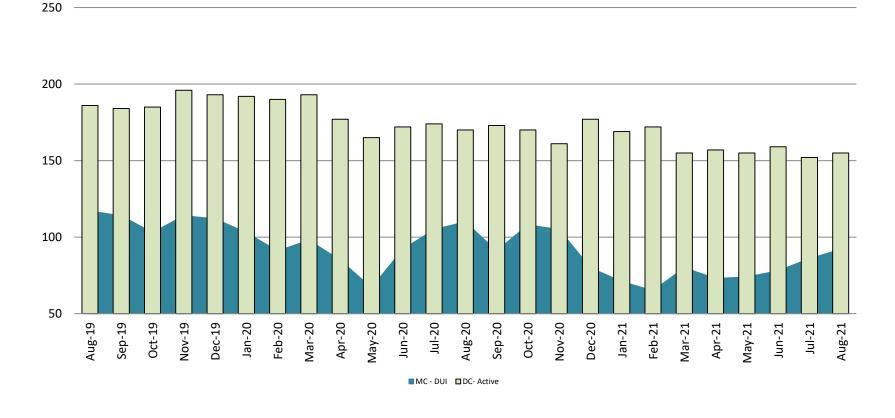
Jail Total Pretrial



Arrows represent the overall increase/decrease of the population from year to year Jail includes individuals in booking, detention, work release and out-of county (combined) (data obtained from detention facility & Pretrial Services)

Diversion - Active Caseload

August 2019 - present



August	2019	2020	2021	2019 YTD Avg.	2020 YTD Avg.	2021 YTD Avg.
Muni. Court- DUI	117	110	92	102	94	77
Dist. Court- Active	186	170	155	191	179	159



Mental Health - ADP August 2019 - present

Mental Health ADP Year over Year - August



August	2019 ADP	2020 ADP	2021 ADP	2019 YTD Avg.	2020 YTD Avg.	2021 YTD Avg.
SCOAP	79	59	24	108	66	48
MH Court	85	78	48	99	76	49

160

140

120

100

80

60

40

Aug-19

Oct-19

Dec-19

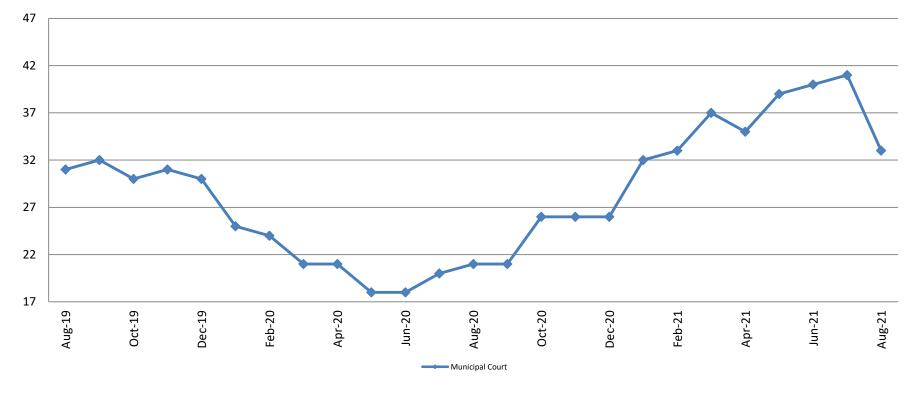
Feb-20

Apr-20

Jun-20

SCOAP

Day Reporting - Active Caseload August 2019 - present

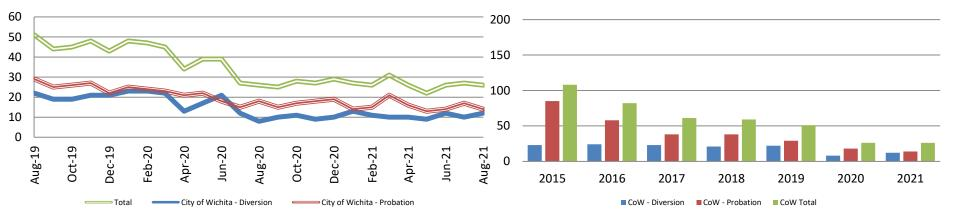


August	2016	2017	2018	2019	2020	2021
Muni. Court	31	40	33	31	21	33
Muni. Court YTD Avg.	44	35	35	30	21	36



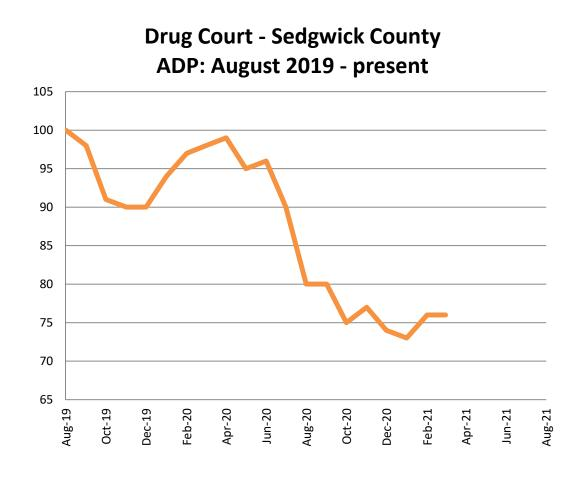
Sedgwick County... working for you Drug Court - City of Wichita ADP: August 2019 - present

Drug Court- City of Wichita Year over Year - August



August	2019	2020	2021
Diversion	22	8	12
Probation	29	18	14
Total	51	26	26





August	2019	2020	2021
Sedg. Co. ADP	100	80	N/A
YTD Avg.	99	94	N/A



Sedgwick County...

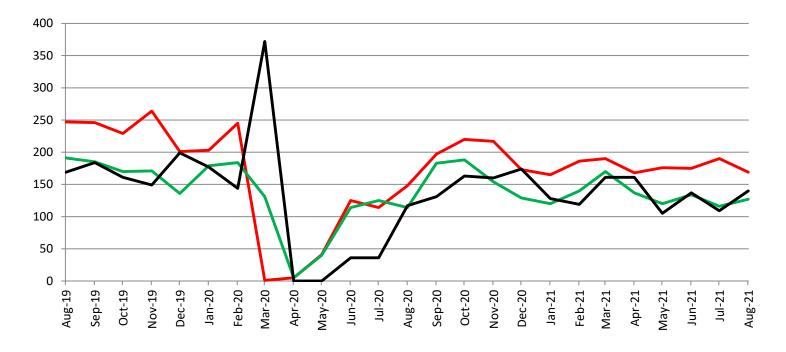
working for you

Probation - Active Caseloads August 2019 - present



August	2019	2020	2021	2019 YTD Avg.	2020 YTD Avg.	2021 YTD Avg.
Dist. Court Probation	1,846	1,567	1,889	1,918	1,629	1,701
Muni. Court Probation	1,296	828	1,078	1,252	924	1,070

District Court Probation: Pre-Sentence Investigation August 2019 - present



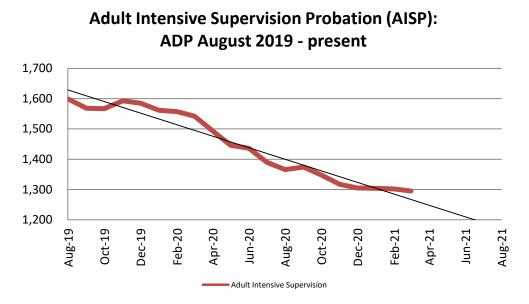
PSI Carried Over
 PSI Assigned

I Assigned PSI Completed

August	2019	2020	2021
Carried Over	247	148	169
Assigned	191	114	127
Completed	169	117	140



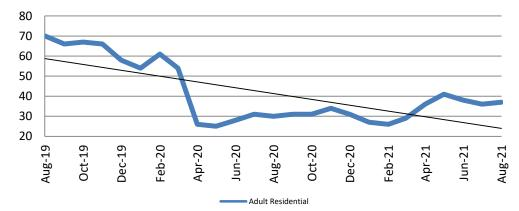
Community Corrections



Year	August	August YTD Avg.
2019	1,599	1,540
2020	1,366	1,474
2021	N/A	N/A

Adult Residential: ADP August 2019 - present

Year	August	August YTD Avg.
2019	70	65
2020	30	39
2021	37	34

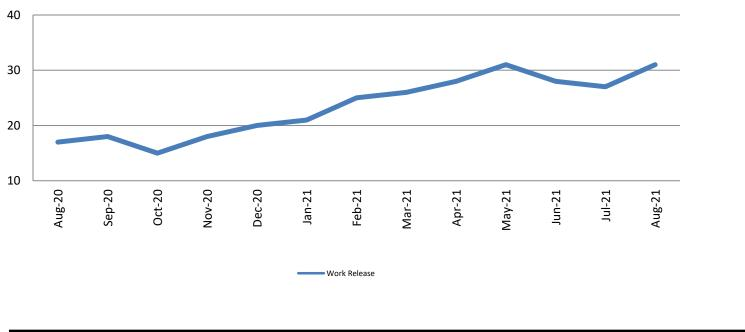




Sedgwick County... working for you

Community Corrections

Work Release: ADP August 2020 - present



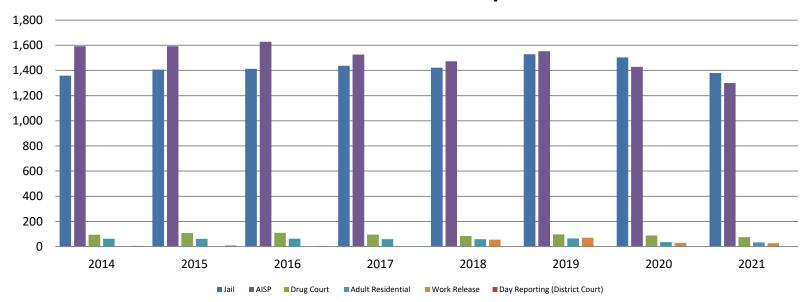
Month Year	Total	YTD Avg.
August 2020	17	37
August 2021	31	27



Sedgwick County...

working for you

Correlation: Total & Sedgwick County Programs (Adult)



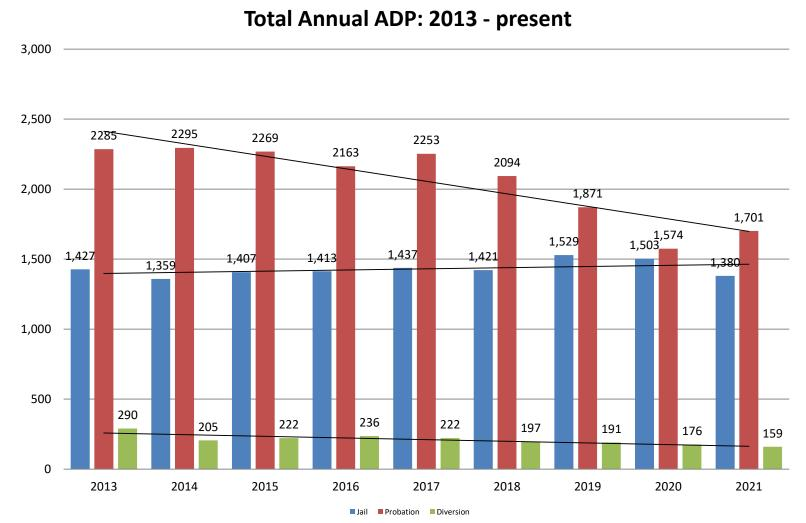
	2019	2020	2021
Jail	1,529	1,503	1,380
AISP	1,553	1,428	1,300
Drug Court	97	88	75
Adult Residential	65	36	34
Work Release	71	30	27
Day Reporting (DC)	0	0	0

Sedgwick County ...

working for you

Jail includes individuals in booking, detention, work release and out-of county (combined) (data obtained from detention facility, SG Dept. of Corrections, Pretrial Services, & CoW)

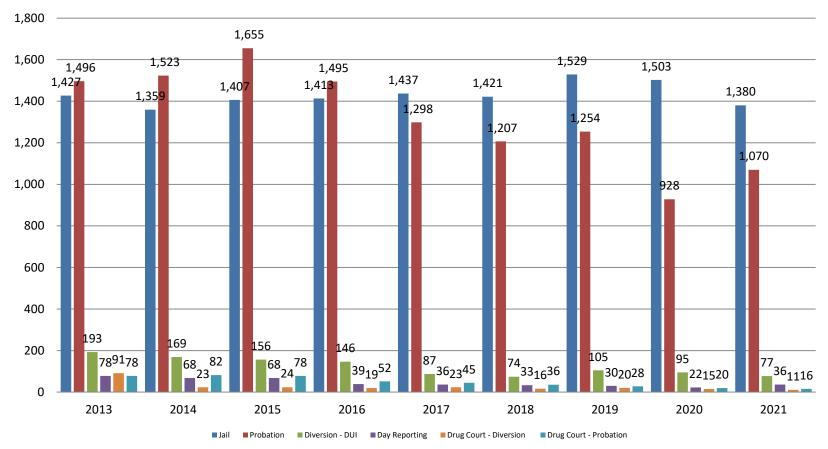
Correlation: Total & District Court Programs





<u>Correlation: Total & City of Wichita /</u> <u>Municipal Court Programs</u>

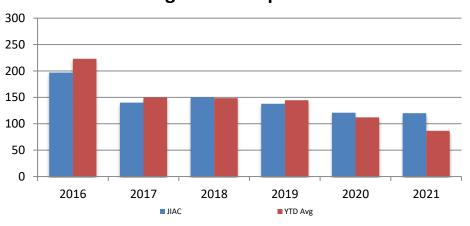
Total Annual ADP: 2013 - present





Juvenile

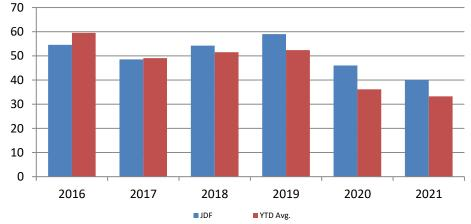
JIAC Intakes August 2016 - present



Year	August	August YTD Avg.
2016	55	60
2017	49	49
2018	54	52
2019	59	52
2020	46	36
2021	40	33

Year	August	August YTD Avg.
2016	197	223
2017	140	150
2018	150	148
2019	138	145
2020	121	112
2021	120	87

JDF ADP August 2016 - present

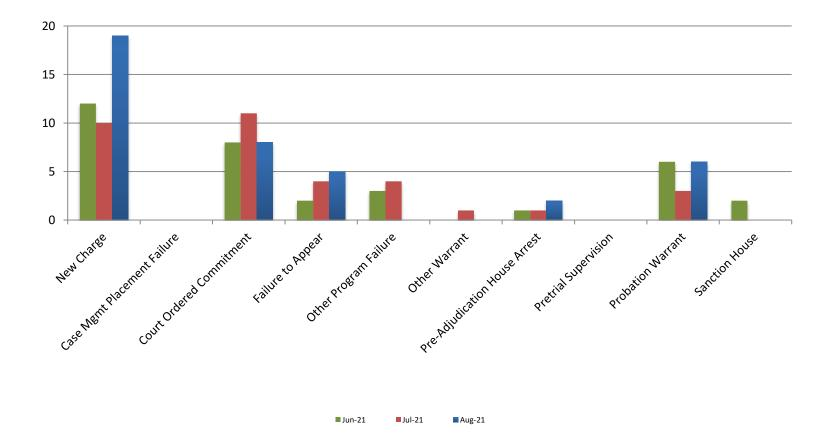


Sedgwick County...

working for you

(data obtained from SG CO Division of Corrections)

Reason for JDF Admits





(data obtained from SG CO Division of Corrections)

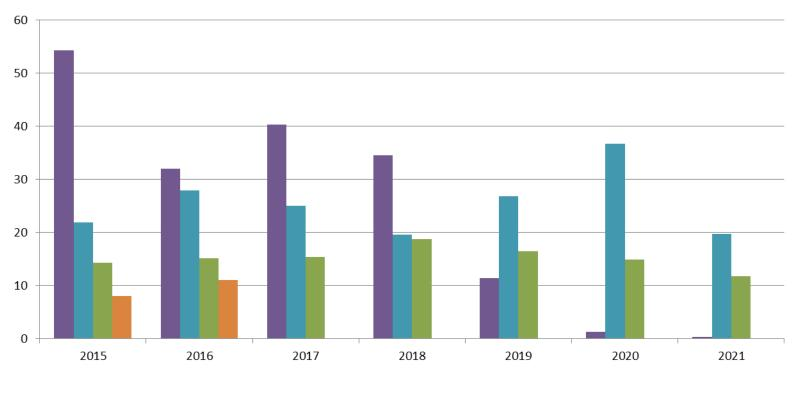
Reason for JDF Admits

Reason	August 2020	August 2021
New Charges	14	19
Case Management Placement Failures	0	0
Court Ordered Commitment	5	8
Failure to Appear	6	5
Other Program Failure	4	0
Other Warrant	0	0
Pre-Adjudication House Arrest	5	2
Pretrial Supervision	2	0
Probation Warrant	10	6
Sanction House	0	0



Juvenile Detention Alternatives

ADP: August 2015 - present



■ Detention Advocacy ■ Home Based Supervision ■ JRF ■ WADP

(discountinued 8/17)



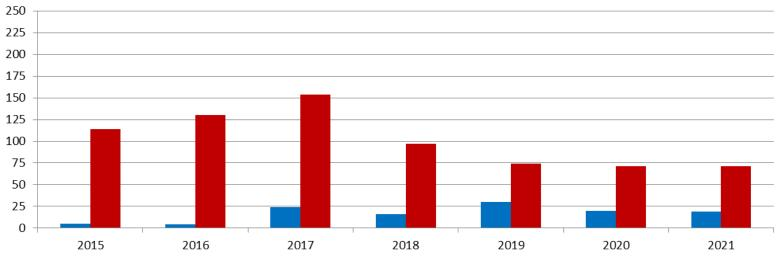
Juvenile Detention Services

August ADP	2018	2019	2020	2021
Juvenile Detention Facility	54	59	46	40
Juvenile Residential Facility	19	17	15	12
Home Based Supervision	20	27	37	20
Detention Advocacy Case Management Services	35	11	1	0
Weekend Alternative Detention Program (total)	0	N/A	N/A	N/A
August YTD AVERAGE	2018	2019	2020	2021
August YTD AVERAGE Juvenile Detention Facility	2018 52	2019 52	2020 36	2021 33
				-
Juvenile Detention Facility	52	52	36	33
Juvenile Detention Facility Juvenile Residential Facility	52 13	52 15	36 17	33 11



Monthly Jail Snapshot: August 2021

Snapshots August 2015 - present



BICE Hold

Felony Commitments

BICE Hold	2015	2016	2017	2018	2019	2020	2021
August	5	4	24	16	30	20	19
Felony Commitments	2015	2016	2017	2018	2019	2020	2021
August	114	130	154	97	74	71	71



Journal Entry Completion (Average Days) July 2016 - present

