Criminal Justice Coordinating Council

Population Report & Program Trends

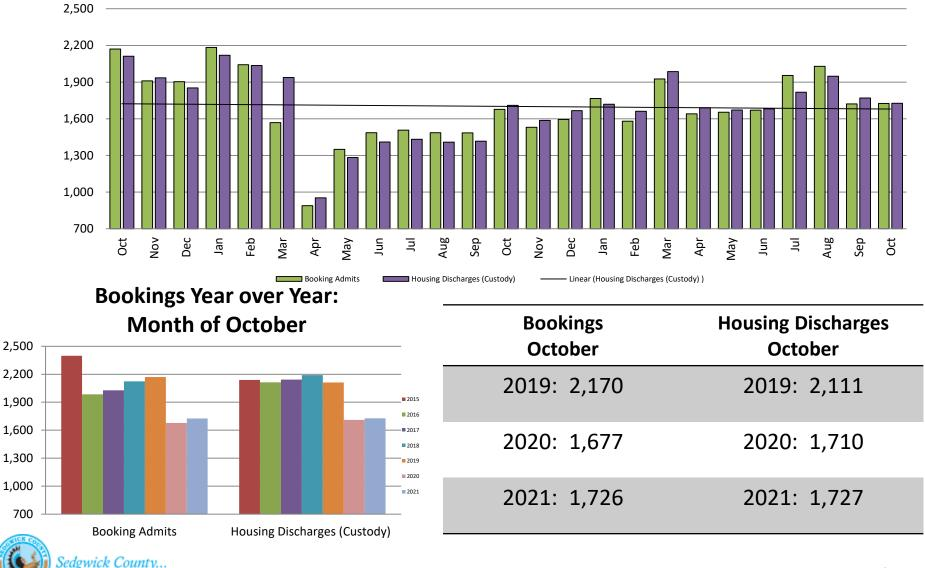
October 2021



Detention Facility

Booking Admits & Housing Discharges from Custody

October 2019 - present



working for you

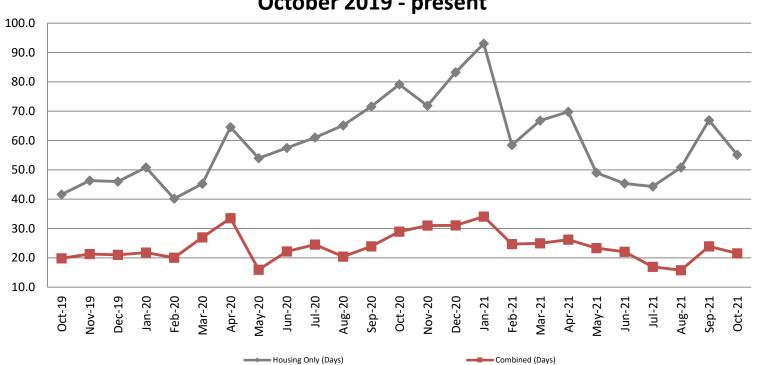
(data obtained from detention facility)

Average Length of Stay: Booking (Hours) **October 2019 - present**



October	October YTD Average
2019: 18.8	2019: 14.7
2020: 18.6	2020: 15.0
2021: 16.3	2021: 17.6





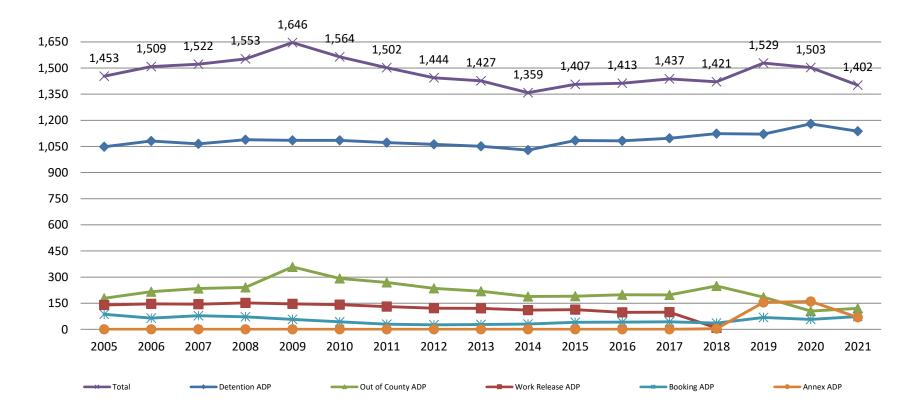
Average Length of Stay: Housing & Combined (Days)
October 2019 - present

Month Year	Housing Only	Housing YTD AVG	Combined Days	Combined YTD AVG
October 2019	41.6	41.2	19.8	20.6
October 2020	79.1	58.9	28.9	23.8
October 2021	55.1	59.9	21.5	23.3



Jail: Annual Average Daily Population (ADP)

TRENDS: Booking, Detention, Work Release, & Out of County Annual ADP: 2005 - present

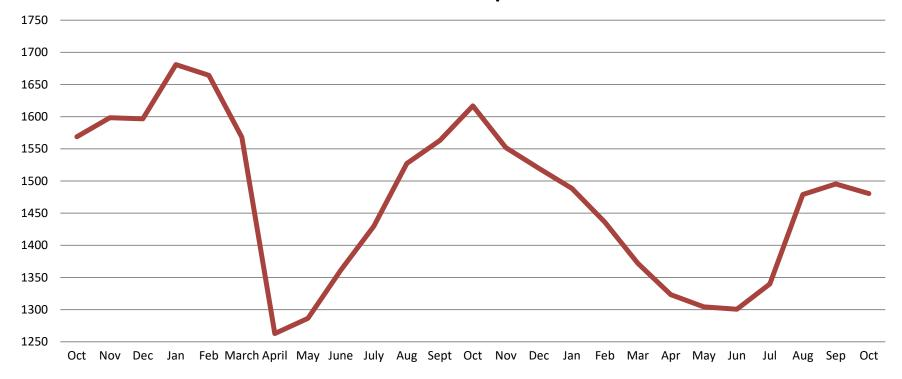




5

^{*}Beginning January 2018, Work Release program began transfer to Division of Correction (data obtained from detention facility)

TOTAL MONTHLY ADP: JAIL (Booking, Detention Facility, Annex, & Out of County) **October 2019 - present**



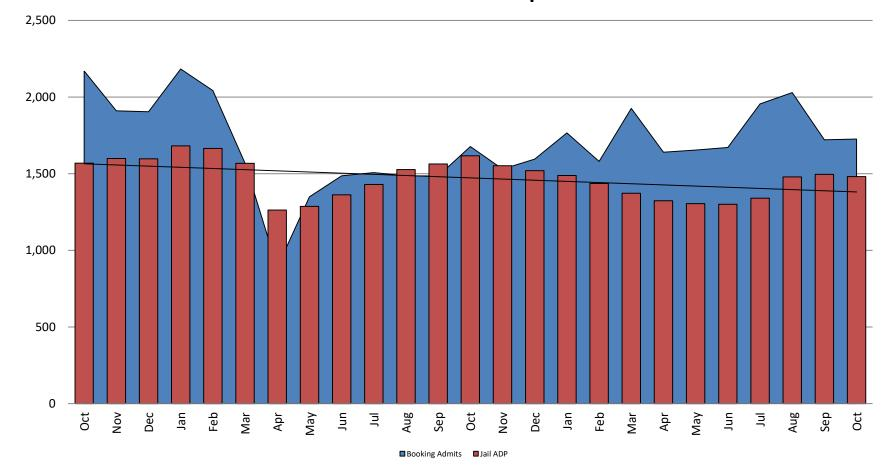
October 2019	October 2020	October 2021
1,569	1,617	1,481



working for you

*Beginning January 2018, Work Release program began transfer to Division of Corrections 6

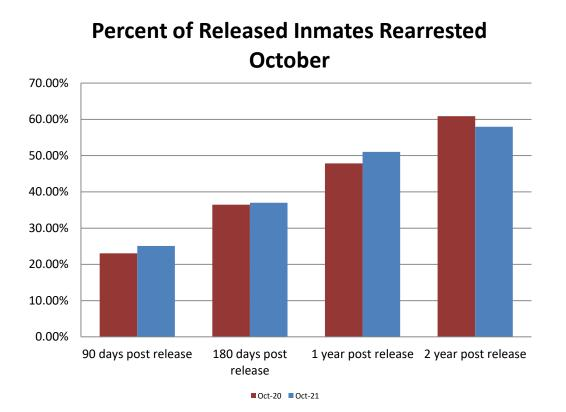
This slide shows total monthly ADP for individuals in booking, detention, work release, jail annex, and out-of county (combined) (data obtained from detention facility) Booking Admits & Total Monthly ADP (Jail): October 2019 - present





Jail includes individuals in booking, detention, work release and out-of county (combined) (data obtained from detention facility)

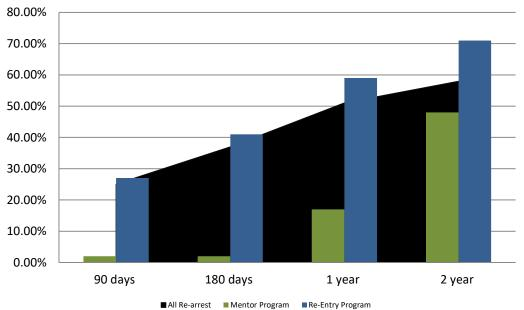
7



Month Year	90 Days	180 Days	1 Year	2 Years
October 2020	23.06%	36.45%	47.85%	60.90%
October 2021	25.07%	36.98%	51.05%	57.97%



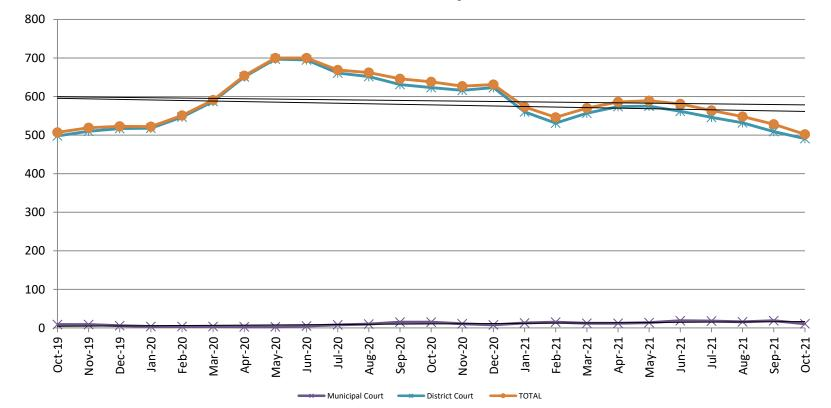
Recividism by Programs October 2021



October 2021	90 Days	180 Days	1 year	2 years
All Re-arrests	25.07%	36.98%	51.05%	57.97%
Mentor Program	2%	2%	17%	48%
Re-Entry Program	27%	41%	59%	71%



Pretrial Services Program (PSP) Monthly ADP: October 2019 - present

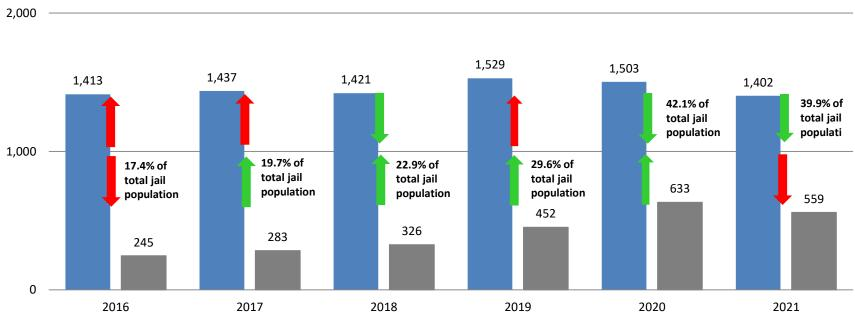


October	2019 ADP	2020 ADP	2021 ADP	2019 YTD Avg.	2020 YTD Avg.	2021 YTD Avg.
Muni. Court	9	15	11	13	7	14.9
Dist. Court	498	623	491	425	626	543.7
Total	507	638	502	439	633	558.7



Correlation: Total & PSP

Total Annual ADP: 2016 - present



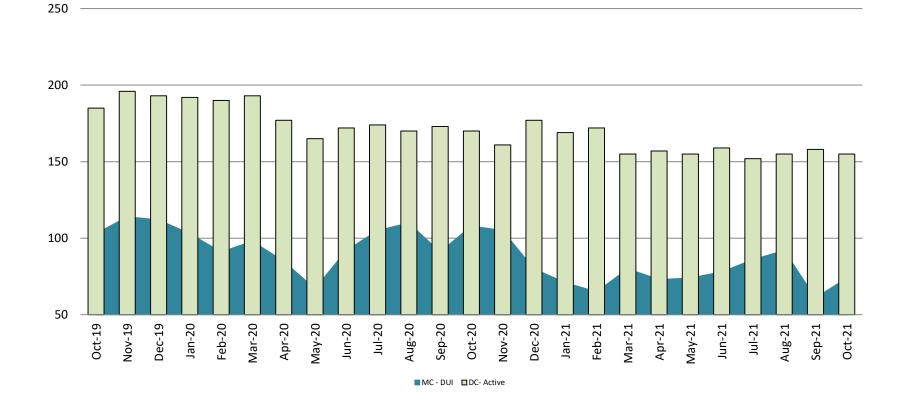
Jail Total Pretrial



Arrows represent the overall increase/decrease of the population from year to year Jail includes individuals in booking, detention, work release and out-of county (combined) (data obtained from detention facility & Pretrial Services)

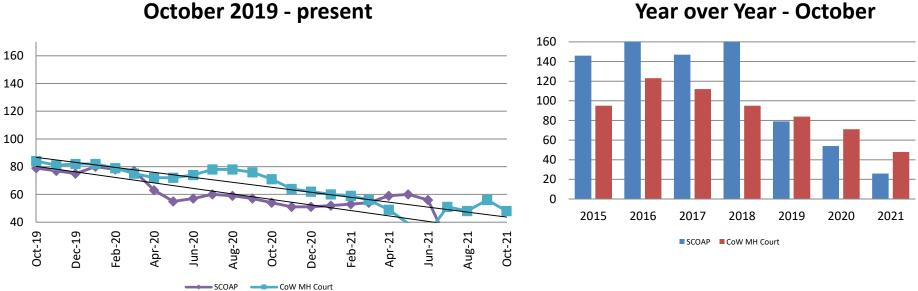
Diversion - Active Caseload

October 2019 - present



October	2019	2020	2021	2019 YTD Avg.	2020 YTD Avg.	2021 YTD Avg.
Muni. Court- DUI	103	108	74	103	95	75
Dist. Court- Active	185	170	155	190	178	159





Mental Health - ADP October 2019 - present

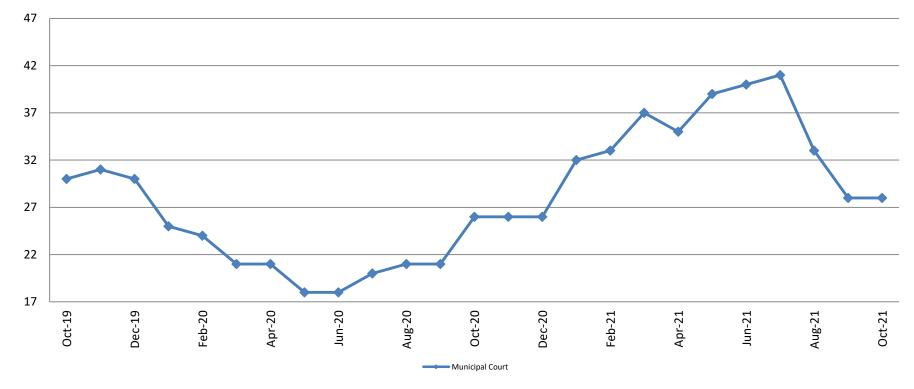
October	2019 ADP	2020 ADP	2021 ADP	2019 YTD Avg.	2020 YTD Avg.	2021 YTD Avg.
SCOAP	79	54	26	103	64	44
MH Court	84	71	48	96	76	50



(data obtained from COMCARE)

Mental Health ADP

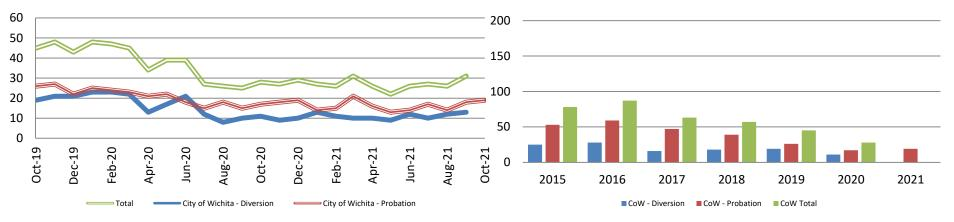
Day Reporting - Active Caseload October 2019 - present



October	2016	2017	2018	2019	2020	2021
Muni. Court	31	40	31	30	26	28
Muni. Court YTD Avg.	41	36	34	30	22	35



Drug Court - City of Wichita ADP: October 2019 - present Drug Court- City of Wichita Year over Year - October



October	2019	2020	2021
Diversion	19	11	N/A
Probation	26	17	19
Total	45	28	N/A



Drug Court - Sedgwick County ADP: October 2019 - present



October	2019	2020	2021
Sedg. Co. ADP	91	75	N/A
YTD Avg.	98	90	N/A



Sedgwick County...

working for you

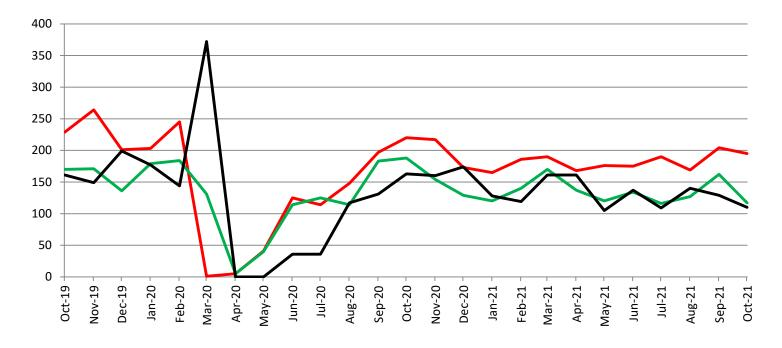
Probation - Active Caseloads October 2019 - present



October	2019	2020	2021	2019 YTD Avg.	2020 YTD Avg.	2021 YTD Avg.
Dist. Court Probation	1,820	1,455	1,754	1,900	1,594	1,713
Muni. Court Probation	1,307	916	1,009	1,258	918	1,060



District Court Probation: Pre-Sentence Investigation October 2019 - present



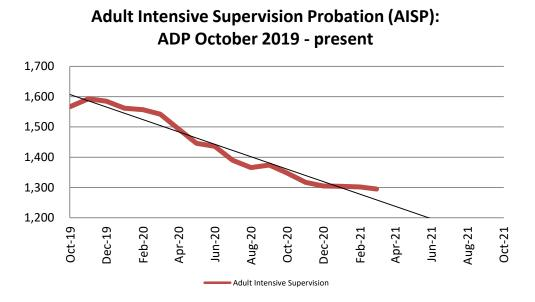
October	2019	2020	2021
Carried Over	229	220	195
Assigned	170	188	117
Completed	161	163	110

PSI Assigned PSI Completed

PSI Carried Over



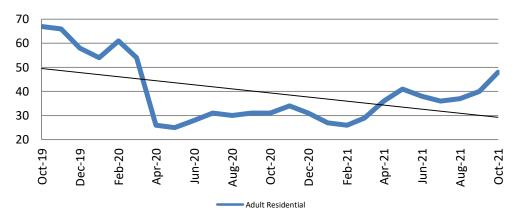
Community Corrections



Year	October	October YTD Avg.
2019	1,567	1,545
2020	1,348	1,451
2021	N/A	N/A

Adult Residential: ADP October 2019 - present

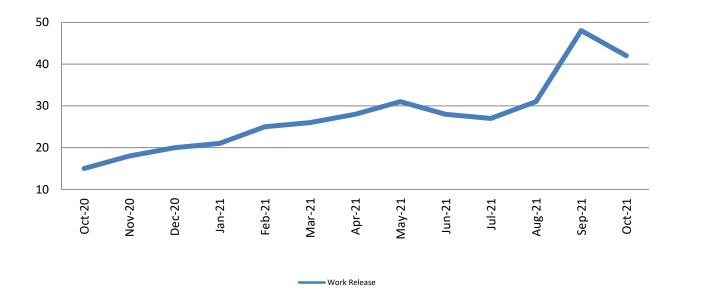
Year	October	October YTD Avg.
2019	67	65
2020	31	37
2021	48	36





Community Corrections

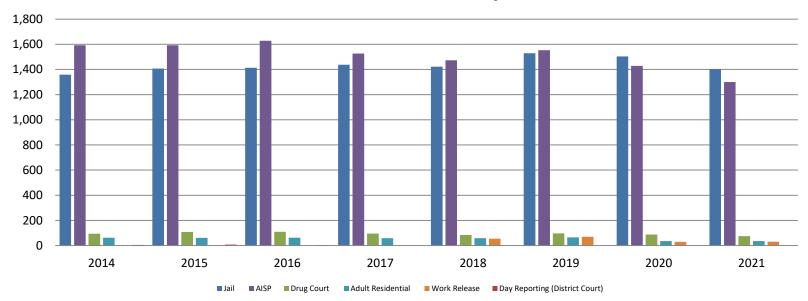
Work Release: ADP October 2020 - present



Month Year	Total	YTD Avg.
October 2020	15	33
October 2021	42	31

Sedgwick County...

Correlation: Total & Sedgwick County Programs (Adult)



Total Annual ADP 2014 - present

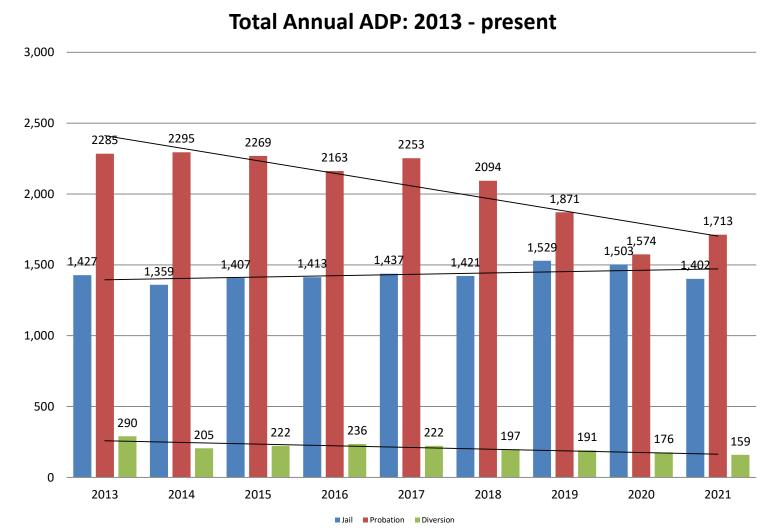
	2019	2020	2021
Jail	1,529	1,503	1,402
AISP	1,553	1,428	1,300
Drug Court	97	88	75
Adult Residential	65	36	36
Work Release	71	30	31
Day Reporting (DC)	0	0	0

Sedgwick County ...

working for you

Jail includes individuals in booking, detention, work release and out-of county (combined) (data obtained from detention facility, SG Dept. of Corrections, Pretrial Services, & CoW)

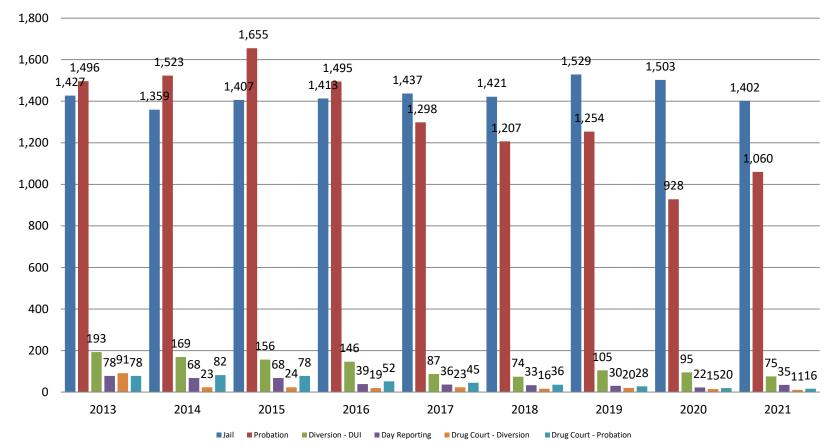
Correlation: Total & District Court Programs



Jail includes individuals in booking, detention, work release and out-of county (combined) (data obtained from detention facility, DA's Office, & District Court)

<u>Correlation: Total & City of Wichita /</u> <u>Municipal Court Programs</u>

Total Annual ADP: 2013 - present

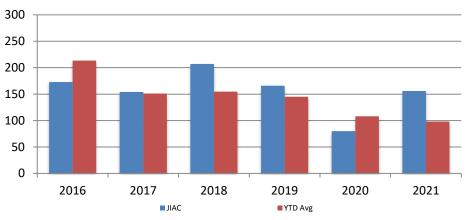




Jail includes individuals in booking, detention, work release and out-of county (combined) (data obtained from detention facility, CoW, & Pretrial Services)

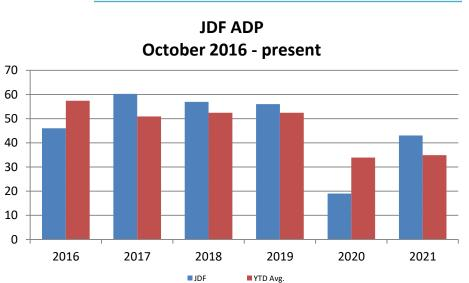
Juvenile

JIAC Intakes October 2016 - present



Year	October	October YTD Avg.
2016	46	57
2017	60	51
2018	57	52
2019	56	52
2020	19	34
2021	43	35

Year	October	October YTD Avg.
2016	173	214
2017	154	151
2018	207	155
2019	166	145
2020	80	108
2021	156	98

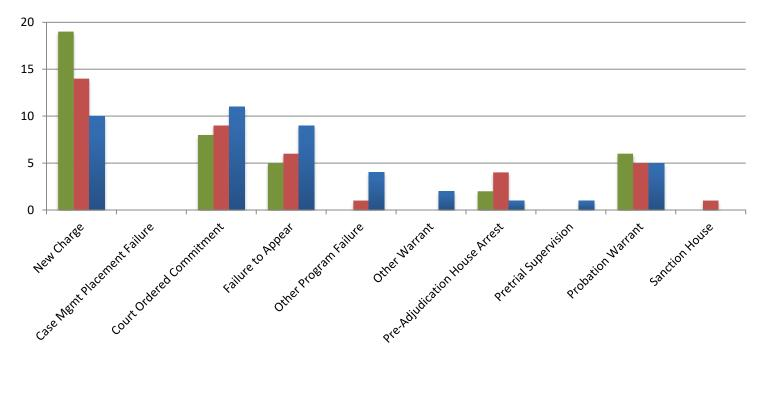


Sedgwick County ...

working for you

(data obtained from SG CO Division of Corrections)

Reason for JDF Admits



Aug-21 Sep-21 Oct-21



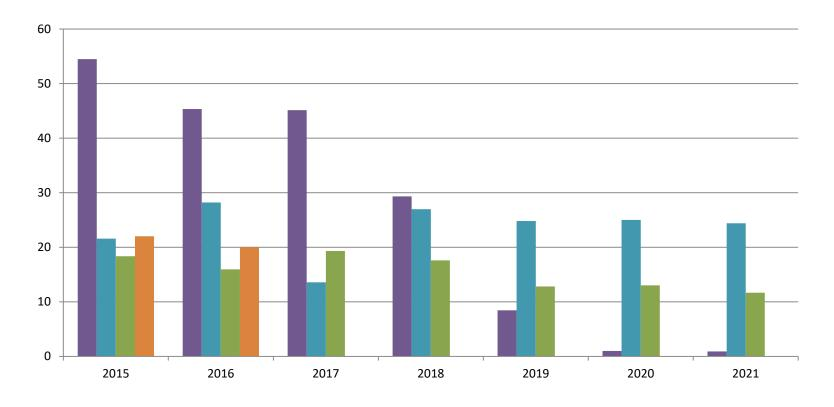
Reason for JDF Admits

Reason	October 2020	October 2021
New Charges	6	10
Case Management Placement Failures	0	0
Court Ordered Commitment	2	11
Failure to Appear	2	9
Other Program Failure	2	4
Other Warrant	0	2
Pre-Adjudication House Arrest	1	1
Pretrial Supervision	0	1
Probation Warrant	6	5
Sanction House	0	0



Juvenile Detention Alternatives

ADP: October 2015 - present







(data obtained from SG CO Div. of Corrections)

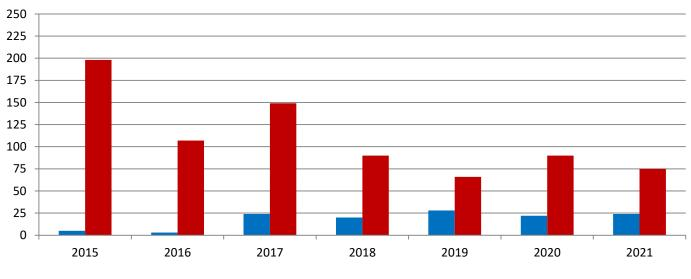
Juvenile Detention Services

October ADP	2018	2019	2020	2021
Juvenile Detention Facility	57	56	19	43
Juvenile Residential Facility	18	13	13	12
Home Based Supervision	27	25	25	24
Detention Advocacy Case Management Services	29	8	1	1
Weekend Alternative Detention Program (total)	0	N/A	N/A	N/A
October YTD AVERAGE	2018	2019	2020	2021
October YTD AVERAGE Juvenile Detention Facility	2018 52	2019 52	2020 34	2021 35
				-
Juvenile Detention Facility	52	52	34	35
Juvenile Detention Facility Juvenile Residential Facility	52 14	52 15	34 17	35 11



Monthly Jail Snapshot: October 2021

Snapshots October 2015 - present



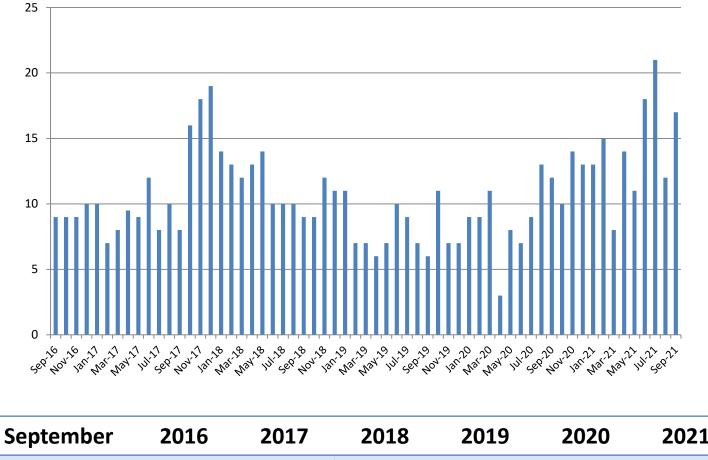
BICE Hold

Felony Commitments

BICE Hold	2015	2016	2017	2018	2019	2020	2021
October	5	3	24	20	28	22	24
Felony Commitments	2015	2016	2017	2018	2019	2020	2021
October	198	107	149	90	66	90	75



Journal Entry Completion (Average Days) September 2016 - present



September	2010	2017	2010	2015	2020	2021
Avg. Days	9	8	9	6	12	17
YTD Avg.	13	9	12	8	9	14

