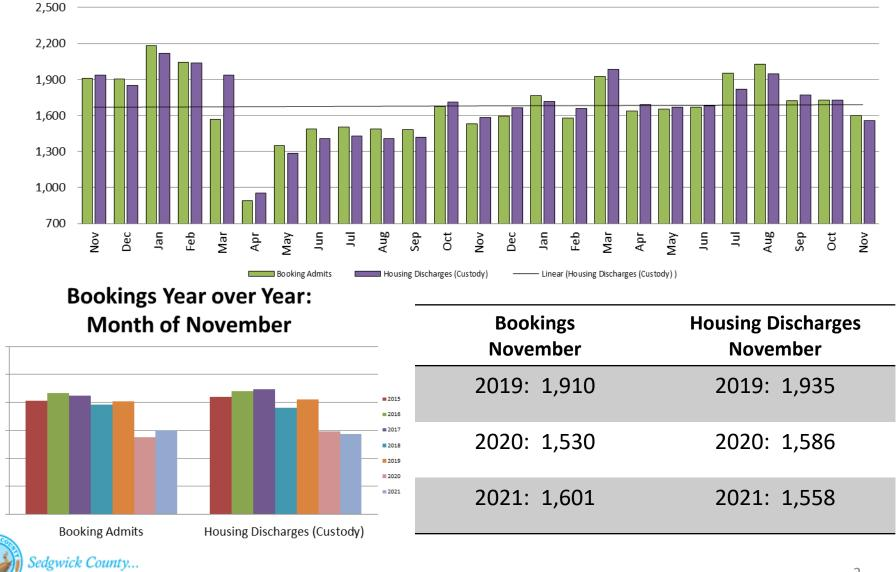
# **Criminal Justice Coordinating Council**

# Population Report & Program Trends

November 2021



#### Detention Facility Booking Admits & Housing Discharges from Custody November 2019 - present



2,500

2,200

1,900

1,600

1,300

1,000

700

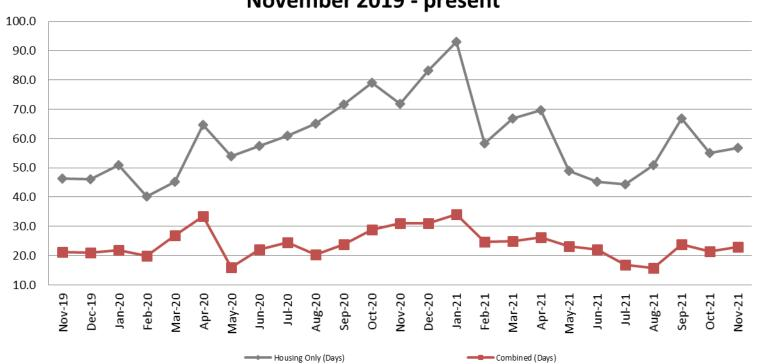
working for you

#### Average Length of Stay: Booking (Hours) November 2019 - present



November	November YTD Average
2019: 19.4	2019: 15.1
2020: 13.6	2020: 14.9
2021: 15.6	2021: 17.5





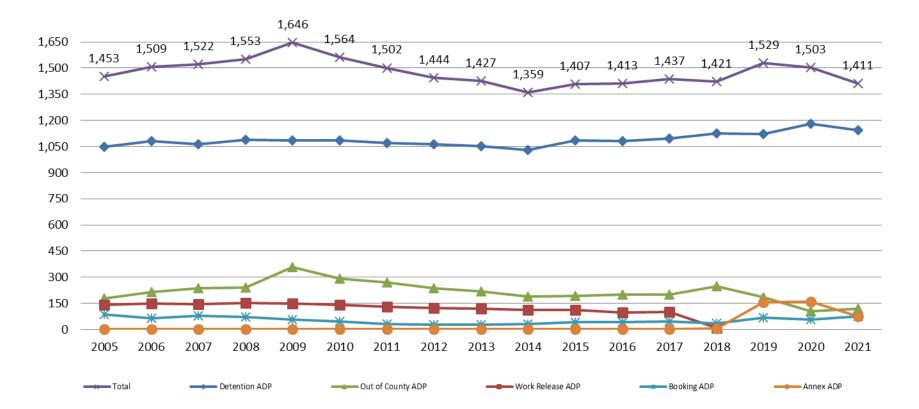
Average Length of Stay: Housing & Combined (Days)
November 2019 - present

Month Year	Housing Only	Housing YTD AVG	Combined Days	Combined YTD AVG
November 2019	46.3	41.7	21.3	20.6
November 2020	71.9	60.1	31.0	24.5
November 2021	56.9	59.7	22.9	23.3



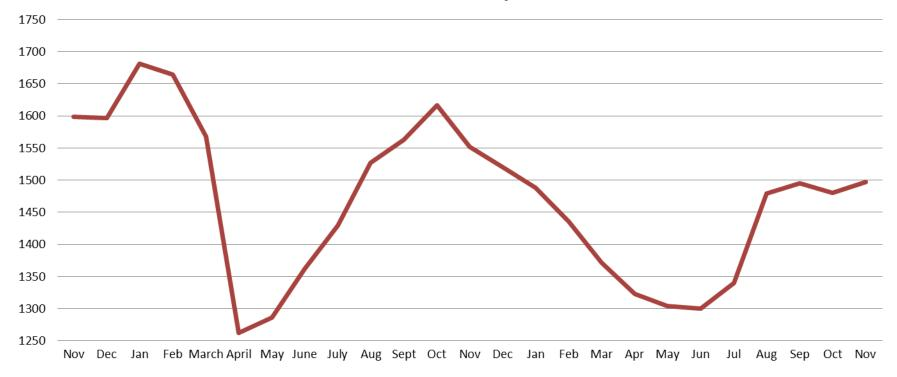
# Jail: Annual Average Daily Population (ADP)

TRENDS: Booking, Detention, Work Release, & Out of County Annual ADP: 2005 - present





#### **TOTAL MONTHLY ADP: JAIL** (Booking, Detention Facility, Annex, & Out of County) November 2019 - present



November 2019	November 2020	November 2021
1,598	1,552	1,497

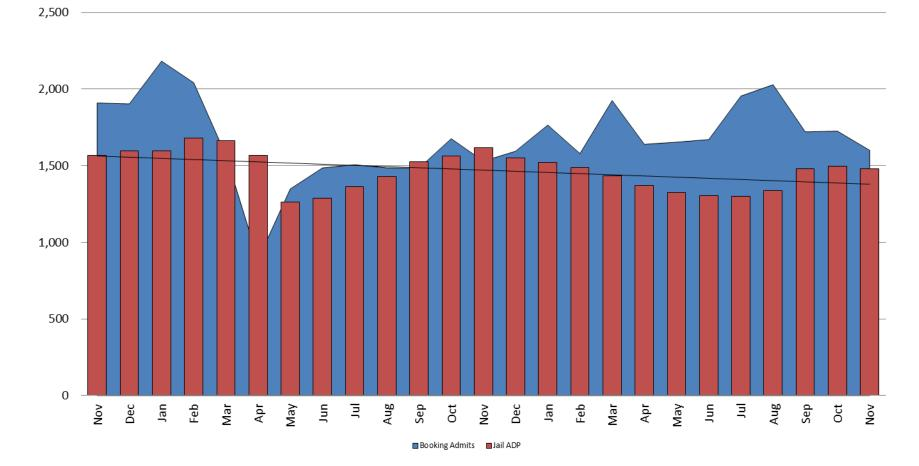


working for you

\*Beginning January 2018, Work Release program began transfer to Division of Corrections 6

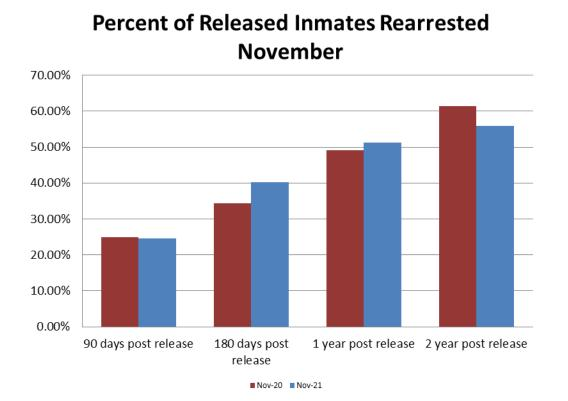
This slide shows total monthly ADP for individuals in booking, detention, work release, jail annex, and out-of county (combined) (data obtained from detention facility)

#### Booking Admits & Total Monthly ADP (Jail): November 2019 - present



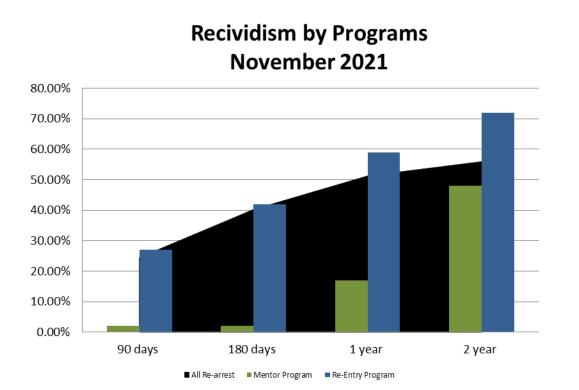


7



Month Year	90 Days	180 Days	1 Year	2 Years
November 2020	24.92%	34.44%	49.16%	61.33%
November 2021	24.51%	40.26%	51.26%	55.94%

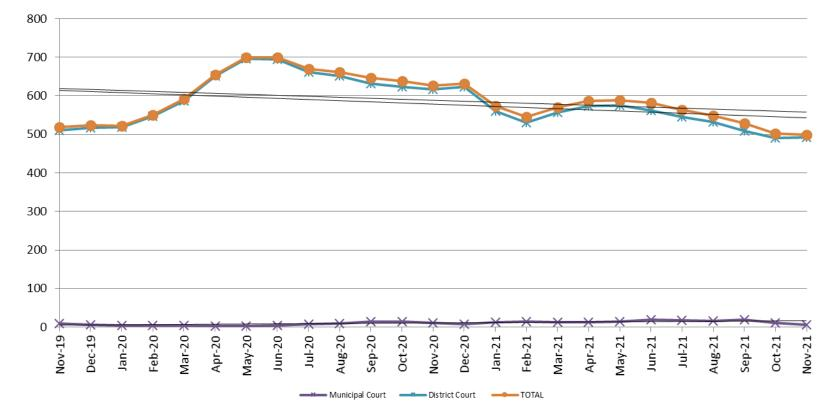




November 2021	90 Days	180 Days	1 year	2 years
All Re-arrests	24.41%	40.26%	51.26%	55.94%
Mentor Program	2%	2%	17%	48%
Re-Entry Program	27%	42%	59%	72%



Pretrial Services Program (PSP) Monthly ADP: November 2019 - present

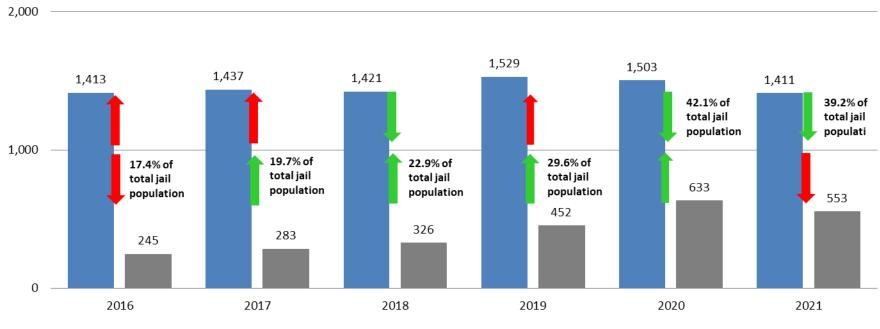


November	2019 ADP	2020 ADP	2021 ADP	2019 YTD Avg.	2020 YTD Avg.	2021 YTD Avg.
Muni. Court	9	11	6	12	7	14.1
Dist. Court	510	616	492	433	625	539
Total	519	627	498	446	633	553.2



### **Correlation: Total & PSP**

#### Total Annual ADP: 2016 - present



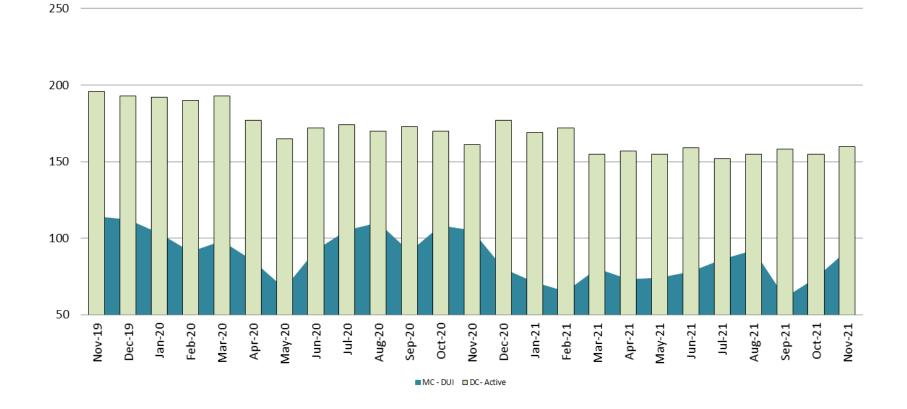
🔳 Jail 🔳 Total Pretrial



Arrows represent the overall increase/decrease of the population from year to year Jail includes individuals in booking, detention, work release and out-of county (combined) (data obtained from detention facility & Pretrial Services)

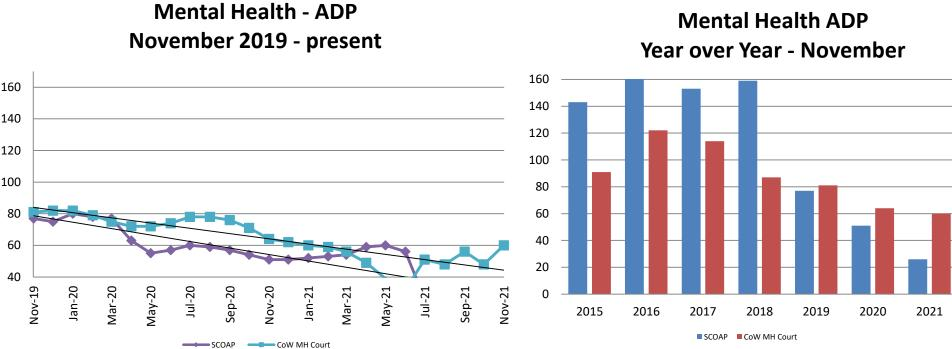
#### **Diversion - Active Caseload**

November 2019 - present



November	2019	2020	2021	2019 YTD Avg.	2020 YTD Avg.	2021 YTD Avg.
Muni. Court- DUI	114	105	92	104	96	77
Dist. Court- Active	196	161	160	190	176	159

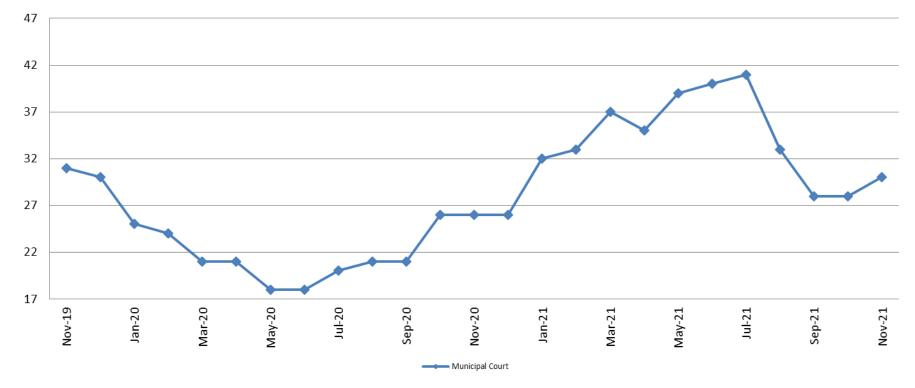




November	2019 ADP	2020 ADP	2021 ADP	2019 YTD Avg.	2020 YTD Avg.	2021 YTD Avg.
SCOAP	77	51	26	100	63	42
MH Court	81	64	60	95	75	51



#### **Day Reporting - Active Caseload** November 2019 - present

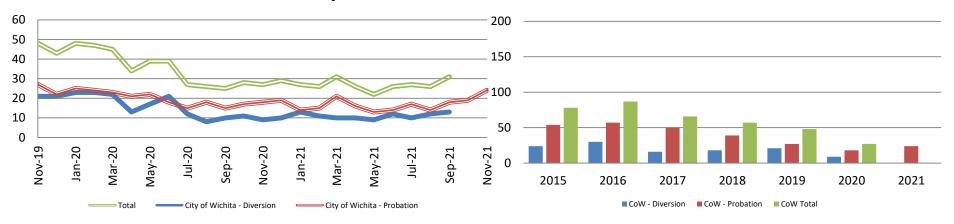


November	2016	2017	2018	2019	2020	2021
Muni. Court	28	36	30	31	26	30
Muni. Court YTD Avg.	40	36	34	30	22	34



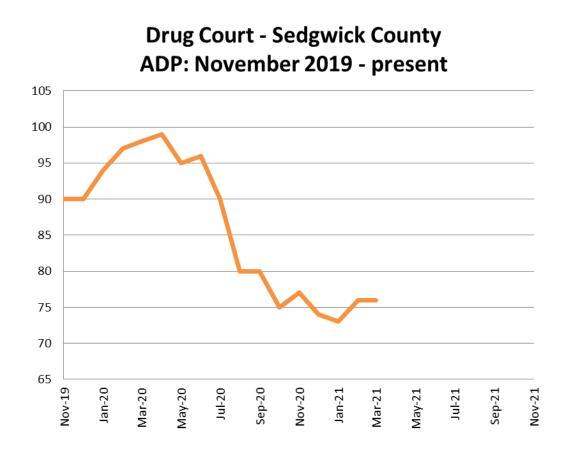
Drug Court - City of Wichita ADP: November 2019 - present

#### Drug Court- City of Wichita Year over Year - November



November	2019	2020	2021
Diversion	21	9	N/A
Probation	27	18	24
Total	48	27	N/A





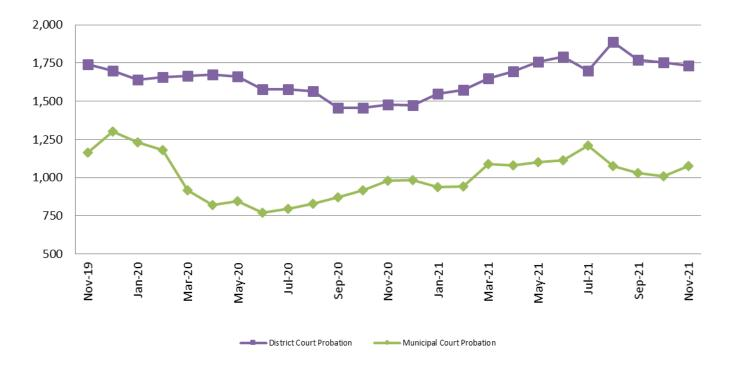
November	2019	2020	2021
Sedg. Co. ADP	90	77	N/A
YTD Avg.	97	89	N/A



Sedgwick County...

working for you

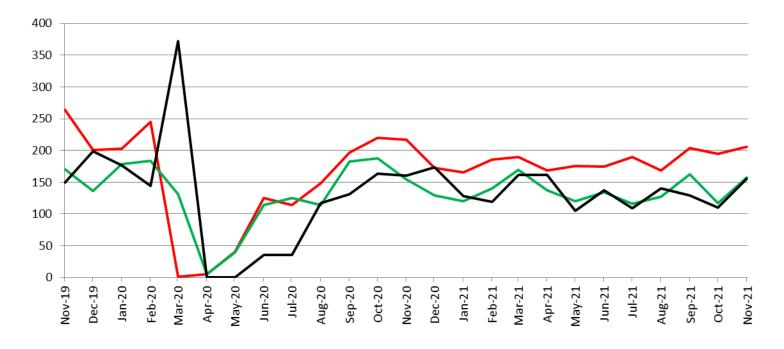
#### Probation - Active Caseloads November 2019 - present



November	2019	2020	2021	2019 YTD Avg.	2020 YTD Avg.	2021 YTD Avg.
Dist. Court Probation	1,743	1,478	1,733	1,886	1,583	1,715
Muni. Court Probation	1,165	980	1,078	1,250	923	1,062



#### District Court Probation: Pre-Sentence Investigation November 2019 - present



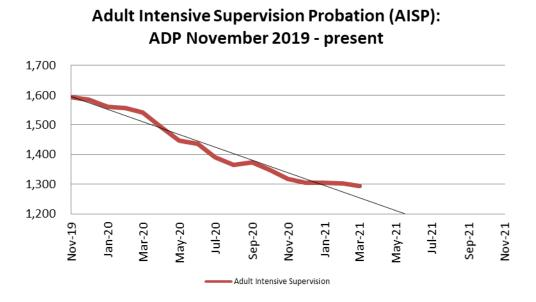
November	2019	2020	2021
Carried Over	264	217	206
Assigned	171	154	157
Completed	149	160	155

PSI Assigned PSI Completed

PSI Carried Over



### **Community Corrections**



Year	November	November YTD Avg.
2019	1,593	1,550
2020	1,317	1,439
2021	N/A	N/A

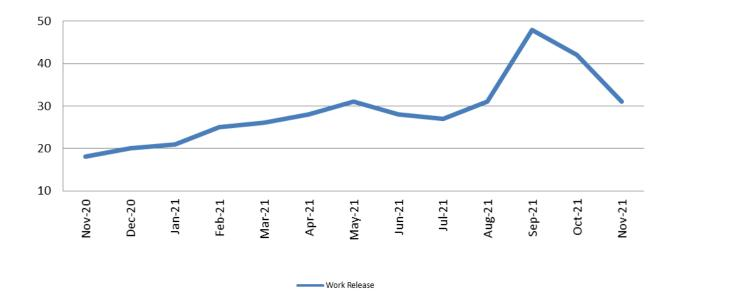
#### Adult Residential: ADP November 2019 - present

_	Year	November	November YTD Avg.	70 60 50		$\mathbf{i}$										
	2019	66	65	40 30								/				
	2020	34	37	20	Jan-20	Mar-20	May-20	Jul-20	Sep-20	Nov-20	Jan-21	Mar-21	May-21	Jul-21	Sep-21	Nov-21
	2021	51	37	No	ľ	Σ	Σ	_		Ž dult Reside		Σ	Σ	_	Ň	ž



### **Community Corrections**

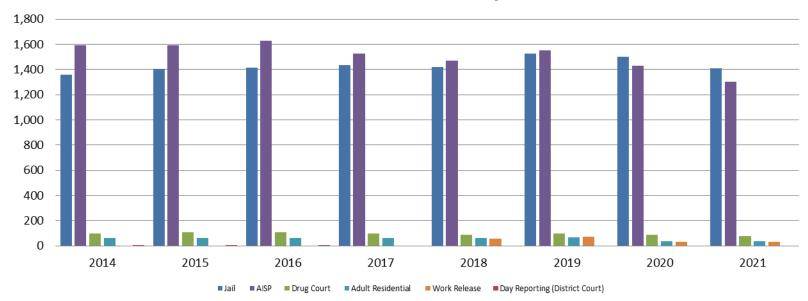
Work Release: ADP November 2020 - present



Month Year	Total	YTD Avg.
November 2020	18	31
November 2021	31	31



# Correlation: Total & Sedgwick County Programs (Adult)



<b>Total Annual</b>	ADP 2014 -	present
---------------------	------------	---------

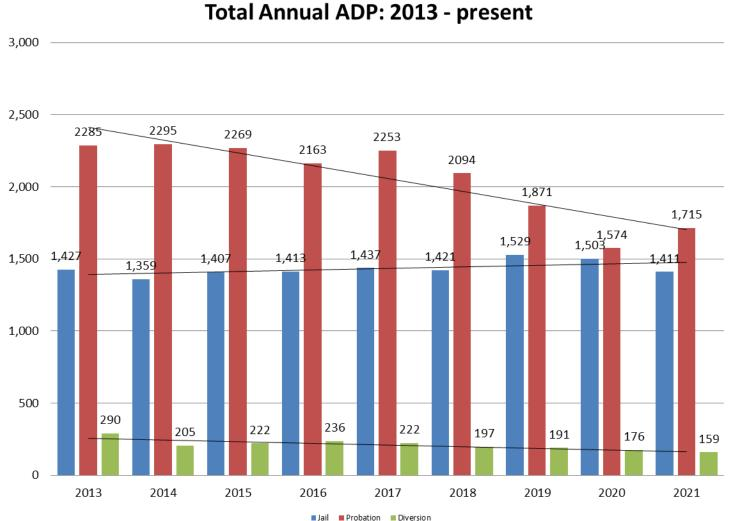
	2019	2020	2021
Jail	1,529	1,503	1,411
AISP	1,553	1,428	1,300
Drug Court	97	88	75
Adult Residential	65	36	37
Work Release	71	30	31
Day Reporting (DC)	0	0	0

Sedgwick County ...

working for you

Jail includes individuals in booking, detention, work release and out-of county (combined) (data obtained from detention facility, SG Dept. of Corrections, Pretrial Services, & CoW)

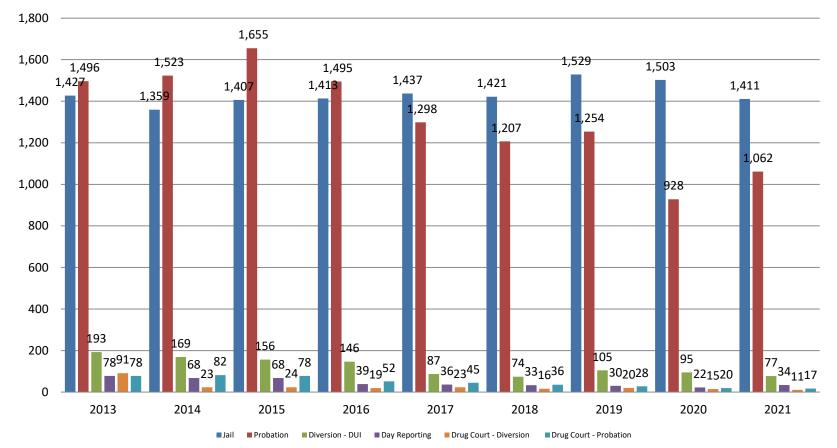
## **Correlation: Total & District Court Programs**



Jail includes individuals in booking, detention, work release and out-of county (combined) (data obtained from detention facility, DA's Office, & District Court)

# <u>Correlation: Total & City of Wichita /</u> <u>Municipal Court Programs</u>

#### Total Annual ADP: 2013 - present

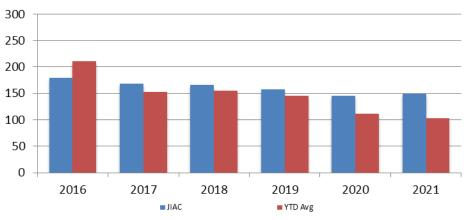




Jail includes individuals in booking, detention, work release and out-of county (combined) (data obtained from detention facility, CoW, & Pretrial Services)

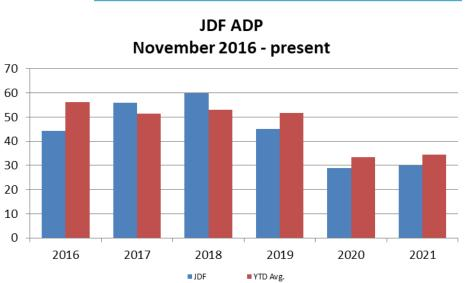
## Juvenile

JIAC Intakes November 2016 - present



Year	November	November YTD Avg.
2016	44	56
2017	56	51
2018	60	53
2019	45	52
2020	29	33
2021	30	34

Year	November	November YTD Avg.
2016	180	211
2017	169	151
2018	166	156
2019	157	146
2020	145	112
2021	149	103

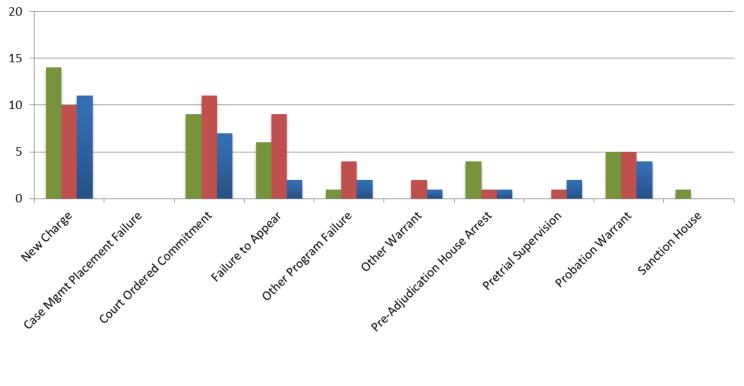


Sedgwick County...

working for you

(data obtained from SG CO Division of Corrections)

### **Reason for JDF Admits**



Sep-21 Oct-21 Nov-21



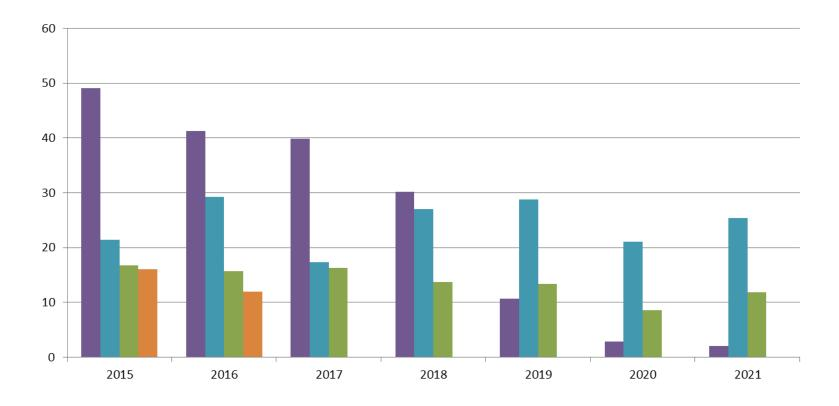
### **Reason for JDF Admits**

Reason	November 2020	November 2021
New Charges	11	11
Case Management Placement Failures	0	0
Court Ordered Commitment	3	7
Failure to Appear	5	2
Other Program Failure	3	2
Other Warrant	0	1
Pre-Adjudication House Arrest	4	1
Pretrial Supervision	0	2
Probation Warrant	3	4
Sanction House	0	0



### **Juvenile Detention Alternatives**

ADP: November 2015 - present



Detention Advocacy Home Based Supervision JRF WADP
(discountinued 8/17)



(data obtained from SG CO Div. of Corrections)

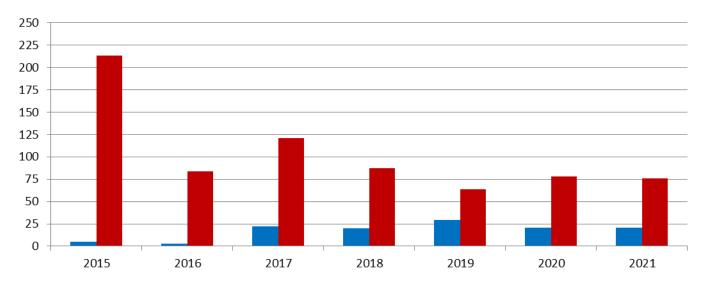
# **Juvenile Detention Services**

November ADP	2018	2019	2020	2021
Juvenile Detention Facility	60	45	29	30
Juvenile Residential Facility	14	13	9	12
Home Based Supervision	27	29	21	25
Detention Advocacy Case Management Services	30	11	3	2
Weekend Alternative Detention Program (total)	0	N/A	N/A	N/A
November YTD AVERAGE	2018	2019	2020	2021
November YTD AVERAGE Juvenile Detention Facility	<b>2018</b> 53	<b>2019</b> 52	<b>2020</b> 33	<b>2021</b> 34
				-
Juvenile Detention Facility	53	52	33	34
Juvenile Detention Facility Juvenile Residential Facility	53 14	52 14	33 16	34 11



## Monthly Jail Snapshot: November 2021

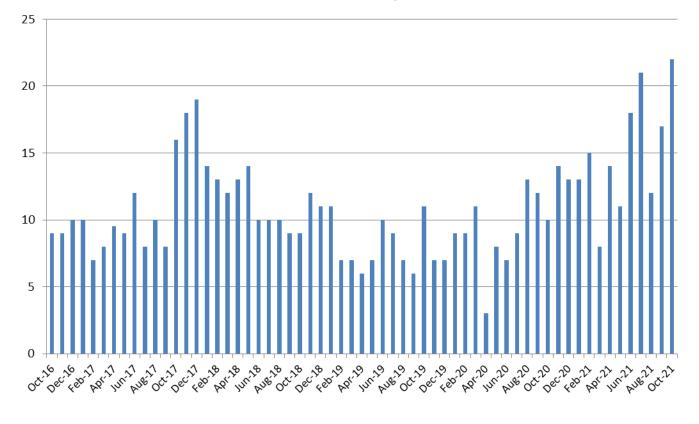
**Snapshots November 2015 - present** 



	BICE Hold			Felo			
BICE Hold	2015	2016	2017	2018	2019	2020	2021
November	5	3	22	20	29	21	21
Felony Commitments	2015	2016	2017	2018	2019	2020	2021
November	213	84	121	87	64	78	76



#### Journal Entry Completion (Average Days) October 2016 - present



October	2016	2017	2018	2019	2020	2021
Avg. Days	9	16	9	11	10	22
YTD Avg.	13	10	11	8	9	15

