## **Criminal Justice Coordinating Council**

## Population Report & Program Trends

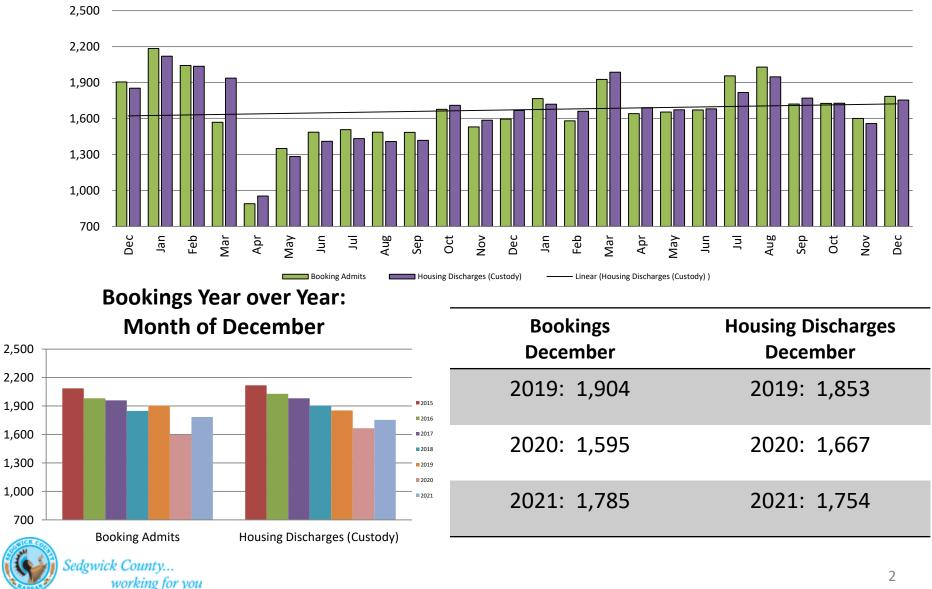
December 2021



#### **Detention Facility**

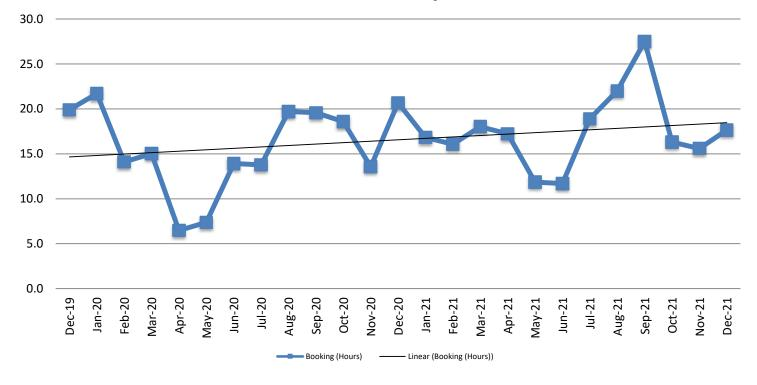
**Booking Admits & Housing Discharges from Custody** 

December 2019 - present



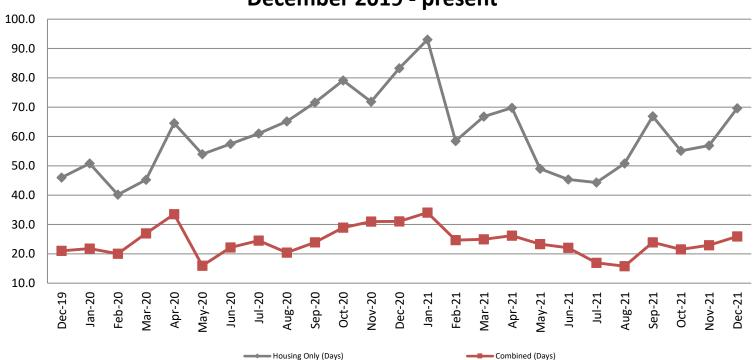
<sup>(</sup>data obtained from detention facility)

#### Average Length of Stay: Booking (Hours) December 2019 - present



December	December YTD Average
2019: 19.9	2019: 15.5
2020: 20.7	2020: 15.4
2021: 17.7	2021: 17.5





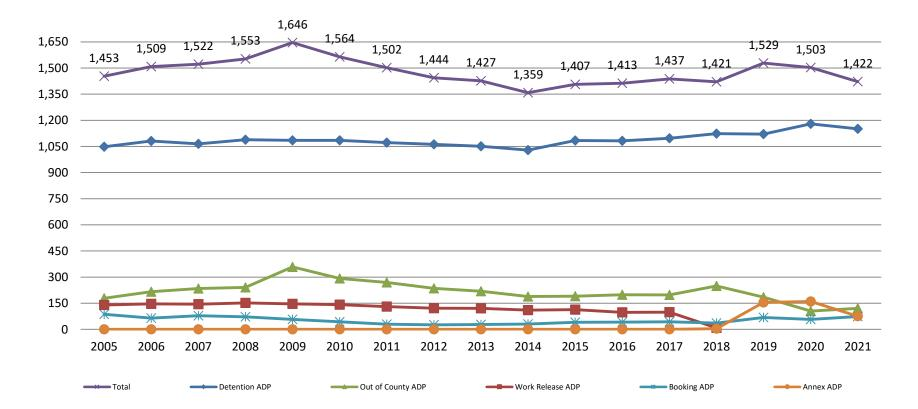
#### Average Length of Stay: Housing & Combined (Days) December 2019 - present

Month Year	Housing Only	Housing YTD AVG	Combined Days	Combined YTD AVG
December 2019	46.0	42.0	21.0	20.7
December 2020	83.3	62.0	31.1	25.0
December 2021	69.6	60.5	25.9	23.5



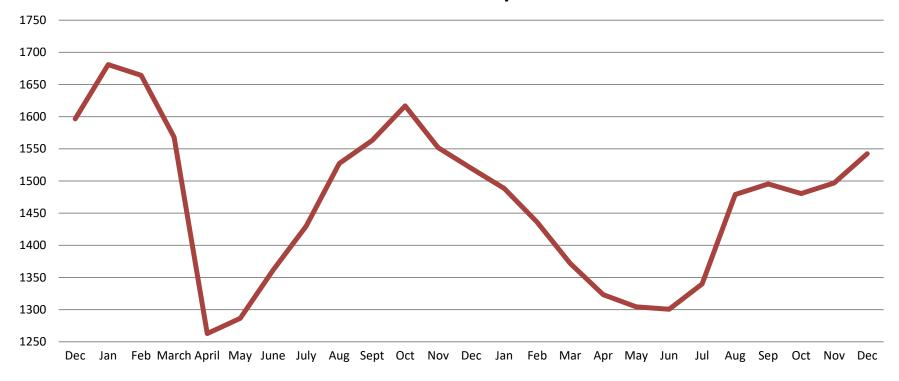
## Jail: Annual Average Daily Population (ADP)

TRENDS: Booking, Detention, Work Release, & Out of County Annual ADP: 2005 - present





#### TOTAL MONTHLY ADP: JAIL (Booking, Detention Facility, Annex, & Out of County) December 2019 - present



December 2019	December 2020	December 2021
1,597	1,520	1,542

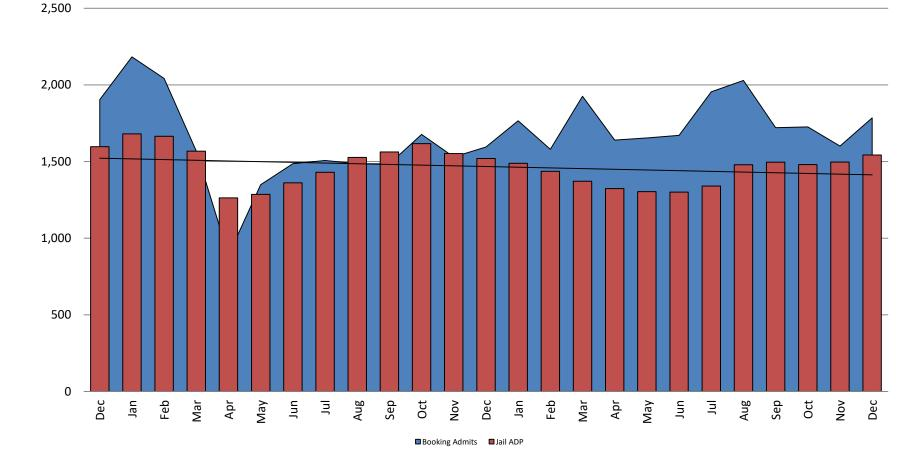


working for you

\*Beginning January 2018, Work Release program began transfer to Division of Corrections 6

This slide shows total monthly ADP for individuals in booking, detention, work release, jail annex, and out-of county (combined) (data obtained from detention facility)

#### Booking Admits & Total Monthly ADP (Jail): December 2019 - present

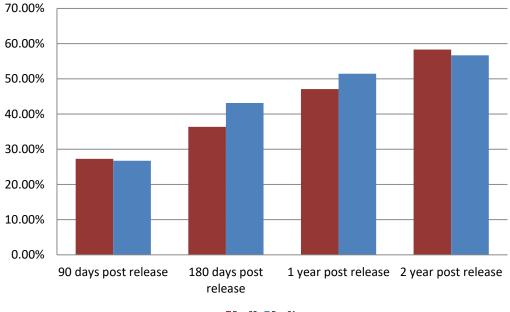




Jail includes individuals in booking, detention, work release and out-of county (combined) (data obtained from detention facility)

7

#### Percent of Released Inmates Rearrested December

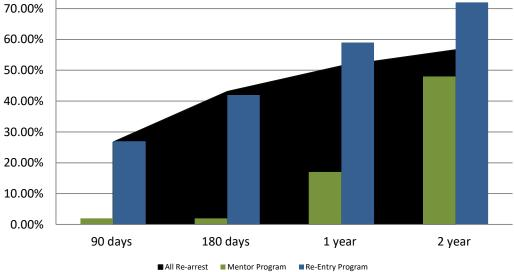


Dec-20 Dec-21

Month Year	90 Days	180 Days	1 Year	2 Years
December 2020	27.27%	36.35%	47.07%	58.31%
December 2021	26.74%	43.12%	51.46%	56.66%



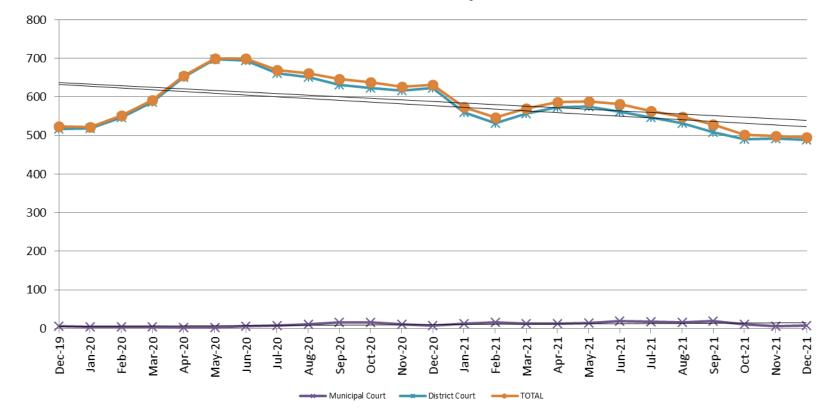
# Recividism by Programs December 2021 80.00% 70.00% 50.00%



December 2021	90 Days	180 Days	1 year	2 years
All Re-arrests	26.74%	43.12%	51.46%	56.66%
Mentor Program	2%	2%	17%	48%
Re-Entry Program	27%	42%	59%	72%



Pretrial Services Program (PSP) Monthly ADP: December 2019 - present

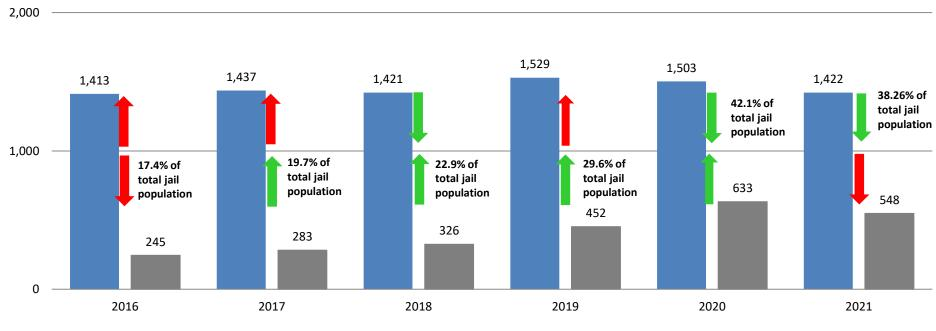


December	2019 ADP	2020 ADP	2021 ADP	2019 YTD Avg.	2020 YTD Avg.	2021 YTD Avg.
Muni. Court	6	8	7	12	8	13.5
Dist. Court	517	623	489	440	625	534.8
Total	523	631	496	452	633	548.4



## **Correlation: Total & PSP**

#### Total Annual ADP: 2016 - present



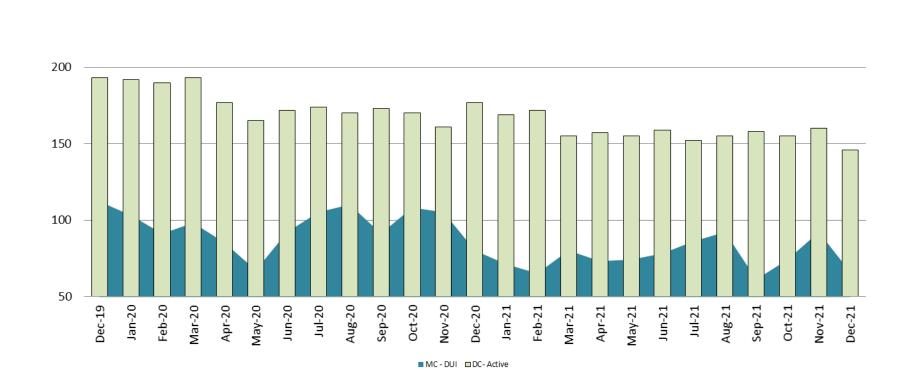
Jail Total Pretrial



Arrows represent the overall increase/decrease of the population from year to year Jail includes individuals in booking, detention, work release and out-of county (combined) (data obtained from detention facility & Pretrial Services)

## Diversion - Active Caseload

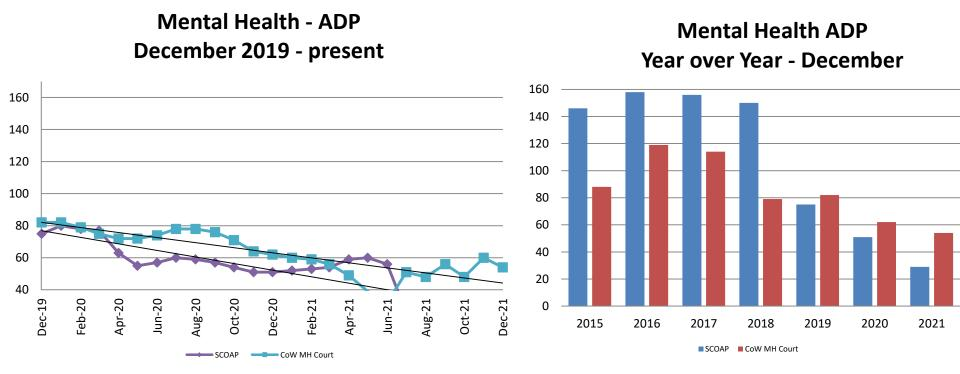
December 2019 - present



December	2019	2020	2021	2019 YTD Avg.	2020 YTD Avg.	2021 YTD Avg.
Muni. Court- DUI	112	80	66	105	95	76
Dist. Court- Active	193	177	146	191	176	158



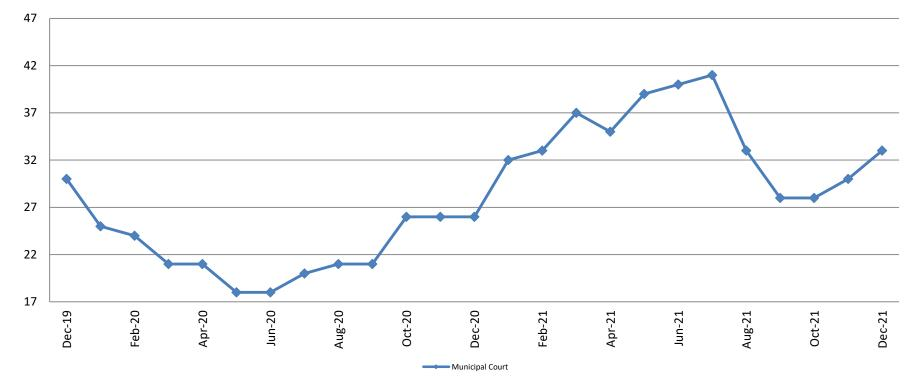
250



December	2019 ADP	2020 ADP	2021 ADP	2019 YTD Avg.	2020 YTD Avg.	2021 YTD Avg.
SCOAP	75	51	29	98	62	41
MH Court	82	62	54	94	74	51

(data obtained from COMCARE)

#### Day Reporting - Active Caseload December 2019 - present

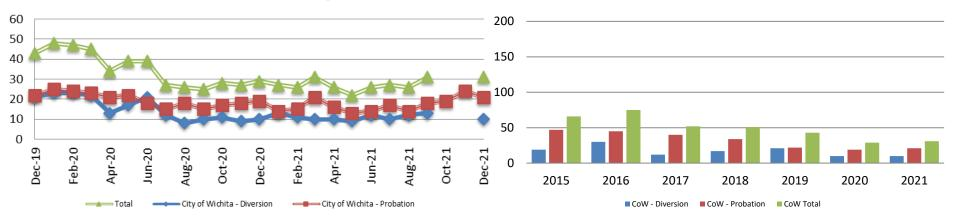


December	2016	2017	2018	2019	2020	2021
Muni. Court	26	37	26	30	26	33
Muni. Court YTD Avg.	39	36	33	30	22	34



Drug Court - City of Wichita ADP: December 2019 - present

#### Drug Court- City of Wichita Year over Year - December



December	2019	2020	2021
Diversion	21	10	10
Probation	22	19	21
Total	43	29	31



#### Drug Court - Sedgwick County ADP: December 2019 - present



December	2019	2020	2021
Sedg. Co. ADP	90	74	N/A
YTD Avg.	97	88	N/A



Sedgwick County...

working for you

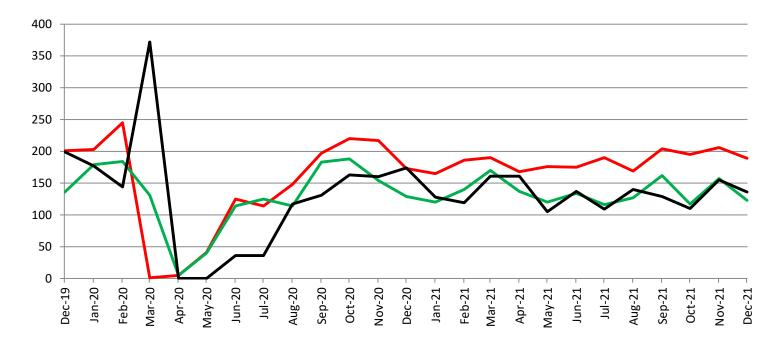
#### Probation - Active Caseloads December 2019 - present



December	2019	2020	2021	2019 YTD Avg.	2020 YTD Avg.	2021 YTD Avg.
Dist. Court Probation	1,701	1,472	1,737	1,871	1,574	1,717
Muni. Court Probation	1,303	983	1,091	1,254	928	1,064



#### District Court Probation: Pre-Sentence Investigation December 2019 - present



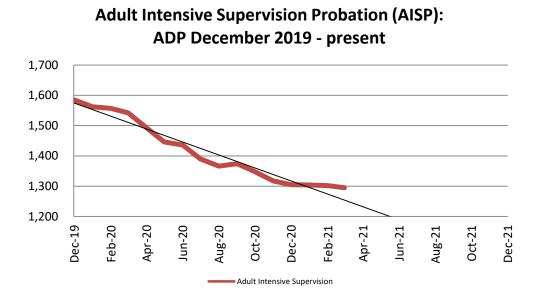
December	2019	2020	2021
Carried Over	201	173	189
Assigned	136	129	123
Completed	199	174	136

PSI Carried Over

PSI Assigned PSI Completed



## **Community Corrections**



Year	December	December YTD Avg.
2019	1,585	1,553
2020	1,305	1,428
2021	N/A	N/A

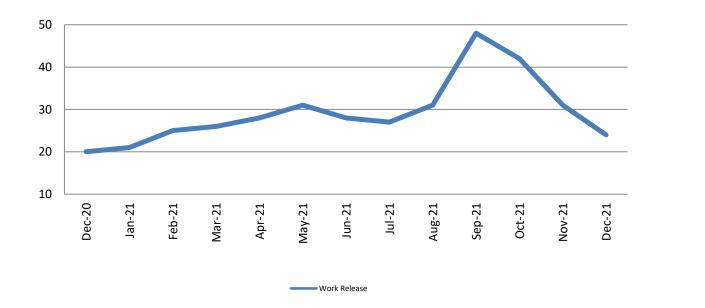
#### Adult Residential: ADP December 2019 - present

Year	December	December YTD Avg.	70 60 50	
2019	58	65	40	7
2020	31	36	50    19     0      20    20    21      21    21    21      21    21    21      21    21    21      21    21    21      21    21    21      21    21    21      21    21    21      21    21    21	-21
2021	35	37	OCţ, tâ, tr An Pri tr An P	Dec-



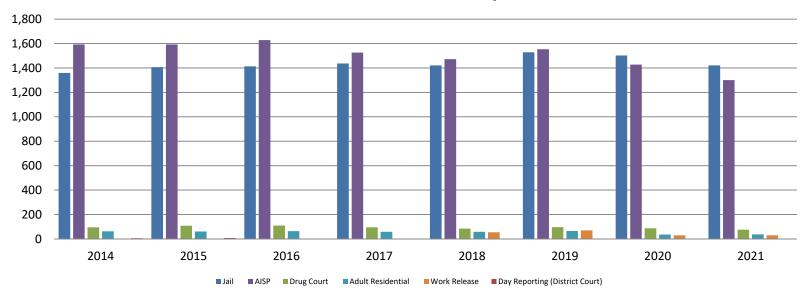
## **Community Corrections**

Work Release: ADP December 2020 - present



Month Year	Total	YTD Avg.
December 2020	20	30
December 2021	24	30

## **Correlation: Total & Sedgwick County Programs (Adult)**



Total Annual ADP 2014 - present

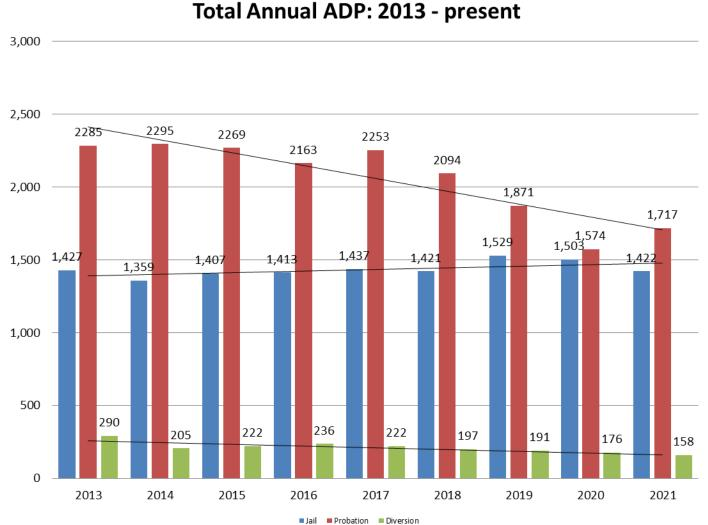
	2019	2020	2021
Jail	1,529	1,503	1,422
AISP	1,553	1,428	1,300
Drug Court	97	88	75
Adult Residential	65	36	37
Work Release	71	30	30
Day Reporting (DC)	0	0	0

Sedgwick County ...

working for you

Jail includes individuals in booking, detention, work release and out-of county (combined) (data obtained from detention facility, SG Dept. of Corrections, Pretrial Services, & CoW)

## **Correlation: Total & District Court Programs**

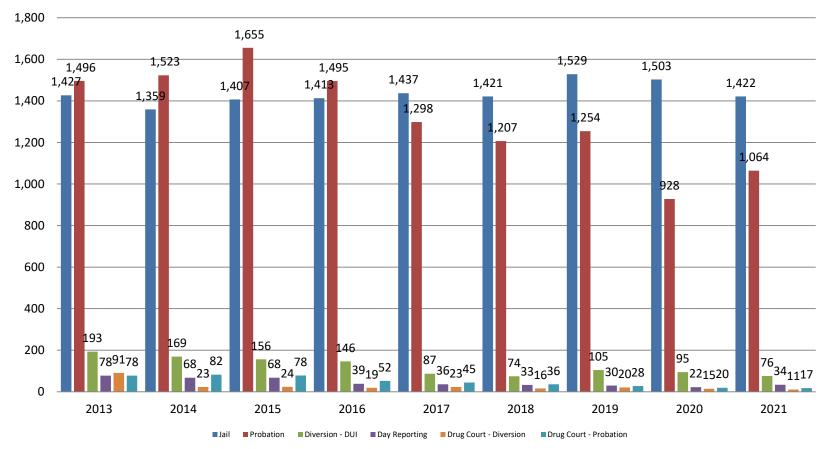




Jail includes individuals in booking, detention, work release and out-of county (combined) (data obtained from detention facility, DA's Office, & District Court)

## <u>Correlation: Total & City of Wichita /</u> <u>Municipal Court Programs</u>

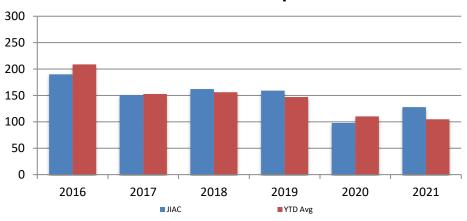
#### Total Annual ADP: 2013 - present





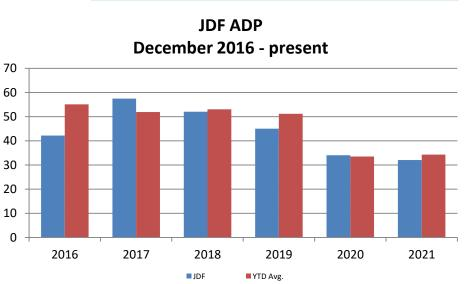
## <u>Juvenile</u>

JIAC Intakes December 2016 - present



Year	December	December YTD Avg.
2016	42	55
2017	57	52
2018	52	53
2019	45	51
2020	34	34
2021	32	34

Year	December	December YTD Avg.
2016	190	209
2017	151	153
2018	162	156
2019	159	147
2020	98	110
2021	128	105

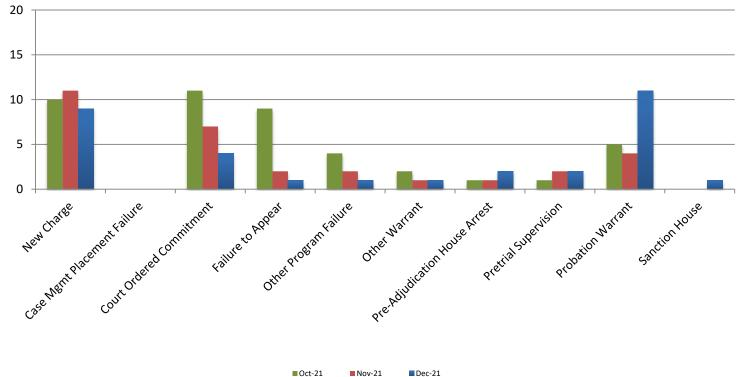


Sedgwick County ...

working for you

(data obtained from SG CO Division of Corrections)

#### **Reason for JDF Admits**





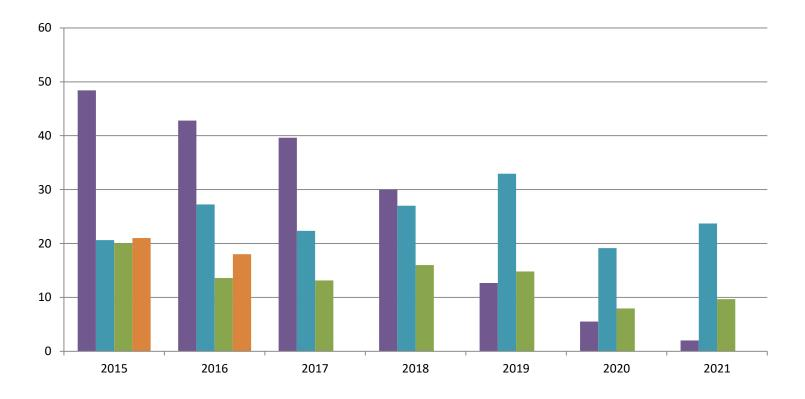
## **Reason for JDF Admits**

Reason	December 2020	December 2021
New Charges	10	9
Case Management Placement Failures	0	0
Court Ordered Commitment	8	4
Failure to Appear	5	1
Other Program Failure	2	1
Other Warrant	1	1
Pre-Adjudication House Arrest	2	2
Pretrial Supervision	0	2
Probation Warrant	6	11
Sanction House	0	1



## **Juvenile Detention Alternatives**

ADP: December 2015 - present







27

(data obtained from SG CO Div. of Corrections)

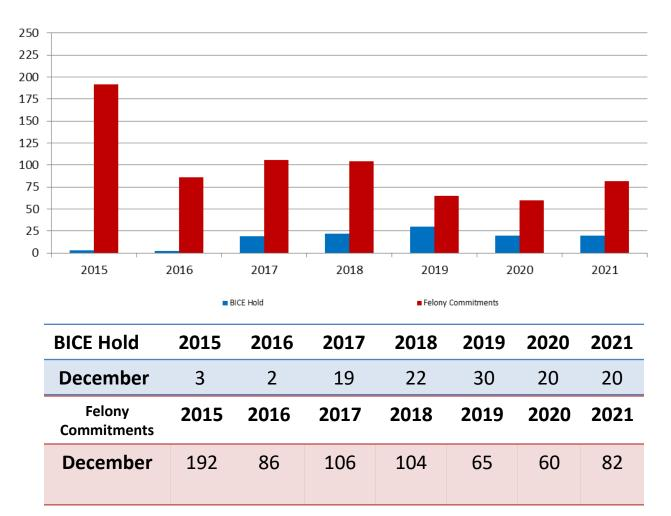
## **Juvenile Detention Services**

December ADP	2018	2019	2020	2021
Juvenile Detention Facility	52	45	34	32
Juvenile Residential Facility	16	15	8	10
Home Based Supervision	27	33	19	24
Detention Advocacy Case Management Services	30	13	6	2
Weekend Alternative Detention Program (total)	0	N/A	N/A	N/A
December YTD AVERAGE	2018	2019	2020	2021
December YTD AVERAGE Juvenile Detention Facility	<b>2018</b> 53	<b>2019</b> 51	<b>2020</b> 34	<b>2021</b> 34
				-
Juvenile Detention Facility	53	51	34	34
Juvenile Detention Facility Juvenile Residential Facility	53 14	51 14	34 15	34 11



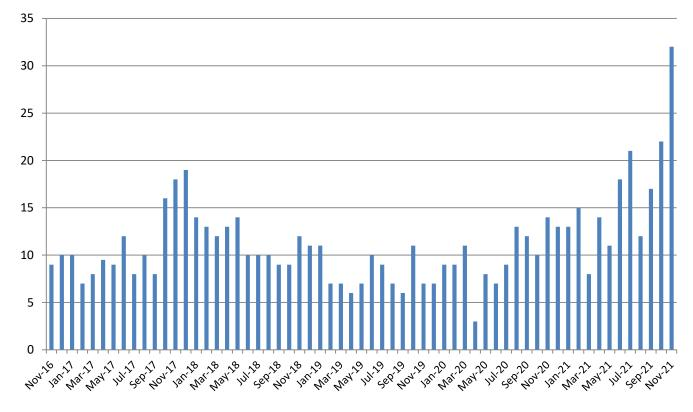
## Monthly Jail Snapshot: December 2021

**Snapshots December 2015 - present** 





#### Journal Entry Completion (Average Days) November 2016 - present



November	2016	2017	2018	2019	2020	2021
Avg. Days	9	18	12	7	14	32
YTD Avg.	12	11	11	8	10	17

