Criminal Justice Coordinating Council

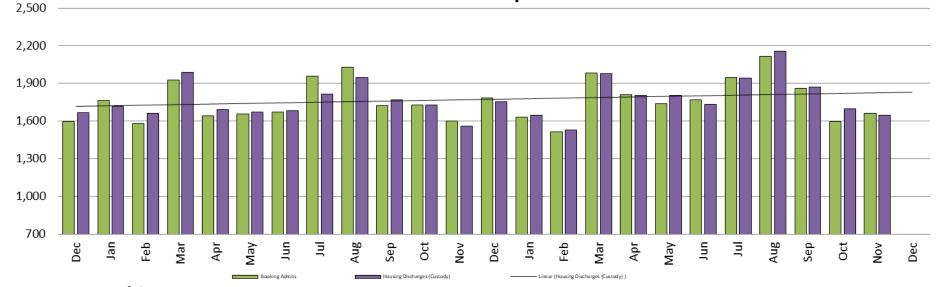
Population Report & Program Trends

December 2022

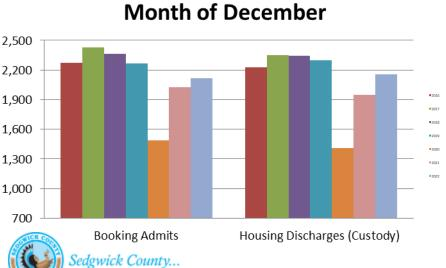


Detention Facility

Booking Admits & Housing Discharges from Custody December 2020 - present



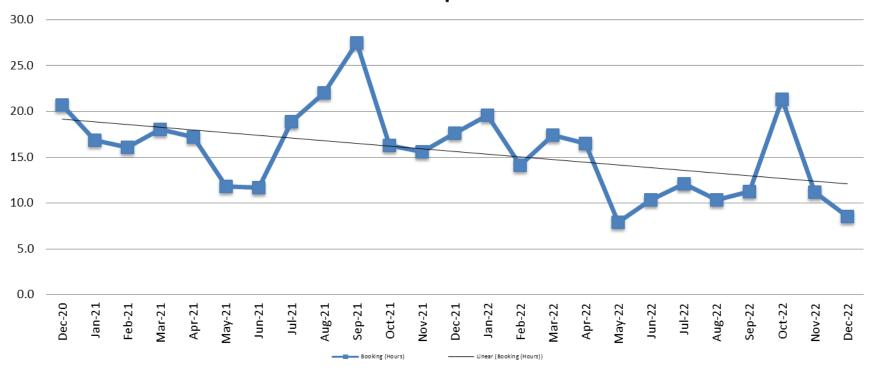
Bookings Year over Year:



working for you

Bookings December	Housing Discharges December
2020: 1,595	2020: 1,667
2021: 1,785	2021: 1,754
2022: N/A	2022: N/A

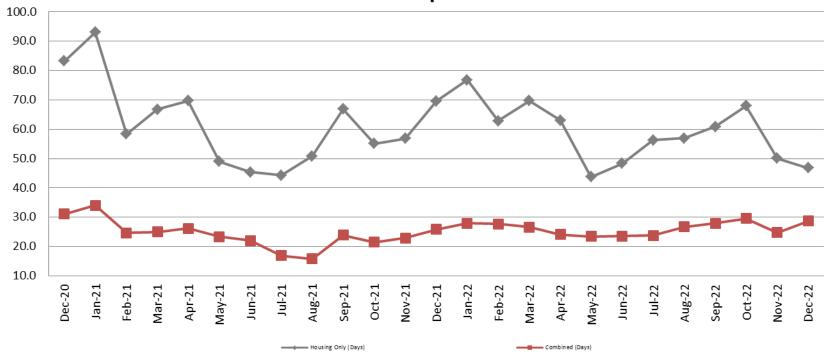
Average Length of Stay: Booking (Hours) December 2020 - present



December	December YTD Average
2020: 20.7	2020: 15.4
2021: 17.65	2021: 17.5
2022: 8.55	2022: 11.6



Average Length of Stay: Housing & Combined (Days) December 2020 - present

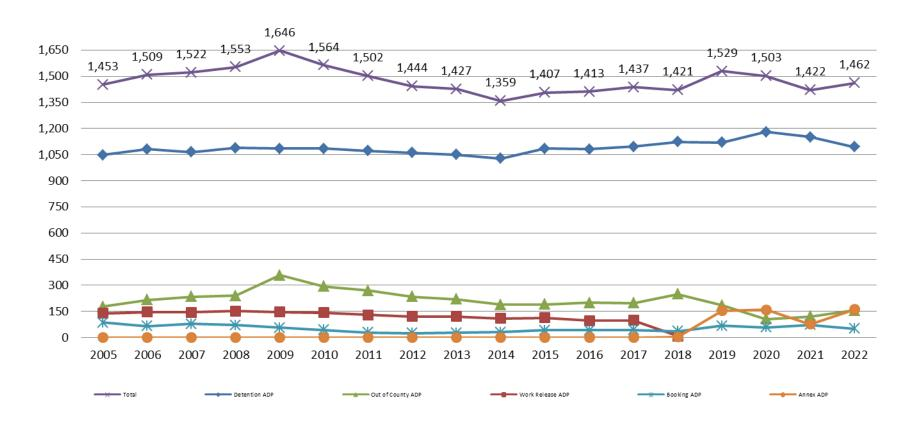


Month Year	Housing Only	Housing YTD AVG	Combined Days	Combined YTD AVG
Dec. 2020	83.3	62.0	31.1	25.0
Dec. 2021	69.6	60.5	25.9	23.5
Dec. 2022	46.76	53.9	28.68	26.1



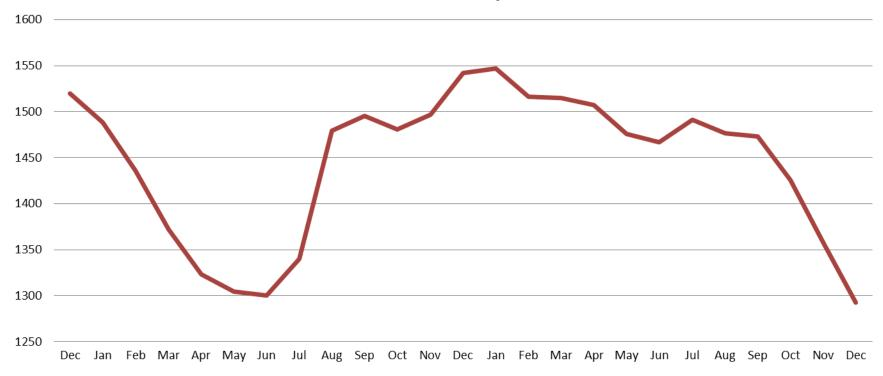
Jail: Annual Average Daily Population (ADP)

TRENDS: Booking, Detention, Work Release, & Out of County Annual ADP: 2005 - present





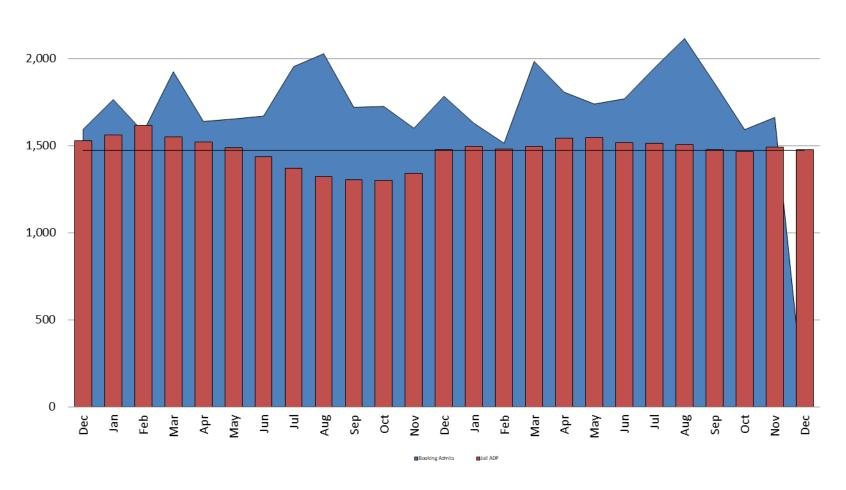
TOTAL MONTHLY ADP: JAIL (Booking, Detention Facility, Annex, & Out of County) December 2020 - present



December 2020	December 2021	December 2022
1,520	1,542	1,293

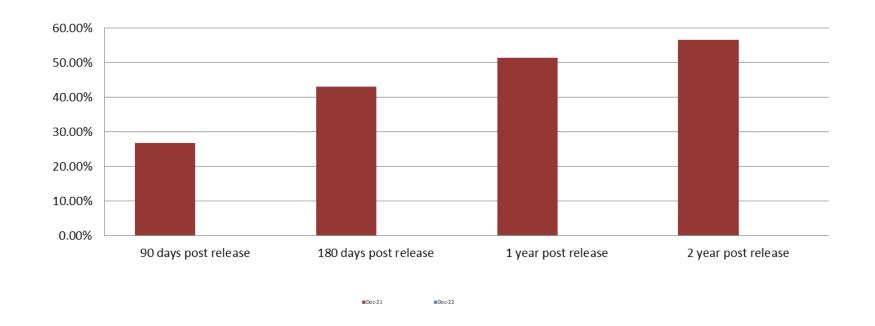


Booking Admits & Total Monthly ADP (Jail): December 2020 - present





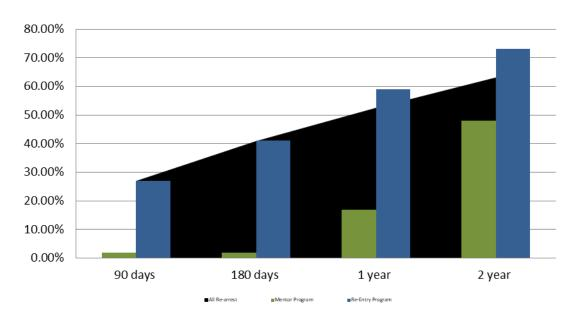
Percent of Released Inmates Rearrested December



Month Year	90 Days	180 Days	1 Year	2 Years
Dec. 2021	26.74%	43.12%	51.46%	56.66%
Dec. 2022	N/A	N/A	N/A	N/A



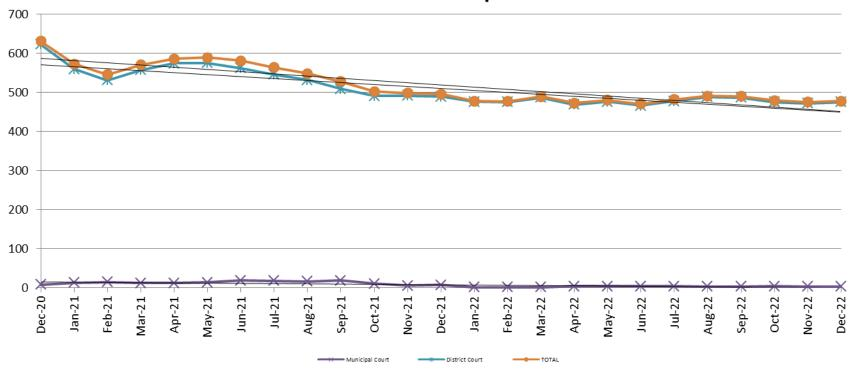
Recividism by Programs December 2022



December 2022	90 Days	180 Days	1 year	2 years
All Re-arrests	25.13%	39.93%	56.08%	68.58%
Mentor Program	2%	2%	17%	48%
Re-Entry Program	27%	41%	59%	73%



Pretrial Services Program (PSP) Monthly ADP: December 2020 - present



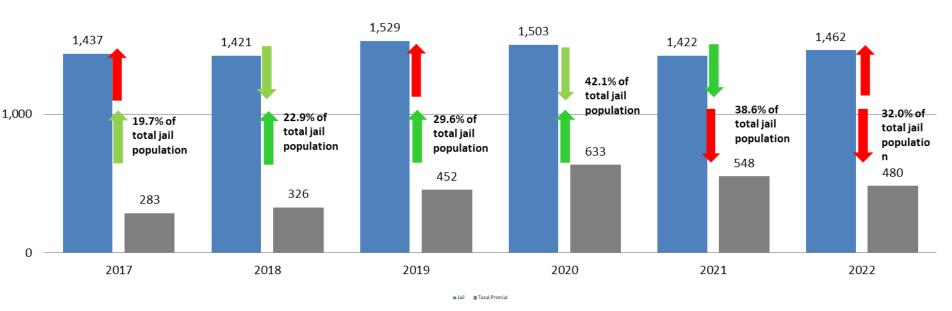
December	2020 ADP	2021 ADP	2022 ADP	2020 YTD Avg.	2021 YTD Avg.	2022 YTD Avg.
Muni. Court	8	7	3	8	13.5	3.5
Dist. Court	623	489	475	625	534.8	477.1
Total	631	496	478	633	548.4	480.6



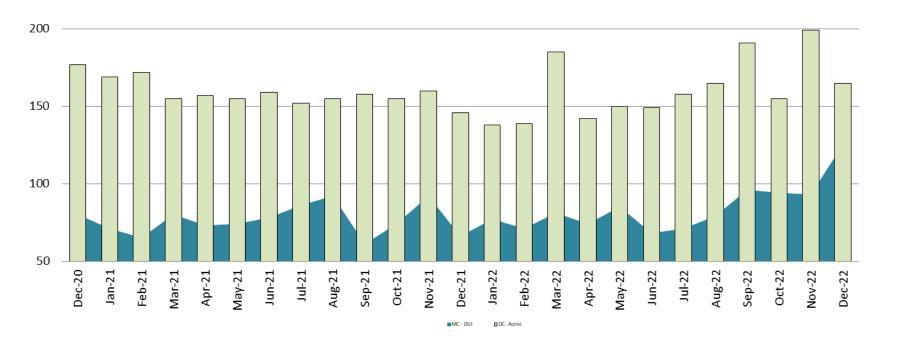
Correlation: Total & PSP

Total Annual ADP: 2017 - present







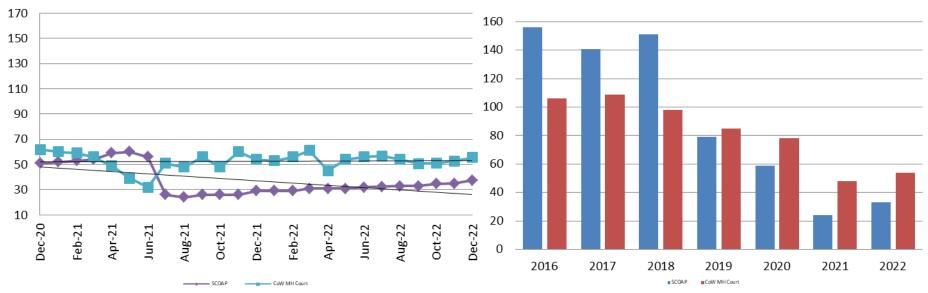


December	2020	2021	2022	2020 YTD Avg.	2021 YTD Avg.	2022 YTD Avg.
Muni. Court- DUI	80	66	125	95	76	89
Dist. Court- Active	177	146	165	176	158	167



Mental Health - ADP December 2020 - present

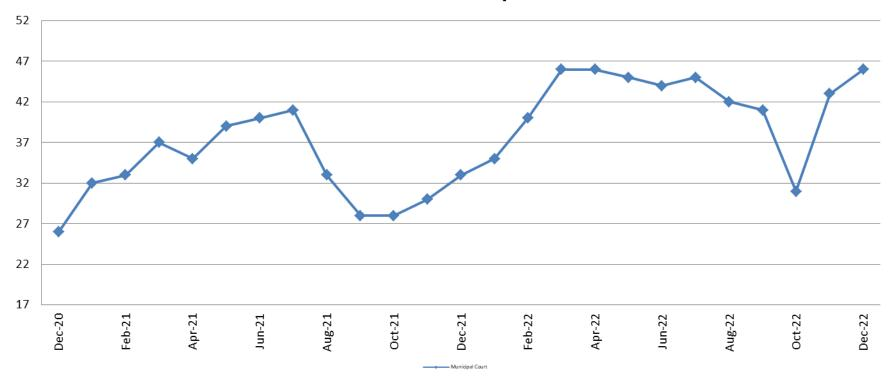
Mental Health ADP Year over Year - December



December	2020 ADP	2021 ADP	2022 ADP	2020 YTD Avg.	2021 YTD Avg.	2022 YTD Avg.
SCOAP	51	29	37.4	62	41	34
MH Court	62	54	55.6	74	51	54



Day Reporting - Active Caseload December 2020 - present

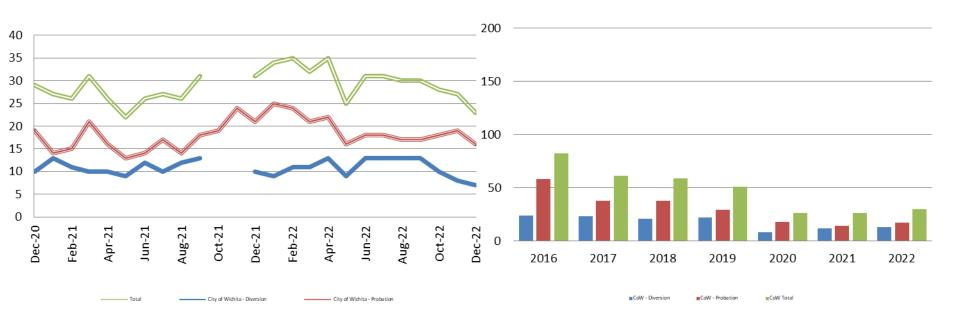


December	2017	2018	2019	2020	2021	2022
Muni. Court	37	26	30	26	33	46
Muni. Court YTD Avg.	36	33	30	22	34	42



Drug Court - City of Wichita ADP: December 2020 - present

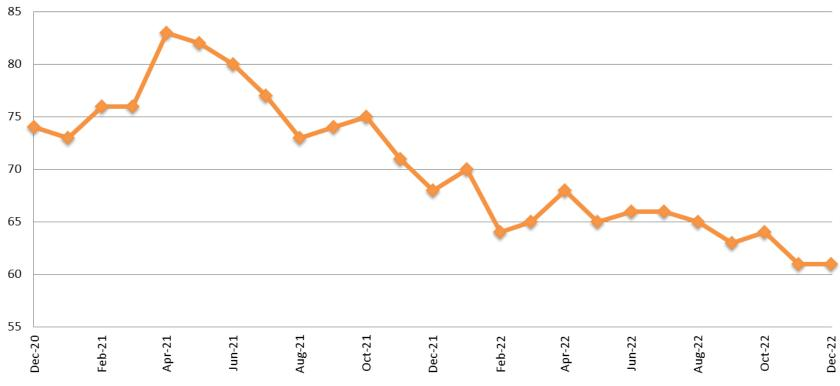
Drug Court- City of Wichita Year over Year - December



December	2020	2021	2022
Diversion	10	10	7
Probation	19	21	16
Total	29	31	23



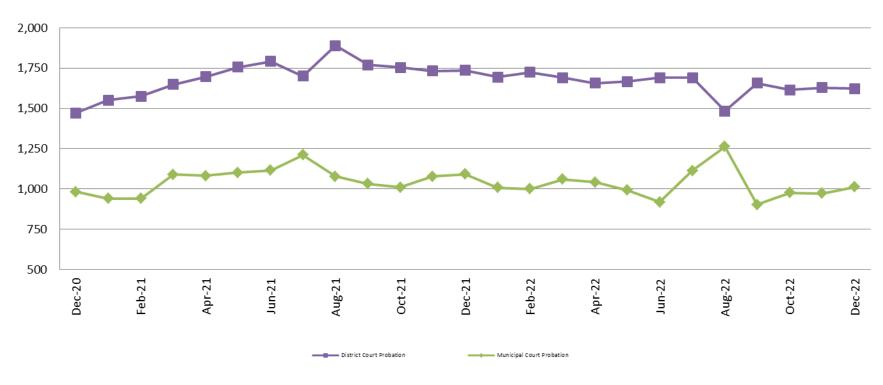
Drug Court - Sedgwick County ADP: December 2020 - present



December	2020	2021	2022
Sedg. Co. ADP	74	68	61
YTD Avg.	88	71	62



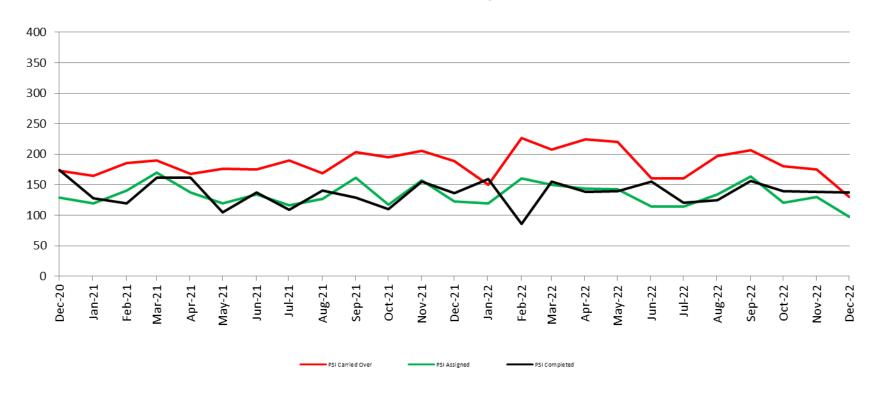
Probation - Active Caseloads December 2020 - present



December	2020	2021	2022	2020 YTD Avg.	2021 YTD Avg.	2022 YTD Avg.
Dist. Court Probation	1,472	1,737	1,623	1,574	1,717	1,632
Muni. Court Probation	983	1,091	1,011	928	1,064	1,019



District Court Probation: Pre-Sentence Investigation December 2020 - present

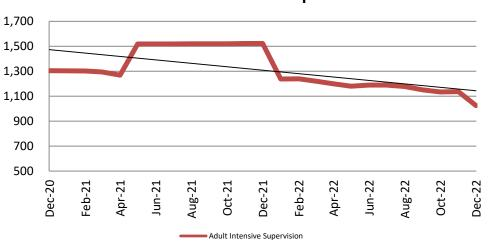


December	2020	2021	2022
Carried Over	173	189	130
Assigned	129	123	97
Completed	174	136	137



Community Corrections

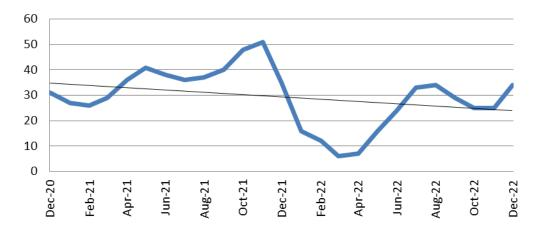
Adult Intensive Supervision Probation (AISP): ADP December 2020- present



Year	December	December YTD Avg.
2020	1,305	1,428
2021	1,523	1,522
2022	1,026	1,174

Adult Residential: ADP December 2020 - present

Year	December	December YTD Avg.
2020	31	36
2021	35	37
2022	34	28

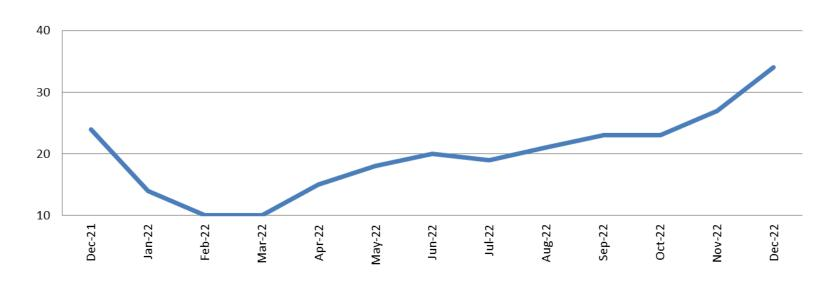


Adult Residential



Community Corrections

Work Release: ADP December 2021 - present



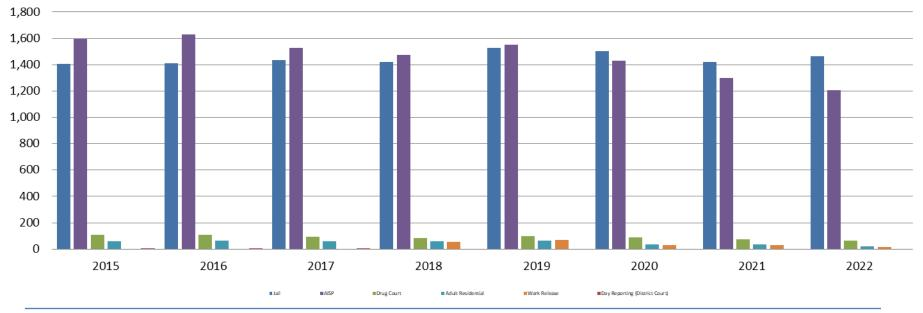
Work Release

Month Year	Total	YTD Avg.
December 2021	24	30
December 2022	34	23



Correlation: Total & Sedgwick County Programs (Adult)

Total Annual ADP 2015 - present



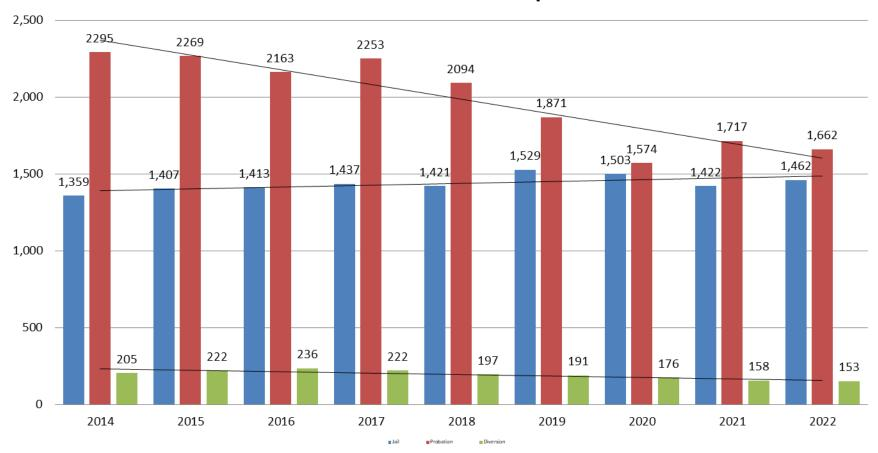
	2020	2021	2022
Jail	1,503	1,422	1,462
AISP	1,428	1,300	1,205
Drug Court	88	75	66
Adult Residential	36	37	19
Work Release	30	30	16
Day Reporting (DC)	0	0	0

edgwick County...

working for you

Correlation: Total & District Court Programs

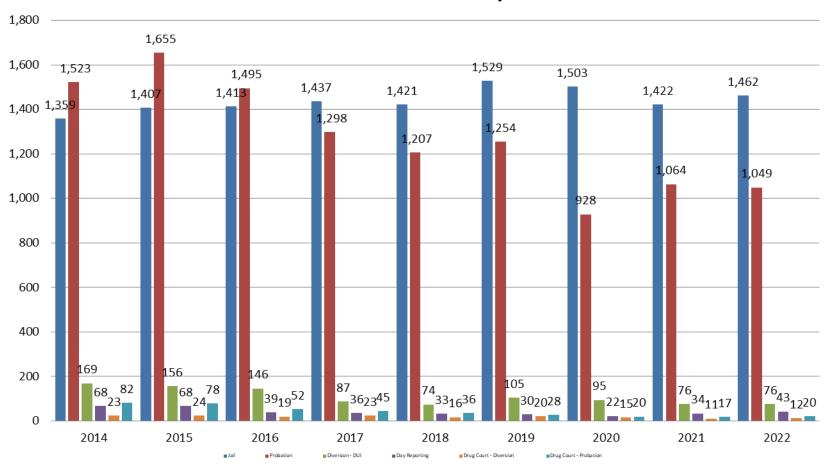
Total Annual ADP: 2014 - present





Correlation: Total & City of Wichita / Municipal Court Programs

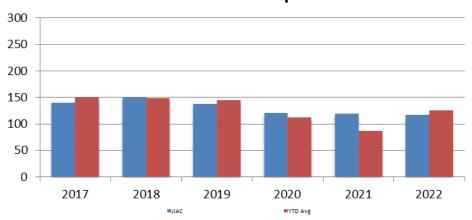
Total Annual ADP: 2014 - present





Juvenile

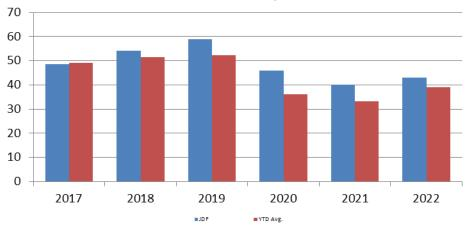
JIAC Intakes December 2017 - present



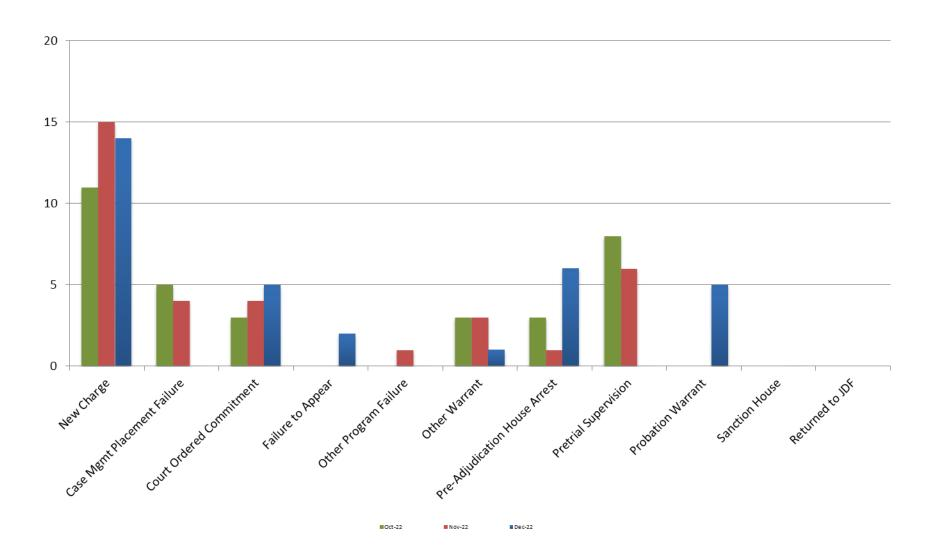
Year	December	December YTD Avg.
2017	57	52
2018	52	53
2019	45	51
2020	34	34
2021	32	34
2022	33	38

Year	December	December YTD Avg.
2017	151	153
2018	162	156
2019	159	147
2020	98	110
2021	128	105
2022	122	127

JDF ADP December 2017 - present



Reason for JDF Admits





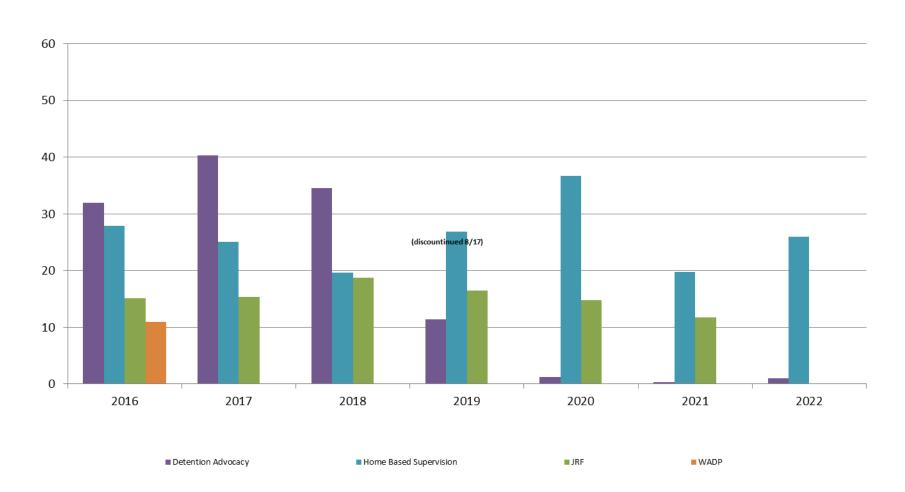
Reason for JDF Admits

Reason	December 2021	December 2022
New Charges	9	14
Case Management Placement Failures	0	0
Court Ordered Commitment	4	5
Failure to Appear	1	2
Other Program Failure	1	0
Other Warrant	1	1
Pre-Adjudication House Arrest	2	6
Pretrial Supervision	2	0
Probation Warrant	11	5
Sanction House	1	0
Returned to JDF	N/A	N/A



Juvenile Detention Alternatives

ADP: December 2016 - present





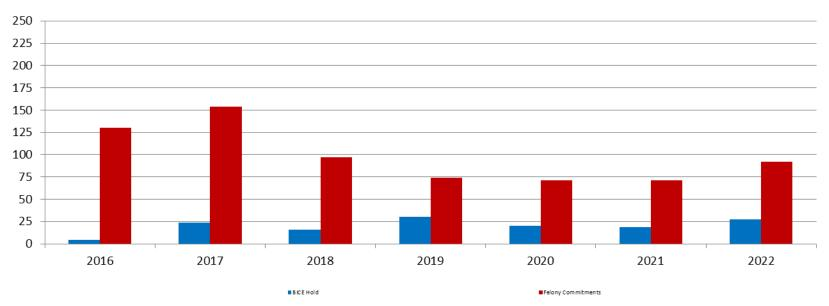
Juvenile Detention Services

December ADP	2019	2020	2021	2022
Juvenile Detention Facility	45	34	32	33
Juvenile Residential Facility	15	8	10	0
Home Based Supervision	33	19	24	27
Detention Advocacy Case Management Services	13	6	2	2
Weekend Alternative Detention Program (total)	N/A	N/A	N/A	N/A
December YTD AVERAGE	2019	2020	2021	2022
December YTD AVERAGE Juvenile Detention Facility	2019 51	2020 34	2021 34	2022 38
				_
Juvenile Detention Facility	51	34	34	38
Juvenile Detention Facility Juvenile Residential Facility	51 14	34 15	34 11	38



Monthly Jail Snapshot: September

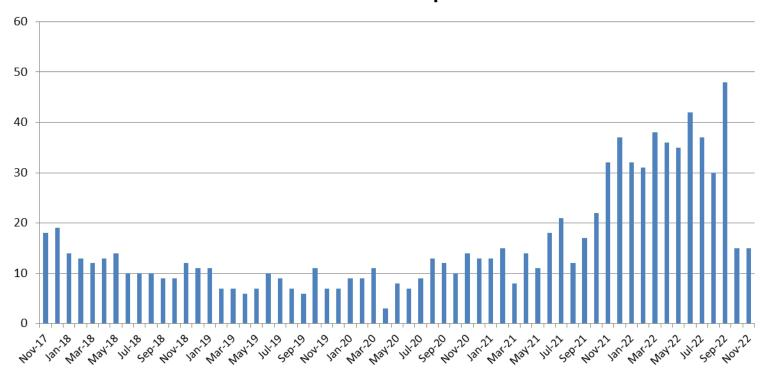
Snapshots December 2016 - present



BICE Hold	2016	2017	2018	2019	2020	2021	2022
December	2	19	22	30	20	20	22
Felony Commitments	2016	2017	2018	2019	2020	2021	2022
December	86	106	104	65	60	82	91



Journal Entry Completion (Average Days) November 2017 - present*



November	2017	2018	2019	2020	2021	2022
Avg. Days	18	12	7	14	32	15
YTD Avg.	11	11	8	10	17	32

