Criminal Justice Coordinating Council

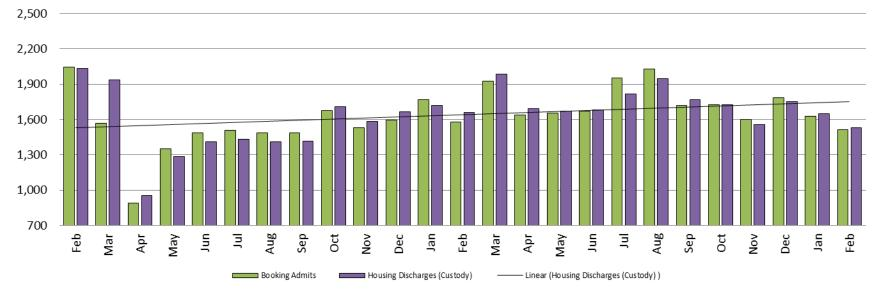
Population Report & Program Trends

February 2022

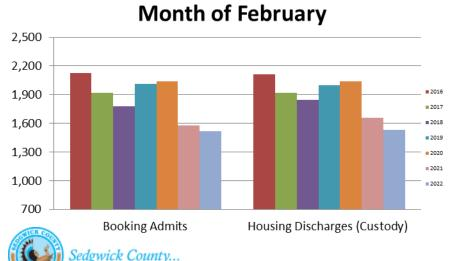


Detention Facility

Booking Admits & Housing Discharges from Custody February 2020 - present



Bookings Year over Year:



working for you

| Bookings February | Housing Discharges February |
|----------------------|--------------------------------|
| 2020: 2,042 | 2020: 2,036 |
| 2021: 1,580 | 2021: 1,661 |
| 2022: 1,515 | 2022: 1,530 |

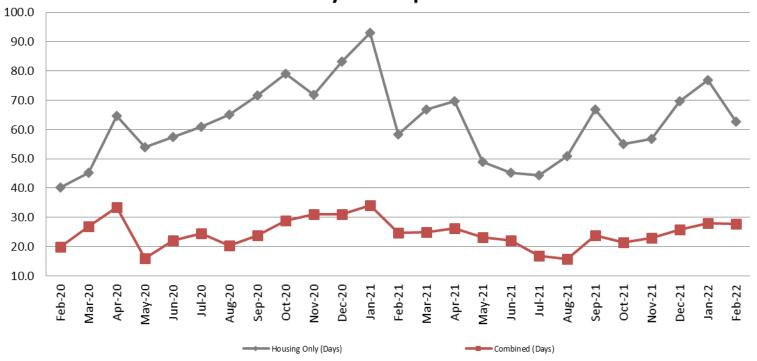
Average Length of Stay: Booking (Hours) February 2020 - present



| February | February YTD Average |
|------------|----------------------|
| 2020: 14.1 | 2020: 17.9 |
| 2021: 16.1 | 2021: 16.5 |
| 2022: 14.1 | 2022: 16.9 |



Average Length of Stay: Housing & Combined (Days) February 2020 - present

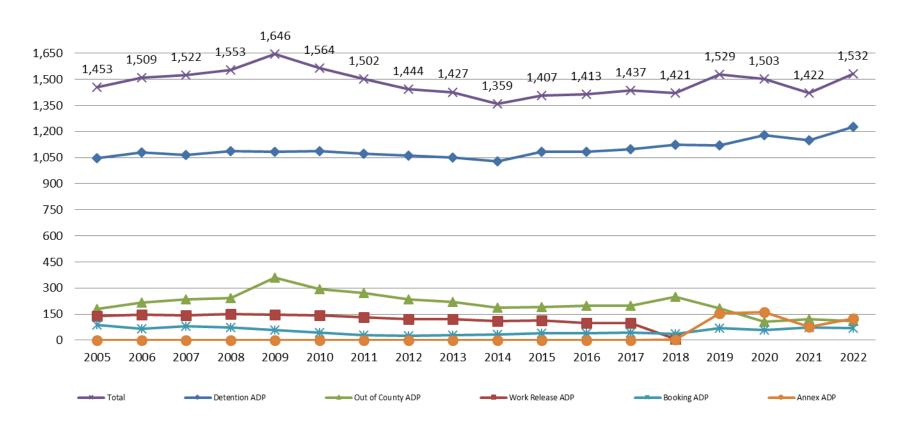


| Month Year | Housing Only | Housing YTD AVG | Combined Days | Combined YTD AVG |
|---------------|--------------|--------------------|---------------|---------------------|
| February 2020 | 40.2 | 45.5 | 20.0 | 20.9 |
| February 2021 | 58.4 | 75.7 | 24.7 | 29.4 |
| February 2022 | 62.8 | 69.8 | 27.7 | 27.8 |



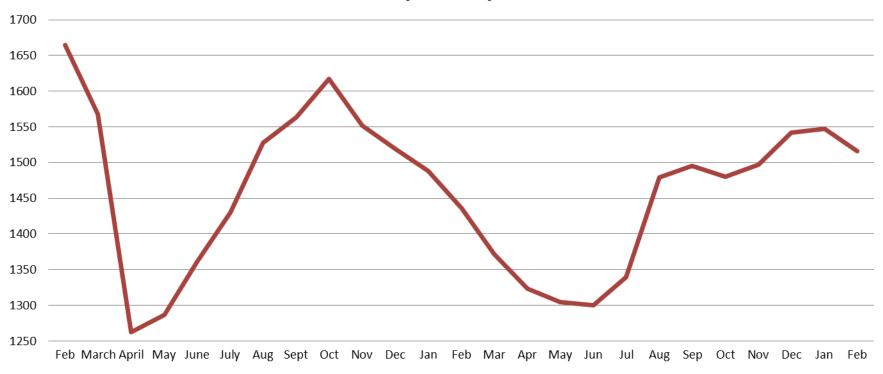
Jail: Annual Average Daily Population (ADP)

TRENDS: Booking, Detention, Work Release, & Out of County Annual ADP: 2005 - present





TOTAL MONTHLY ADP: JAIL (Booking, Detention Facility, Annex, & Out of County) February 2020 - present

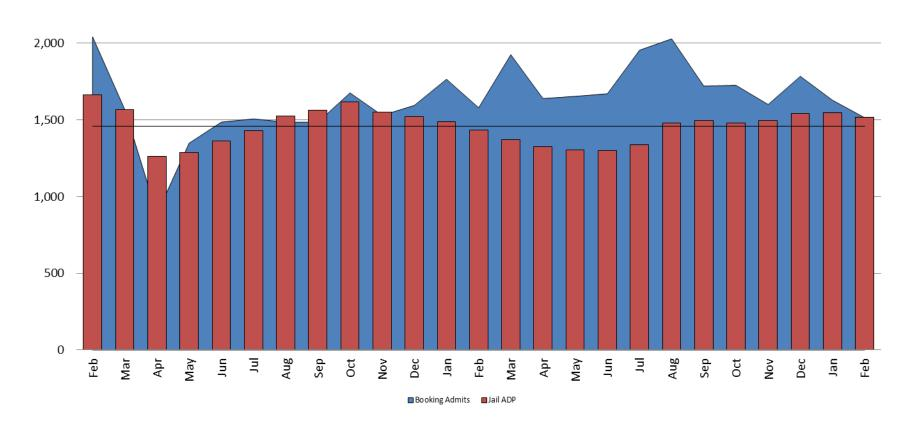


| February 2020 | February 2021 | February 2022 |
|---------------|---------------|---------------|
| 1,664 | 1,436 | 1,516 |



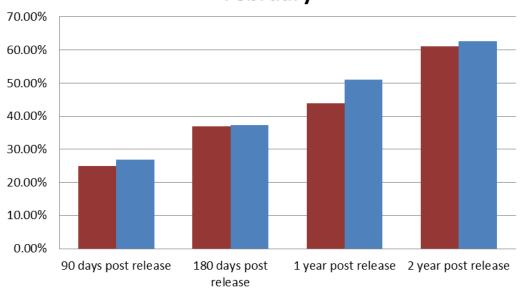
Booking Admits & Total Monthly ADP (Jail): February 2020 - present

2,500





Percent of Released Inmates Rearrested February

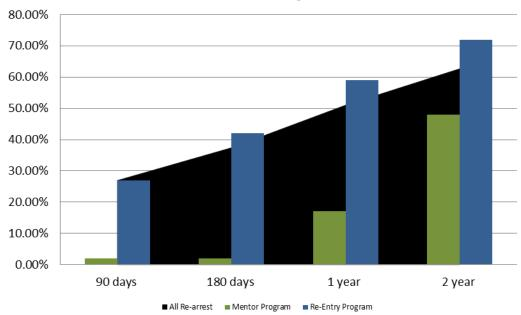


■ Feb-21 ■ Feb-22

| Month Year | 90 Days | 180 Days | 1 Year | 2 Years |
|-------------------|---------|----------|--------|---------|
| February 2021 | 24.91% | 36.95% | 43.97% | 61.15% |
| February 2022 | 26.94% | 37.40% | 51.03% | 62.67% |



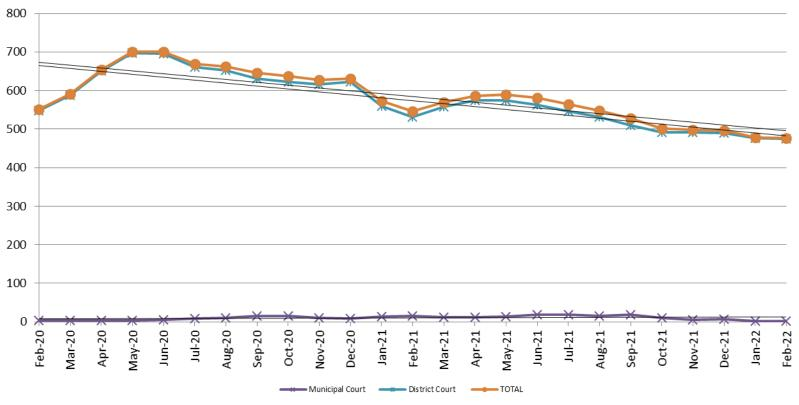
Recividism by Programs February 2022



| February 2022 | 90 Days | 180 Days | 1 year | 2 years |
|------------------|---------|----------|--------|---------|
| All Re-arrests | 26.94% | 37.40% | 51.03% | 62.67% |
| Mentor Program | 2% | 2% | 17% | 48% |
| Re-Entry Program | 27% | 42% | 59% | 72% |



Pretrial Services Program (PSP) Monthly ADP: February 2020 - present



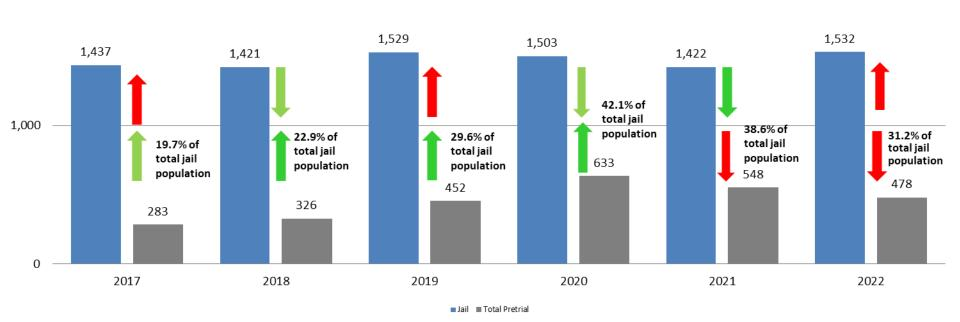
| February | 2020 ADP | 2021 ADP | 2022 ADP | 2020 YTD Avg. | 2021 YTD Avg. | 2022 YTD Avg. |
|-------------|----------|----------|----------|---------------|---------------|---------------|
| Muni. Court | 4 | 15 | 2 | 4 | 14 | 2 |
| Dist. Court | 547 | 531 | 475 | 533 | 545.5 | 475.5 |
| Total | 551 | 546 | 477 | 537 | 559.5 | 477.5 |



Correlation: Total & PSP

Total Annual ADP: 2017 - present



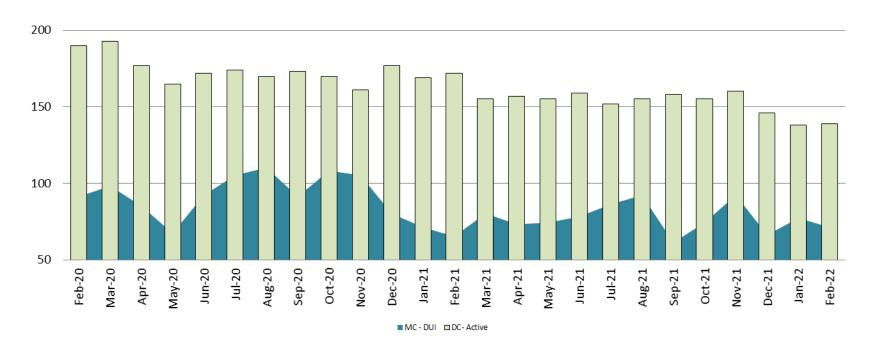




Diversion - Active Caseload

February 2020 - present

250



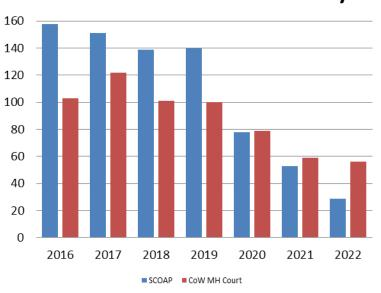
| February | 2020 | 2021 | 2022 | 2020 YTD Avg. | 2021 YTD Avg. | 2022 YTD Avg. |
|---------------------|------|------|------|---------------|---------------|---------------|
| Muni. Court- DUI | 91 | 65 | 71 | 97 | 68 | 74 |
| Dist. Court- Active | 190 | 172 | 139 | 191 | 171 | 139 |



Mental Health - ADP February 2020 - present



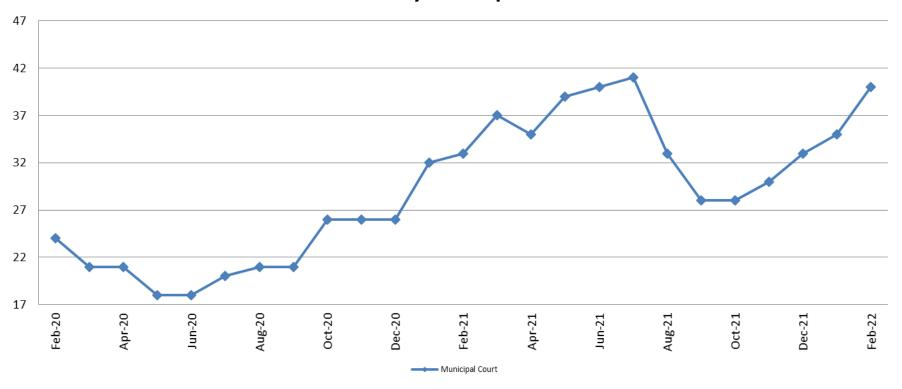
Mental Health ADP Year over Year - February



| February | 2020 ADP | 2021 ADP | 2022 ADP | 2020 YTD Avg. | 2021 YTD Avg. | 2022 YTD Avg. |
|----------|----------|----------|----------|---------------|---------------|---------------|
| SCOAP | 78 | 53 | 29 | 79 | 53 | 29 |
| MH Court | 79 | 59 | 56 | 81 | 60 | 55 |



Day Reporting - Active Caseload February 2020 - present

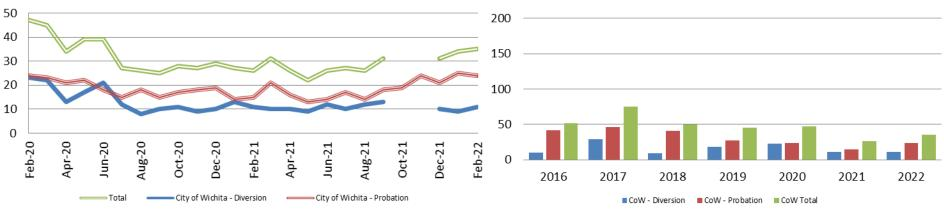


| February | 2017 | 2018 | 2019 | 2020 | 2021 | 2022 |
|----------------------|------|------|------|------|------|------|
| Muni. Court | 35 | 38 | 34 | 24 | 33 | 40 |
| Muni. Court YTD Avg. | 35 | 39 | 31 | 25 | 33 | 38 |



Drug Court - City of Wichita ADP: February 2020 - present





| February | 2020 | 2021 | 2022 |
|-----------|------|------|------|
| Diversion | 23 | 11 | 11 |
| Probation | 24 | 15 | 24 |
| Total | 47 | 26 | 35 |



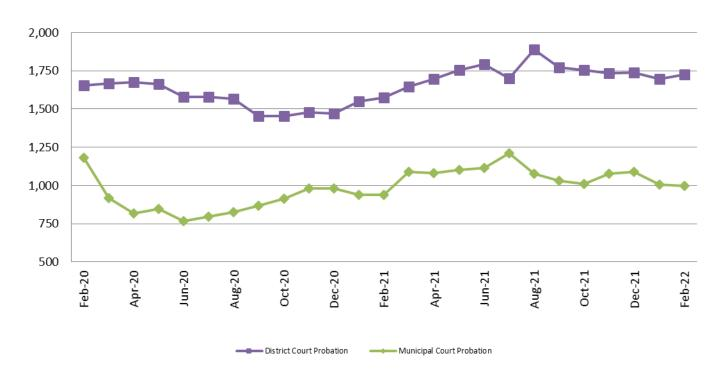
Drug Court - Sedgwick County ADP: February 2020 - present



| February | 2020 | 2021 | 2022 |
|---------------|------|------|------|
| Sedg. Co. ADP | 97 | 76 | 64 |
| YTD Avg. | 96 | 75 | 67 |



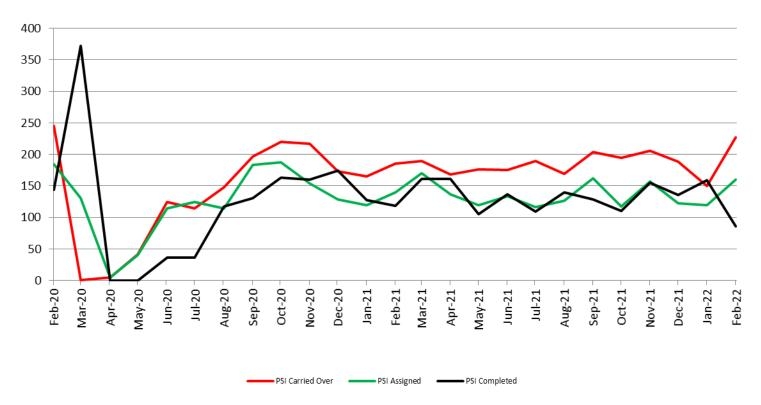
Probation - Active Caseloads February 2020 - present



| February | 2020 | 2021 | 2022 | 2020 YTD Avg. | 2021 YTD Avg. | 2022 YTD Avg. |
|-----------------------|-------|-------|-------|------------------|------------------|------------------|
| Dist. Court Probation | 1,656 | 1,574 | 1,724 | 1,648 | 1,563 | 1,710 |
| Muni. Court Probation | 1,180 | 941 | 999 | 1,207 | 941 | 1,003 |



District Court Probation: Pre-Sentence Investigation February 2020 - present

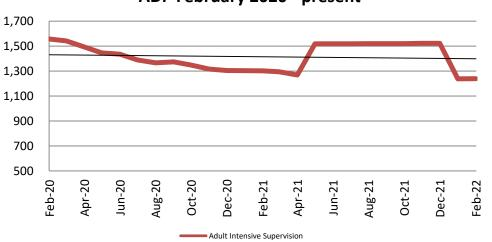


| February | 2020 | 2021 | 2022 |
|--------------|------|------|------|
| Carried Over | 245 | 186 | 227 |
| Assigned | 184 | 140 | 160 |
| Completed | 144 | 119 | 86 |



Community Corrections

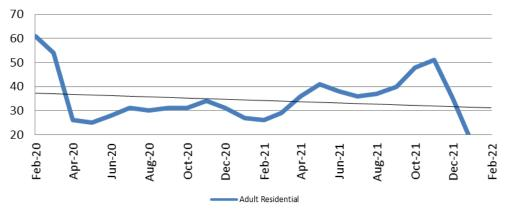
Adult Intensive Supervision Probation (AISP): ADP February 2020 - present



| Year | February | February YTD Avg. |
|------|----------|----------------------|
| 2020 | 1,557 | 1,560 |
| 2021 | 1,302 | 1,303 |
| 2022 | 1,239 | 1,239 |

Adult Residential: ADP February 2020 - present

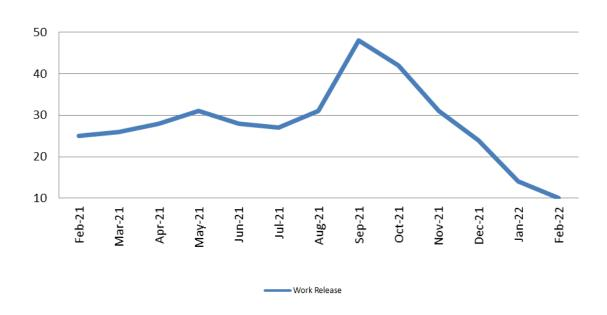
| Year | February | February YTD Avg. |
|------|----------|----------------------|
| 2020 | 61 | 58 |
| 2021 | 26 | 27 |
| 2022 | 12 | 14 |





Community Corrections

Work Release: ADP February 2021 - present



| Month Year | Total | YTD Avg. |
|---------------|-------|----------|
| February 2021 | 25 | 23 |
| February 2022 | 10 | 12 |



Correlation: Total & Sedgwick County Programs (Adult)

Total Annual ADP 2015 - present



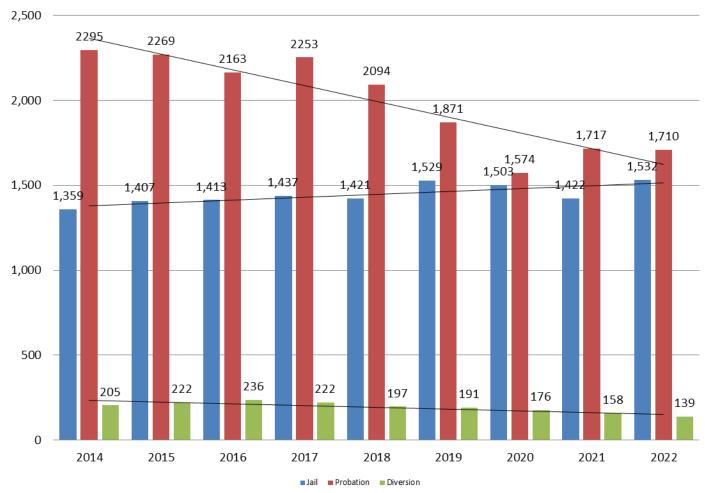
| | 2020 | 2021 | 2022 |
|--------------------|-------|-------|-------|
| Jail | 1,503 | 1,422 | 1,532 |
| AISP | 1,428 | 1,300 | 1,239 |
| Drug Court | 88 | 75 | 0 |
| Adult Residential | 36 | 37 | 14 |
| Work Release | 30 | 30 | 12 |
| Day Reporting (DC) | 0 | 0 | 0 |

Sedgwick County...

working for you

Correlation: Total & District Court Programs

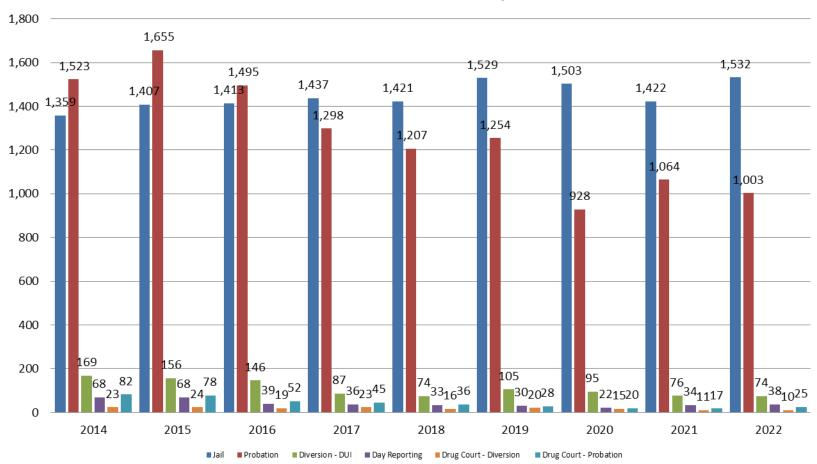
Total Annual ADP: 2014 - present





Correlation: Total & City of Wichita / Municipal Court Programs

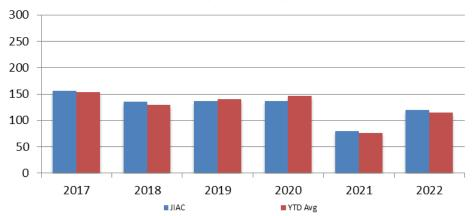
Total Annual ADP: 2014 - present





<u>Juvenile</u>

JIAC Intakes February 2017 - present



| Year | February | YTD Avg. |
|------|----------|----------|
| 2017 | 50 | 47 |
| 2018 | 49 | 50 |
| 2019 | 45 | 48 |
| 2020 | 43 | 48 |
| | | |

38

29

42

33

working for you

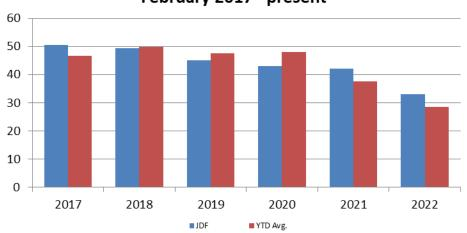
2021

2022

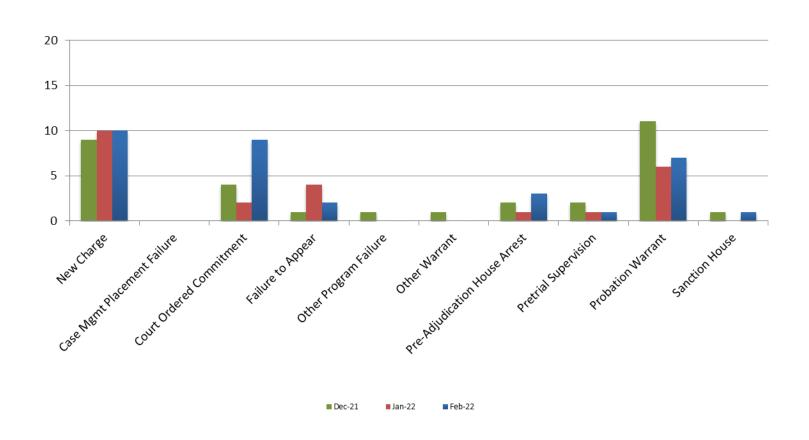
Sedgwick County...

| Year | February | February YTD Avg. |
|------|----------|----------------------|
| 2017 | 156 | 154 |
| 2018 | 136 | 130 |
| 2019 | 137 | 141 |
| 2020 | 137 | 147 |
| 2021 | 80 | 76 |
| 2022 | 120 | 115 |

JDF ADP February 2017 - present



Reason for JDF Admits





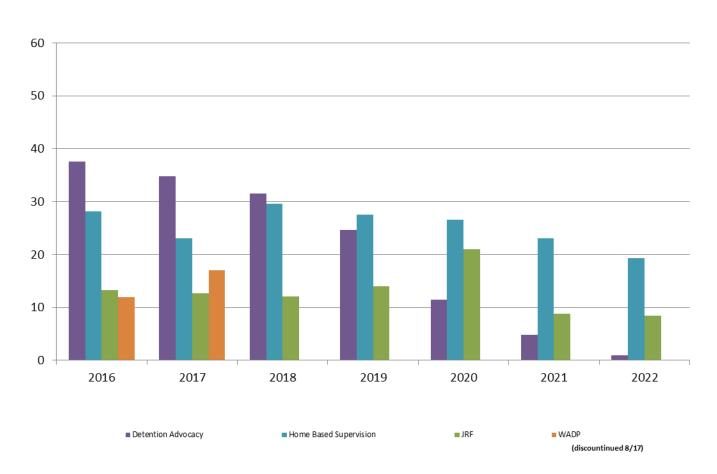
Reason for JDF Admits

| Reason | February 2021 | February 2022 |
|------------------------------------|---------------|---------------|
| New Charges | 15 | 10 |
| Case Management Placement Failures | 0 | 0 |
| Court Ordered Commitment | 7 | 9 |
| Failure to Appear | 7 | 2 |
| Other Program Failure | 6 | 0 |
| Other Warrant | 0 | 0 |
| Pre-Adjudication House Arrest | 1 | 3 |
| Pretrial Supervision | 0 | 1 |
| Probation Warrant | 5 | 7 |
| Sanction House | 1 | 1 |



Juvenile Detention Alternatives

ADP: February 2016 - present





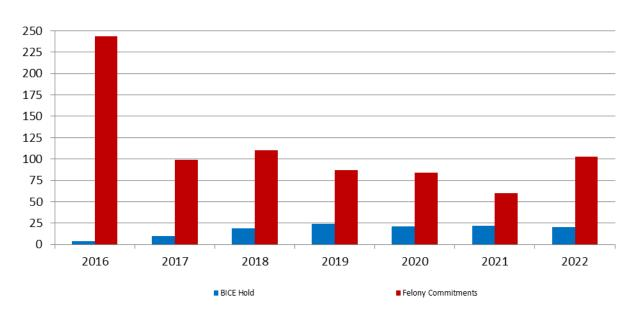
Juvenile Detention Services

| February ADP | 2019 | 2020 | 2021 | 2022 |
|--|----------------|----------------|----------------|----------------|
| Juvenile Detention Facility | 45 | 43 | 42 | 33 |
| Juvenile Residential Facility | 14 | 21 | 9 | 8 |
| Home Based Supervision | 28 | 27 | 23 | 19 |
| Detention Advocacy Case Management Services | 25 | 12 | 5 | 1 |
| Weekend Alternative Detention Program (total) | N/A | N/A | N/A | N/A |
| | | | | |
| February YTD AVERAGE | 2019 | 2020 | 2021 | 2022 |
| February YTD AVERAGE Juvenile Detention Facility | 2019 48 | 2020 48 | 2021 38 | 2022 29 |
| | | | <u> </u> | - |
| Juvenile Detention Facility | 48 | 48 | 38 | 29 |
| Juvenile Detention Facility Juvenile Residential Facility | 48 15 | 48 20 | 38 9 | 29 |



Monthly Jail Snapshot: February

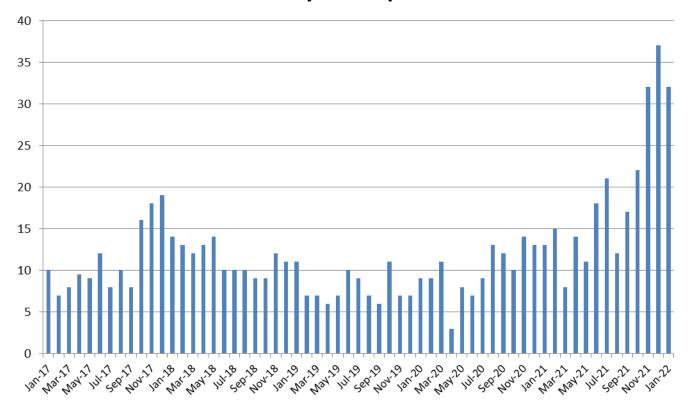
Snapshots February 2016 - present



| BICE Hold | 2016 | 2017 | 2018 | 2019 | 2020 | 2021 | 2022 |
|-----------------------|------|------|------|------|------|------|------|
| February | 4 | 10 | 19 | 24 | 21 | 22 | 20 |
| Felony Commitments | 2016 | 2017 | 2018 | 2019 | 2020 | 2021 | 2022 |
| February | 244 | 99 | 110 | 87 | 84 | 60 | 103 |



Journal Entry Completion (Average Days) January 2016 - present



| January | 2017 | 2018 | 2019 | 2020 | 2021 | 2022 |
|-----------|------|------|------|------|------|------|
| Avg. Days | 10 | 14 | 11 | 9 | 13 | 32 |
| YTD Avg. | 10 | 14 | 11 | 9 | 13 | 32 |

