Criminal Justice Coordinating Council

Population Report & Program Trends

November 2022



Detention Facility

Booking Admits & Housing Discharges from Custody November 2020 - present

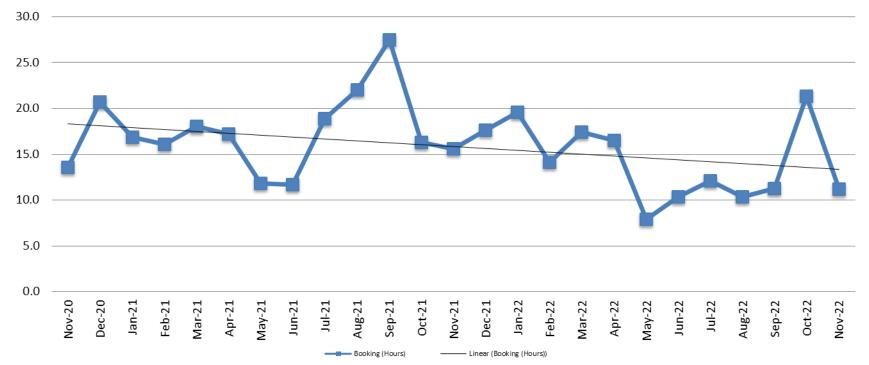


Bookings Year over Year:

2,500	Month of November		Bookings November	Housing Discharges November
1,900 — 1,600 —			2020: 1,530	2020: 1,935
1,300			2021: 1,601	2021: 1,558
700 B	Booking Admits Housing Discharg	es (Custody)	2022: 1,663	2022: 1,648



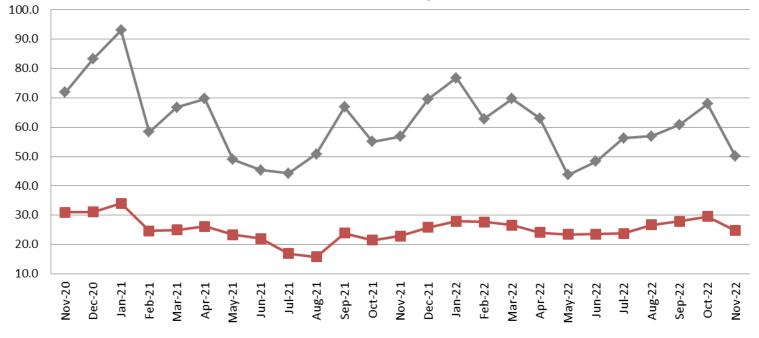
Average Length of Stay: Booking (Hours) November 2020 - present



November	November YTD Average
2020: 13.6	2020: 14.9
2021: 15.6	2021: 17.5
2022: 11.23	2022: 12.6



Average Length of Stay: Housing & Combined (Days) November 2020 - present



- Housing Only (Days)

Month Year	Housing Only	Housing YTD AVG	Combined Days	Combined YTD AVG
Nov. 2020	71.9	60.1	31.0	24.5
Nov. 2021	56.9	59.7	22.9	23.3
Nov. 2022	50.04	55.9	24.82	25.5

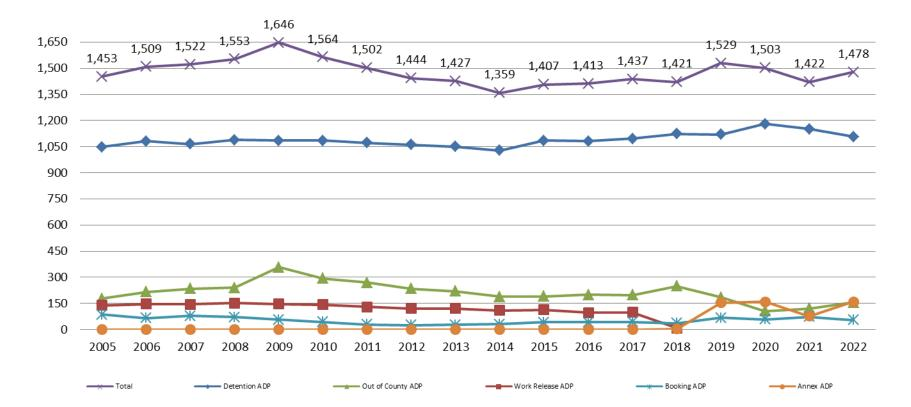
Combined (Days)



Sedgwick County... working for you

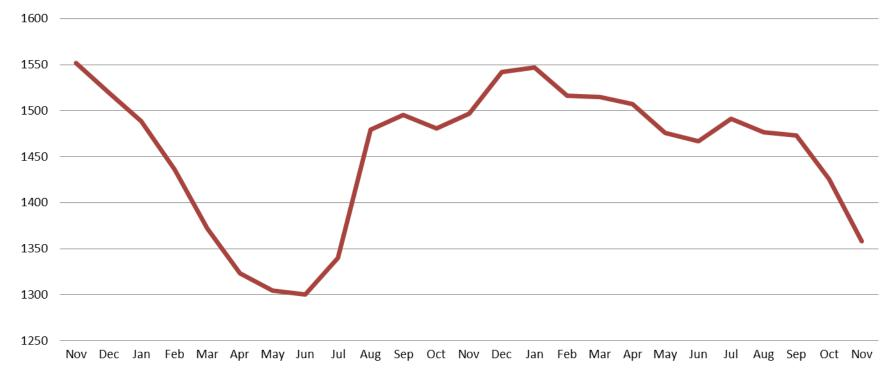
Jail: Annual Average Daily Population (ADP)

TRENDS: Booking, Detention, Work Release, & Out of County Annual ADP: 2005 - present





TOTAL MONTHLY ADP: JAIL (Booking, Detention Facility, Annex, & Out of County) November 2020 - present



November 2020	November 2021	November 2022
1,552	1,497	1,358

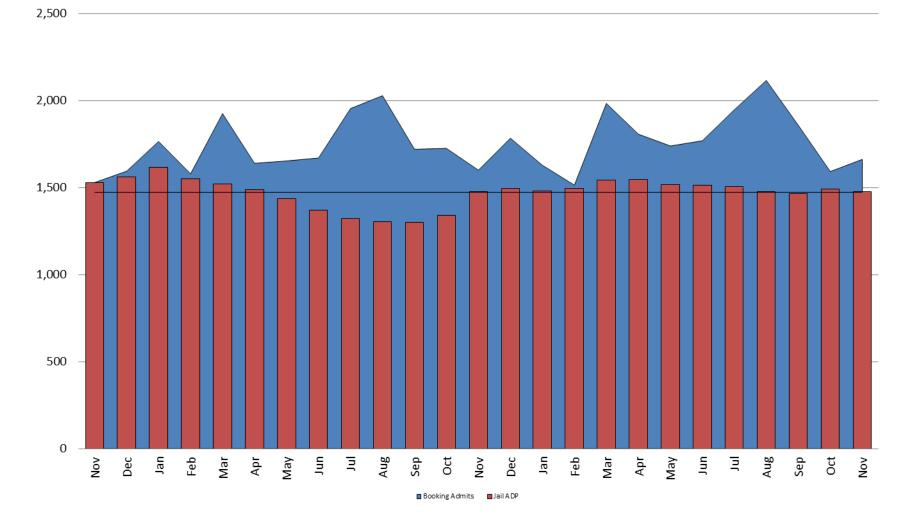


working for you

*Beginning January 2018, Work Release program began transfer to Division of Corrections 6

This slide shows total monthly ADP for individuals in booking, detention, work release, jail annex, and out-of county (combined) (data obtained from detention facility)

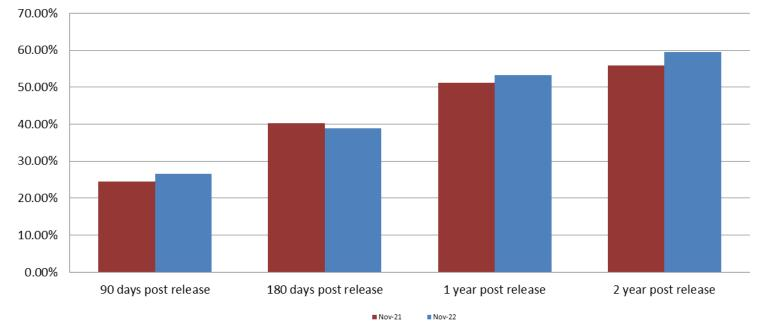
Booking Admits & Total Monthly ADP (Jail): November 2020 - present





7

Percent of Released Inmates Rearrested November

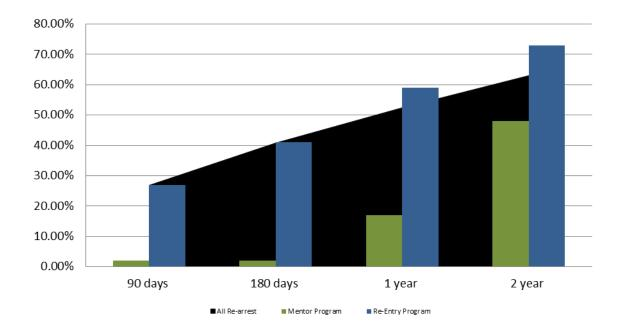


Month Year	90 Days	180 Days	1 Year	2 Years
Nov. 2021	24.51%	40.26%	51.26%	55.94%
Nov. 2022	26.64%	38.80%	53.21%	59.57%



Sedgwick County... working for you

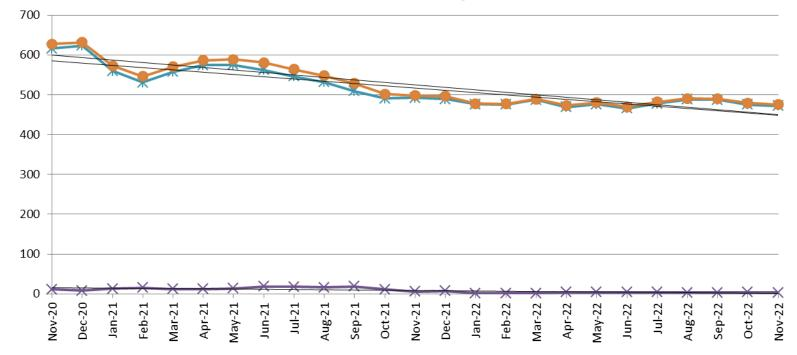
Recividism by Programs November 2022



November 2022	90 Days	180 Days	1 year	2 years
All Re-arrests	25.09%	39.91%	56.02%	68.46%
Mentor Program	2%	2%	17%	48%
Re-Entry Program	27%	41%	59%	73%



Pretrial Services Program (PSP) Monthly ADP: November 2020 - present



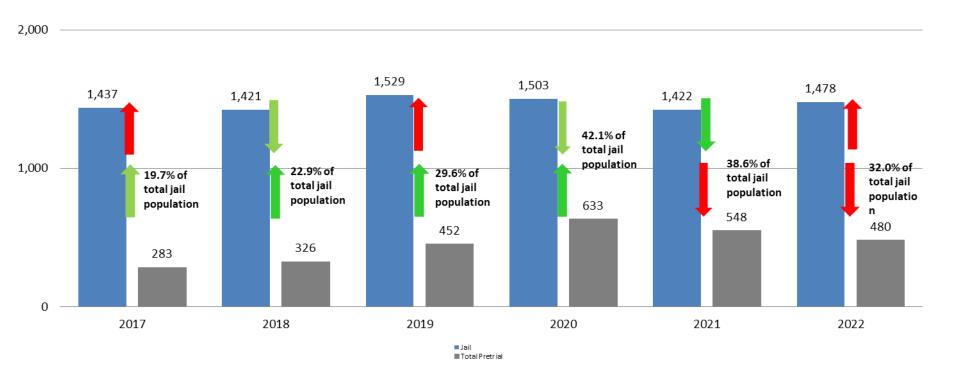
November	2020 ADP	2021 ADP	2022 ADP	2020 YTD Avg.	2021 YTD Avg.	2022 YTD Avg.
Muni. Court	11	6	3	7	14.1	3.6
Dist. Court	616	492	472	625	539	476.4
Total	627	498	475	633	553.2	480.0

Municipal Court



Correlation: Total & PSP

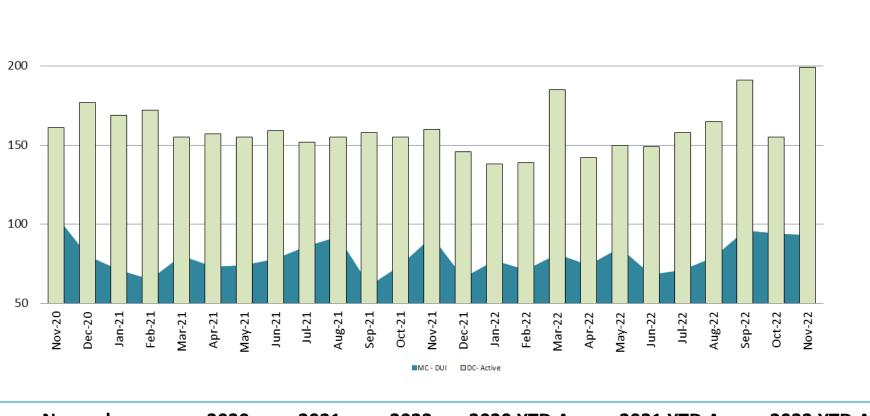
Total Annual ADP: 2017 - present





Arrows represent the overall increase/decrease of the population from year to year Jail includes individuals in booking, detention, work release and out-of county (combined) (data obtained from detention facility & Pretrial Services)

Diversion - Active Caseload November 2020 - present



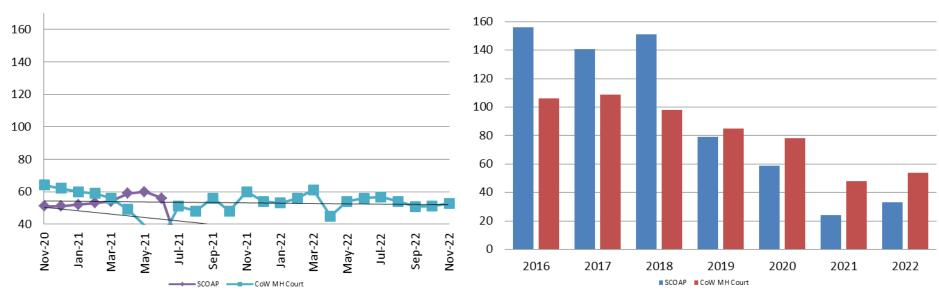
November	2020	2021	2022	2020 YTD Avg.	2021 YTD Avg.	2022 YTD Avg.
Muni. Court- DUI	105	92	93	96	77	83
Dist. Court- Active	161	160	199	176	159	164



250

Mental Health - ADP November 2020 - present

Mental Health ADP Year over Year - November

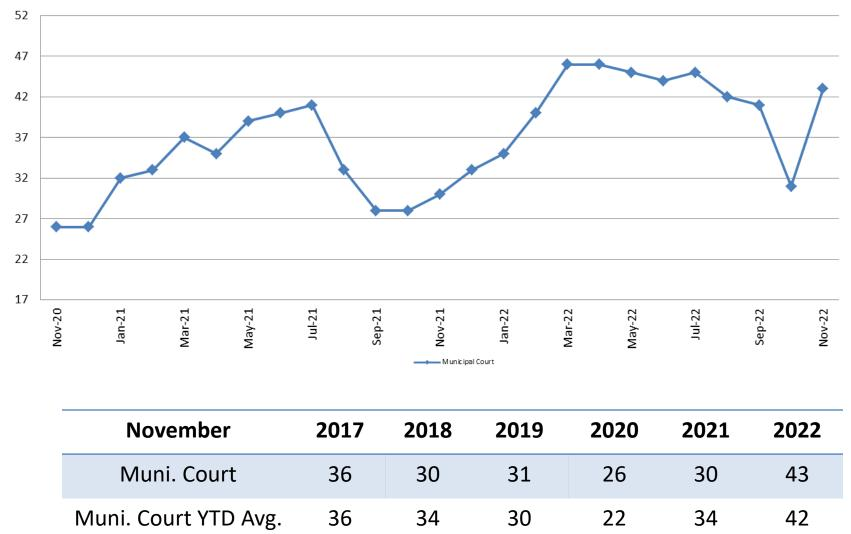


November	2020 ADP	2021 ADP	2022 ADP	2020 YTD Avg.	2021 YTD Avg.	2022 YTD Avg.
SCOAP	51	26	35	63	42	33
MH Court	64	60	52.75	75	51	53



(data obtained from COMCARE)

Day Reporting - Active Caseload November 2020 - present

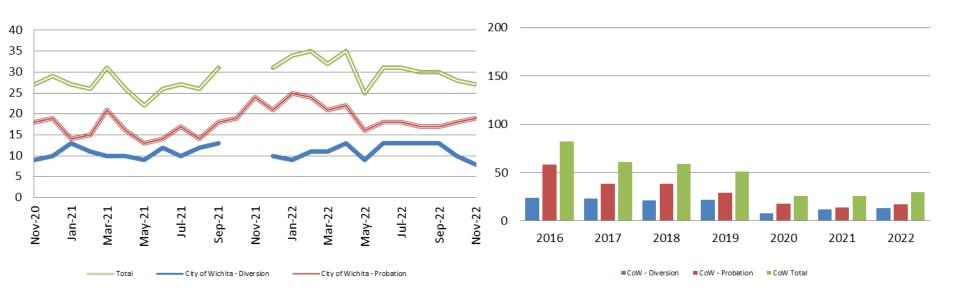




Sedgwick County... working for you

Drug Court - City of Wichita ADP: November 2020 - present

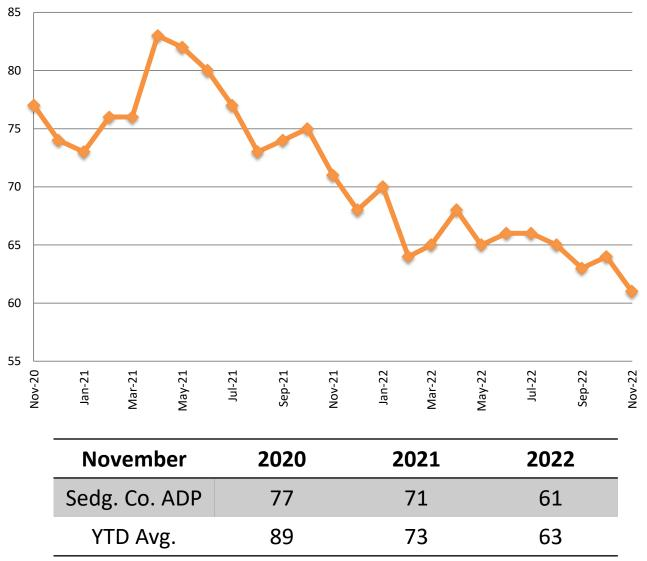
Drug Court- City of Wichita Year over Year - November



November	2020	2021	2022
Diversion	9	N/A	8
Probation	18	24	19
Total	27	N/A	27



Drug Court - Sedgwick County ADP: November 2020- present



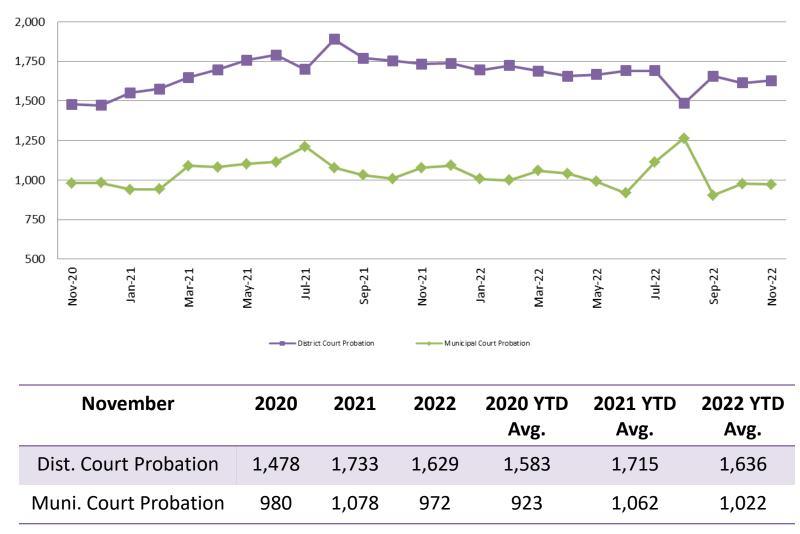


Sedgwick County... working for you

*In 2021, KDOC changed databases and reports were not available 16

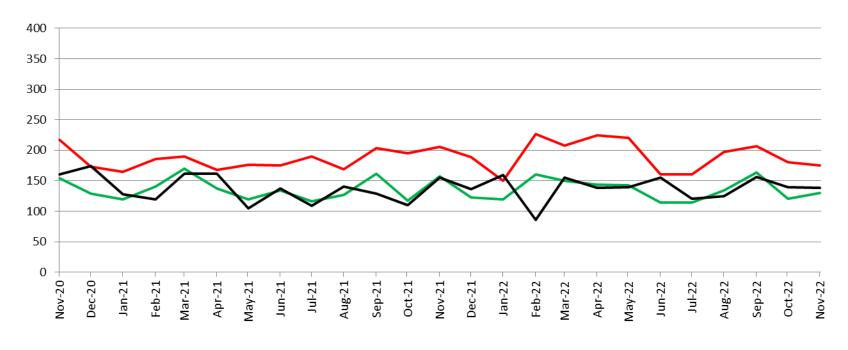
(data obtained from Pretrial Services)

Probation - Active Caseloads November 2020 - present





District Court Probation: Pre-Sentence Investigation November 2020 - present



PSI Carried Over

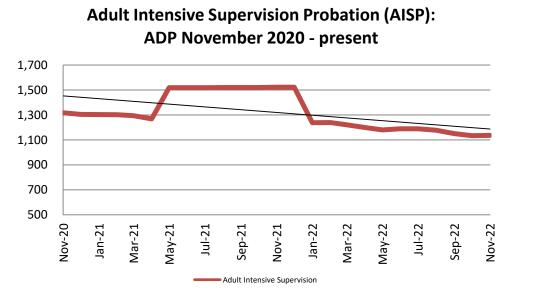
November	2020	2021	2022
Carried Over	217	206	175
Assigned	154	157	130
Completed	160	155	138

PSI Assigned

PSI Completed



Community Corrections



Year	November	November YTD Avg.
2020	1,317	1,439
2021	1,523	1,521
2022	1,137	1,187

Adult Residential: ADP November 2020 - present

Adult Residential

Year	November	November YTD Avg.	55 50 45							1					
2020	34	37	40 35												
2021	51	37	30 25 20								+				
2022	25	24	0 6	07-70N	Jan-21	Mar-21	May-21	Jul-21	Sep-21	Nov-21	Jan-22	Mar-22	May-22	Jul-22	Sep-22



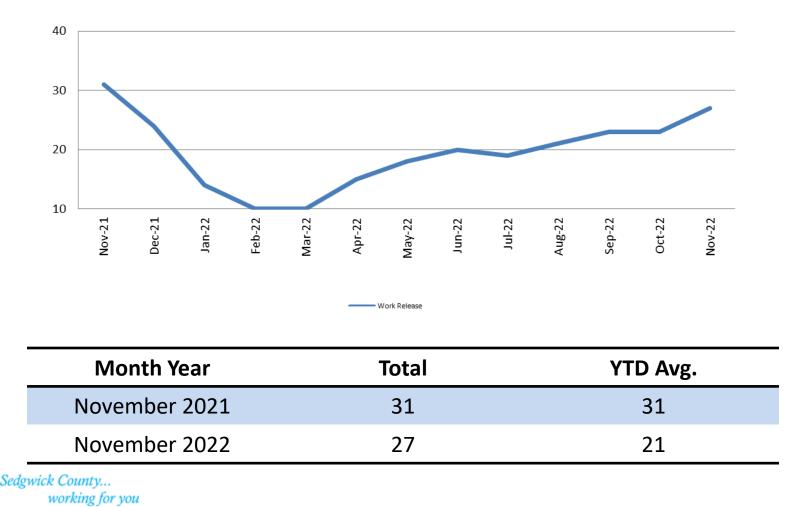
Sedgwick County... working for you

(data obtained from SG CO Division of Corrections)

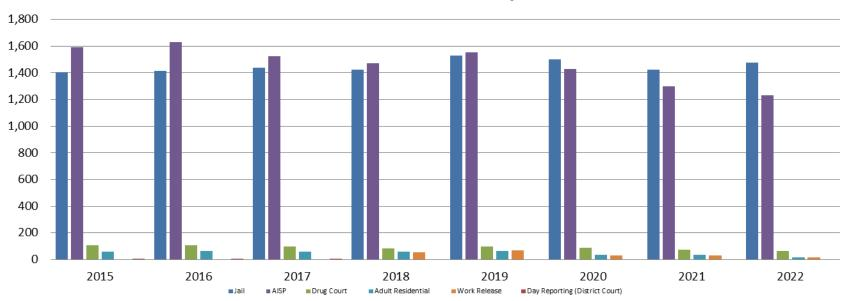
Nov-22

Community Corrections

Work Release: ADP November 2021 - present



Correlation: Total & Sedgwick County Programs (Adult)



Total Annual ADP 2015 - present

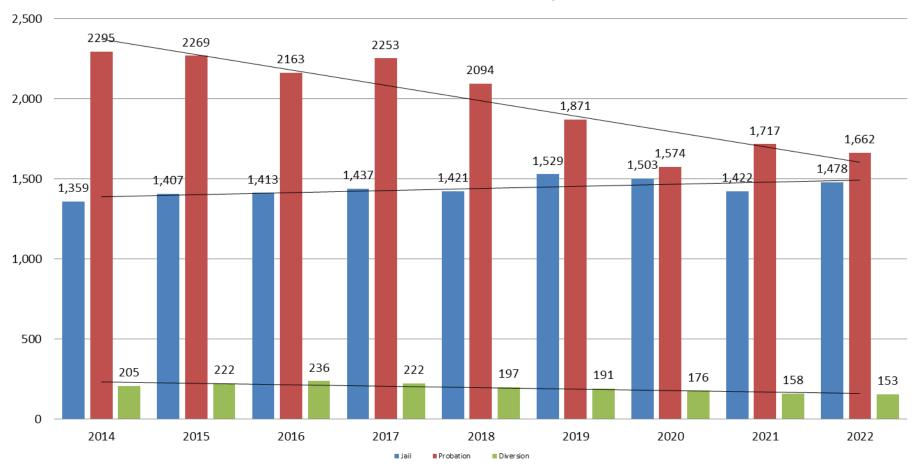
	2020	2021	2022
Jail	1,503	1,422	1,478
AISP	1,428	1,300	1,233
Drug Court	88	75	66
Adult Residential	36	37	19
Work Release	30	30	16
Day Reporting (DC)	0	0	0

Sedgwick County ...

working for you

Jail includes individuals in booking, detention, work release and out-of county (combined) (data obtained from detention facility, SG Dept. of Corrections, Pretrial Services, & CoW)

Correlation: Total & District Court Programs

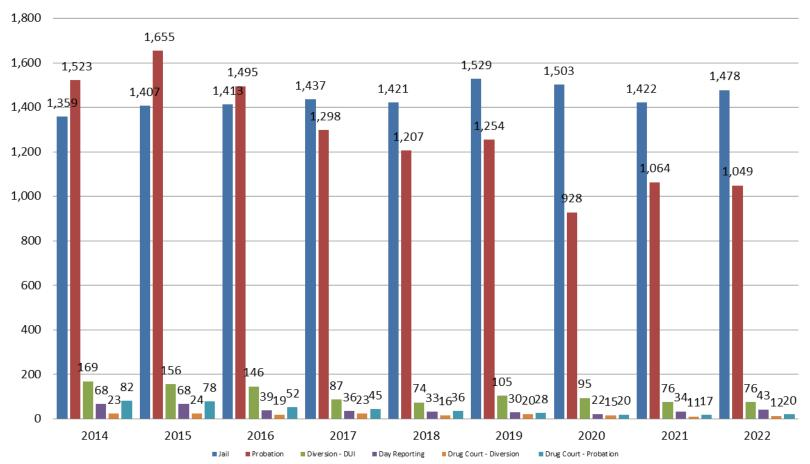


Total Annual ADP: 2014 - present



<u>Correlation: Total & City of Wichita /</u> <u>Municipal Court Programs</u>

Total Annual ADP: 2014 - present

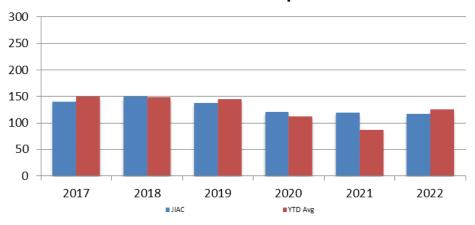




Jail includes individuals in booking, detention, work release and out-of county (combined) (data obtained from detention facility, CoW, & Pretrial Services)

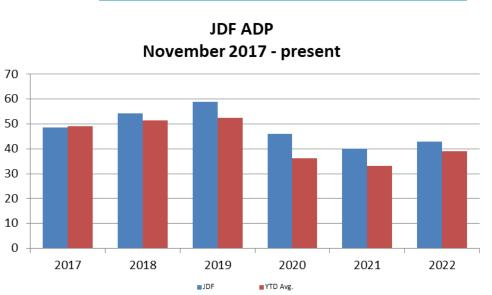
Juvenile

JIAC Intakes November 2017 - present



Year	November	November YTD Avg.
2017	56	51
2018	60	53
2019	45	52
2020	29	33
2021	30	34
2022	34	39

Year	November	November YTD Avg.
2017	169	151
2018	166	156
2019	157	146
2020	145	112
2021	149	103
2022	131	132

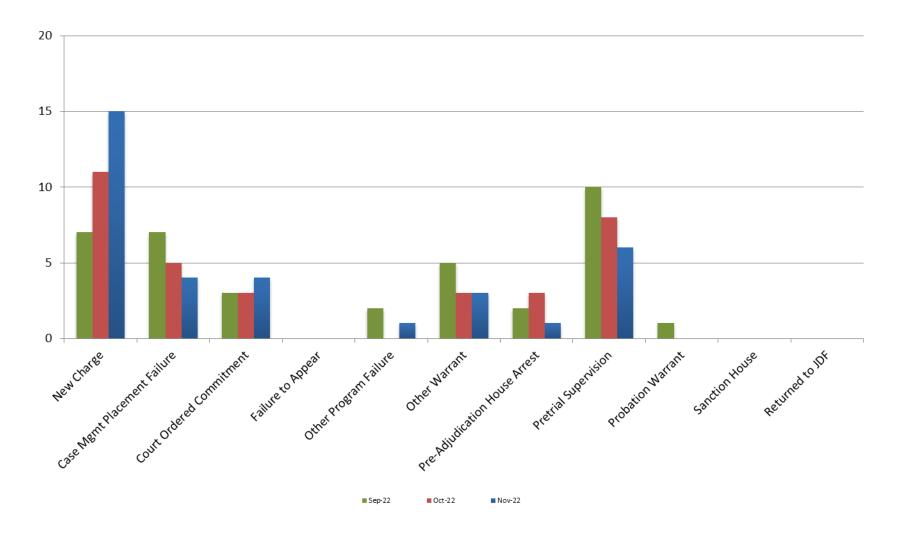


Sedgwick County ...

working for you

(data obtained from SG CO Division of Corrections)

Reason for JDF Admits





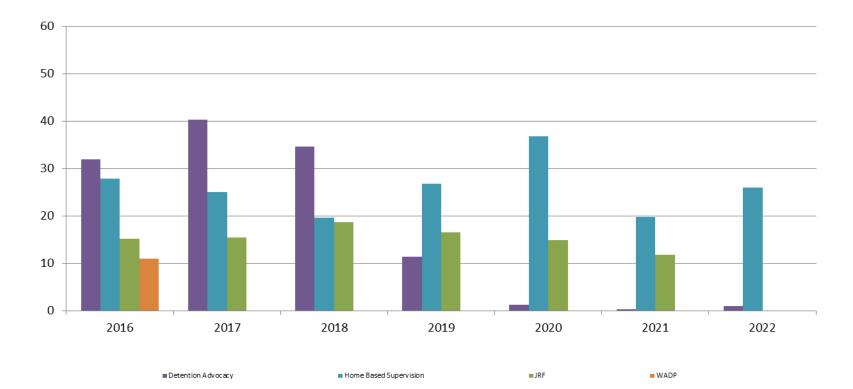
Reason for JDF Admits

Reason	November 2021	November 2022
New Charges	11	15
Case Management Placement Failures	0	4
Court Ordered Commitment	11	4
Failure to Appear	9	0
Other Program Failure	4	1
Other Warrant	2	3
Pre-Adjudication House Arrest	1	1
Pretrial Supervision	1	6
Probation Warrant	5	0
Sanction House	0	0
Returned to JDF	N/A	N/A



Juvenile Detention Alternatives

ADP: November 2016 - present





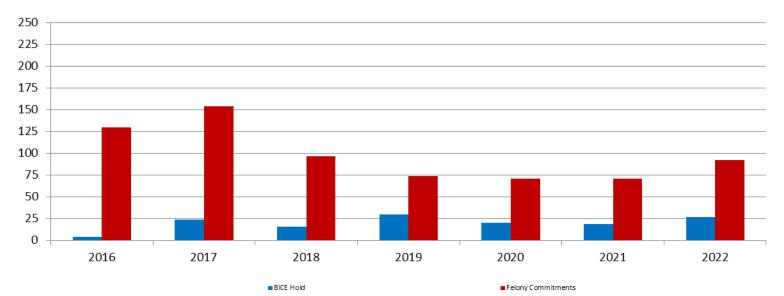
Juvenile Detention Services

November ADP	2019	2020	2021	2022
Juvenile Detention Facility	45	29	30	34
Juvenile Residential Facility	13	9	12	44
Home Based Supervision	29	21	25	32
Detention Advocacy Case Management Services	11	3	2	2
Weekend Alternative Detention Program (total)	N/A	N/A	N/A	N/A
November YTD AVERAGE	2019	2020	2021	2022
Juvenile Detention Facility	2019 52	2020 33	2021 34	2022 39
				-
Juvenile Detention Facility	52	33	34	39
Juvenile Detention Facility Juvenile Residential Facility	52 14	33 16	34 11	39 18



Monthly Jail Snapshot: September

Snapshots November 2016 - present

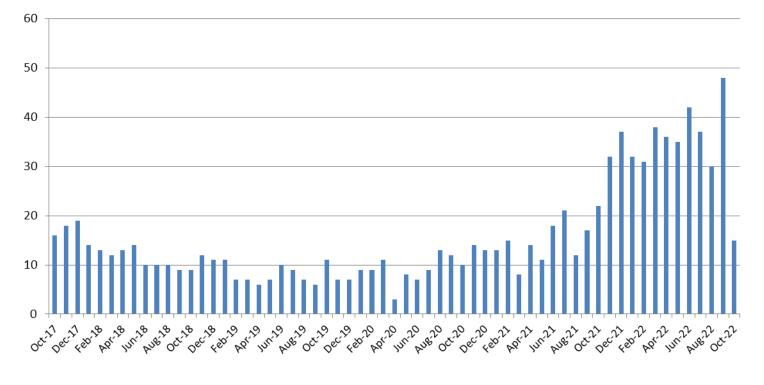


BICE Hold	2016	2017	2018	2019	2020	2021	2022
November	3	22	20	29	21	21	23
Felony Commitments	2016	2017	2018	2019	2020	2021	2022
November	84	121	87	64	78	76	91



Sedgwick County... working for you

Journal Entry Completion (Average Days) October 2017 - present*



October	2017	2018	2019	2020	2021	2022
Avg. Days	16	9	11	10	22	15
YTD Avg.	10	11	8	9	15	35



Sedgwick County... working for you